CITY OF SCOTTSBLUFF Scottsbluff City Council Chambers 2525 Circle Drive CITY COUNCIL AGENDA

Regular Meeting July 25, 2013 10:00 AM

- 1. Roll Call
- 2. Pledge of Allegiance.
- 3. For public information, a copy of the Nebraska Open Meetings Act is available for review.
- 4. Notice of changes in the agenda by the city clerk (Additions may not be made to this agenda less than 24 hours before the beginning of the meeting unless added under Item 5 of this agenda.)
- 5. Citizens with business not scheduled on the agenda (As required by state law, no matter may be considered under this item unless council determines that the matter requires emergency action.)
- 6. Reports from Staff, Boards & Commissions:
 - a) Council to conduct a work session for the 2013-2014 budget year.
- 7. Public Comments: The purpose of this agenda item is to allow for public comment of items for potential discussion at a future Council Meeting. Comments brought to the Council are for information only. The Council will not take any action on the item except for referring it to staff to address or placement on a future Council Agenda. This comment period will be limited to three (3) minutes per person
- 8. Council reports (informational only):
- 9. Scottsbluff Youth Council Representative report (informational only):
- 10. Executive Session: (Council reserves the right to enter into closed session if deemed necessary if the item is on the agenda.)

Following passage of motion to enter into executive session, presiding officer must state purpose of executive session.

- 11. Action Items:
- 12. Adjournment.

City of Scottsbluff, Nebraska

Thursday, July 25, 2013 Regular Meeting

Item Reports1

Council to conduct a work session for the 2013-2014 budget year.

Staff Contact: Staff

City of Scottsbluff **FY2014 Budget Session** Schedule

Review of general information that pertains to all 10:00 a.m. - 10:15 a.m.

depts

10:15 a.m. - 11:00 a.m. Police Department-142

Public Safety Equipment Fund-218

Fire Department-141

. Mutual Fire Organization-225

11:00 a.m. - 11:30 a.m. Administration

General Fund Revenues-111

Special Projects-215 Industrial Sites-219

Economic Development-224

Debt Service-311 TIF Projects-321

Leasing Corporation-412

Electric-651 GIS Services-721

Unemployment Compensation-811

Health Insurance-812 **Development Services-121**

Business Improvement-216

CDBG-411

Library-151

Regional Library-211

Parks-171 11:30 a.m. - 12:15 p.m.

> Recreation-172 Cemetery-213

Cemetery Perpetual Care-214

Keno-223

Zoo Projects-226

12:15 p.m. - 12:30 p.m. Lunch break (just enough time to grab plate)

12:30 p.m. - 1:15 p.m. **Public Works**

Transportation-212

Environmental Services-621

Wastewater-631 Water-641 Stormwater-661

1:15 p.m. - 2:00 p.m. Other Council budget discussion

City of Scottsbluff Budget summary/assumptions made Fiscal year ended 9-30-14

All funds:

CPI was 2.2% and this draft DOES include COLA at that percentage; it also includes merit increases

Health insurance increased 5%

Electricity figured based upon FY12 actual plus 8% FY13 and 4.5% FY14

Htg fuel figured based upon FY12 actual plus 1% FY13 and 3% FY14

Gasoline and other fuel figured based upon FY12 actual plus 1% each year FY13 and FY14

Currently insurance based upon FY13 actual to date. Will adjust accordingly if info revd in time

Unemployment comp amounts reduced to 1.25% on first \$9,000 as compared to 2.5%

There are no projections for general fund or debt service fund at this time. These will be prepared once decisions to be discussed at this meeting and in the future are made.

Instead of capital lease financing items, start putting the property tax money aside to a capital fund and and pay for items as they are purchased. The capital lease requires legal from Lincoln to draw up the paperwork which creates issues in coordinating the process. Also, legal charges \$1,000 for the prep of this paperwork. Unless state legislation is passed to allow for municipalities to obtain loans.

Public safety (10:15 to 11)

Police 55,014 addtl cost of adding an officer for SRO; half to be paid by school; this is

currently in the budget

Fire 57,000 approx cost of adding a firefighter; help with code enforcement

Admin, DS, Library (11 to 11:30)

Library 11,745 PT library tech 9 (1,040 hrs at starting step plus 7.65%)

Parks (11:30 to 12:15)

CIPs:

35,000 Splash arena

Keno 5,000 ADA allocation for an intersection

15,000 Beautification for East Overland

any other allocations?

Pool is paid off in December 2022; started at \$2.3 million; current principal approx

Transportation & Utility (12:30 to 1:15)

			Per month	
	Current	Proposed	increase	
Environmental services	16.65	17.48	0.83	-
Wastewater	21.52	21.52	-	
Water	10.35	10.87	0.52	_
Overall	48.52	49.87	1.35	estimated
		•		monthly increase

Stormwater surcharge at same \$0.50 per billing cycle

Summary of

The General Fund is a conglomerate that provides the core, tax-supported activities of the City. The General Fund includes the departments of Administrative Services, Development Services, Fire, Police, Parks/Recreation, Riverside Zoo, Scottsbluff Public Library, and non-departmental expenditures. These activities are grouped in the General Fund because, while they each do generate some revenue, they cannot support the full extent of their operations on the revenues they raise.

The General Fund of a City is often its budgetary focus and is the City fund able to be used for the most flexible and diverse purposes.

The General Fund is supported significantly by sales tax receipts and electric system lease payments (via transfer); other significant funding categories include state-shared, franchise payments, and user fees/charges.

	Actual	Actual	Adopted Budget	Six Month Actual	Estimated Actual	Approved Budget
	9-30-11	9-30-12	9-30-13	9-30-13	9-30-13	9-30-14
	9-30-11	9-30-12	9-90-13	3-30-13	3-30-13	3-30-14
		()-			0.040.404	
UNENCUMBERED CASH BALANCE OCT. 1	1,307,950	2,400,956	2,808,217		3,342,101	3,478,259
RECEIPTS	8,290,742	8,367,833	8,471,300	4,623,401	8,874,172	8,675,018
REVENUES	9,598,692	10,768,789	11,279,517	4,623,401	12,216,273	12,153,277
ADMINISTRATIVE SERVICES DEPT	454,766	508,956	839,132	209,165	713,282	681,978
DEVELOPMENT SERVICES DEPT	341,763	369,853	475,910	210,600	475,327	491,101
FIRE DEPARTMENT	1,288,258	1,262,665	1,354,022	733,258	1,353,989	1,415,922
POLICE DEPARTMENT	2,853,706)	2,946,442	3,426,338	1,900,567	3,457,310	3,546,436
PARKS AND RECREATION DEPT	1,598,562	1,667,279	2,091,024	743,325	1,959,998	1,997,725
SCOTTSBLUFF PUBLIC LIBRARY	541,732	554,090	628,108	306,677	628,108	647,590
CONTINGENCY 58111	103,062	162,350	250,000	12,269	150,000	250,000
TOTAL EXPENDITURES	7,181,849	7,471,635	9,064,534	4,115,861	8,738,014	9,030,752
	/					
ACCRUAL ADJUSTMENT	15,887	(44,947)	3.53	5	7.55	
TOTAL EXPENDITURES AFTER ACCRUAL	7,197,736	7,426,688	9,064,534	4,115,861	8,738,014	9,030,752
Assigned fund balance-Pathways Project	-	-	100,000		90,000	490,000
UNENCUMBERED FUND BALANCE SEP. 30	2,400,956	3,342,101	2,114,983		3,478,259	2,632,525
TOTAL FUND BALANCE	2,400,956	3,342,101	2,214,983		3,568,259	3,122,525
		9-30-10	9-30-11	9-30-12	9-30-13	9-30-14
	Full Ward	9-30-10	9-30-11	9-30-12	86	86
	Full - Time					
	Part - Time	6	6	6	5	5

General Fund		Fui	nd 111	Rever			
Description		Actual 9-30-11	Actual 9-30-12	Adopted Budget 9-30-13	Six Month Actual 9-30-13	Estimated Actual 9-30-13	Approved Budget 9-30-14
		General (Governm	ent			
PROPERTY TAX—GENERAL	41111	160,365	163,714	175,000	29,936	175,000	175,000
CITY SALES TAX	41112	4,330,569	4,501,263	4,455,000	2,330,931	4,590,175	4,636,075
POLITICAL SUBDIVISION TAX	41114	120,433	-	-	513	513	19
RANCHISE TAX	41115	183,641	240,411	180,000	133,074	194,000	194,000
OTHER OCCUPATION TAX	41116	23,890	24,076	23,000	8,350	23,000	23,000
HOMESTEAD EXEMPTION	41118	31,615	31,583	30,000	7,214	31,500	31,500
PRORATA MOTOR VEHICLE TAX	41119	3,295	3,553	3,500	1,018	3,500	3,500
MUNICIPAL EQUALIZATION PYMT	41120	-	533	€	527	527	47,558
STATE PROPERTY TAX CREDIT	41130	6,180	5,831	*	4,075	4,075	
MOTOR VEHICLE TAX	41141	58,987	61,329	60,000	24,362	60,000	60,000
N LIEU OF TAXES	45115	41,899	47,079	42,000		69,615	69,61
Total General Government	181 51	4,960,874	5,079,372	4,968,500	2,540,000	5,151,905	5,240,248
		Publi	c Safety				
/EHICLE IMPOUNDING FEES	42118	9,401	10,662	10,000	4,482	10,000	10,000
FIRE INSPECTIONS	42119	2,648	1,742	2,500	1,102	2,500	2,50
FINGERPRINTS	42141	1,215	997	1,100	592	1,100	1,100
HANDGUN PERMITS	42142	867	1,125	850	987	1,200	1,200
ALCOHOL TEST	42143	4,255	4,045	3,000	1,696	4,000	4,000
ALARMS	42145	1,000	1,100	1,600	\\ 950	1,600	1,600
WITNESS FEES	42146	349	113	500	93	500	500
MONEY ESCORTS	42148	1,160	1,090	1,200	450	1,000	1,000
POLICE SERVICE-TERRYTOWN	42149	92,200	92,380	92,200	46 100	92,200	92,20
HAZMAT	42153	6,515	7,595	7,000	2,987	7,000	7,00
ATV PERMITS	42154	300	525	350	> 175	350	35
VING	43148	27,538	674	////	2	2:	
HIDTA GRANT	43152	84,069	(3(1,311)) ~ =	52,113	52,113	
SCHOOL SRO MATCH	43153	23,203	24,042	// 20,000	15,752	23,000	23,000
CROSSING GUARD REIMB-SCHOOL	49224	7,016	4,932	8,000	•	7,000	7,00
EMERGENCY MGMT REIMB	42150	67,332	66,105	65,000	35,993	65,000	65,000
Total Public Safety		329,068 Publi	248,438 c Works	213,300	163,472	268,563	216,450
FILING FEES	42116	2,397	1,935	2,400	1,490	2,400	2,400
PERMITS	42117	134,296	131,821	90,000	39,543	124,543	95,000
COMMERCIAL ELEC PERMITS	42117	7,384	7,124	5,000	608	5,608	5,000
Total Public Works	42120	144,077	140,880	97,400	41,641	132,551	102,400
Total Fablic Works		Culture 8					and the second
PHOTOCOPIES	42111	5,844	9,300	8,000	4,765	8,000	8,000
LOST BOOKS & FINES	42112	3,840	5,489	4,000	1,438	4,000	4,000
CAMPGROUND FEES	42113	15,171	31,595	25,000	472	25,000	25,000
RECREATION FEES	42/14	21,477	25,430	20,000	2	20,625	20,600
POOL REVENUES	42115	60,561	64,434	60,500	2,556	60,500	60,50
POOL REVENUES-NON-TAXABLE	42135	10,472	11,937	10,500	2,941	10,500	10,500
POOL PASSES	42151	34,568	39,665	34,600	133	34,600	34,600
PARK SHELTER/EVENT FEE	42155	1,910	6,671	2,000	500	2,000	2,000
OTHER CONCESSION SALES	42719	14,230	17,657	14,000	63	15,000	15,000
SPLASH REIMB-SCHOOL	49224	10,114	21,458	10,000	21,764	21,764	20,000
BALLFIELD MAINT CHARGE	49231	5,500	5,500	2,500	- 10	4,000	4,000
Total Culture & Recreation	110, 200	183,687	239,136	191,100	34,632	205,989	204,200
		Other	Revenue				
RANSFER FROM OTHER FUNDS	45111	167,000	178,200	177,000	88,500	177,000	177,00
RANSFER FROM ELECTRIC	45116	2,179,785	2,397,458	2,797,500	1,700,531	2,865,663	2,708,22
ALE OF TAXABLE ASSETS	46121	-	400	¥	-	100	
SALE OF ASSETS	46131	246,415	45,252	5,000	15	100	5,00
NTEREST EARNINGS	47111	10,266	12,442	11,000	7,348	11,000	11,00
MISCELLANEOUS	49111	68,913	25,769	10,000	23,759	25,000	10,00
REFUND MISCELLANEOUS	49121	709	486	500	10,201	10,201	500
REIMB/CITY OF ALLIANCE - PLANNER	49221	~	¥:	*	12,644	25,200	
DAMAGE REIMBURSE	49227	(52)	363	ж.	658	1,000	
Total Other Revenue		2,673,036	2,660,007	3,001,000	1,843,656	3,115,164	2,911,720
Conoral Fund Bournes 444		9 200 742	8,367,833	8,471,300	4,623,401	8,874,172	8,675,018
General Fund Revenues 111		8,290,742	0,007,000	טטטן זדןט	7,020,701	9,07-9,172	-10.01010

1223

Mission Statement

To provide the foundation and support for other city departments, assisting them in delivering high quality services to Scottsbluff citizens. The Department assures the mayor and council's policy initiatives are implemented, provides day to day administrative oversight, projects, reports, and informs the community at large, city departments and the mayor and council.

The Administrative Services Department, comprised of the divisions of City Manager, City Council, City Clerk, Risk Management, Management Information Systems, Finance, Human Resources, and City Attorney, provides services internally and externally to the organization. Administrative Services provides general policy implementation, administrative oversight, management indicators, and informational reports and program initiatives to the City Council, City departments, and members of the public.

The Administrative Services Department provides specific services including: accounting; accounts payable and receivable; utility billing; investing idle funds; computer purchasing, training and maintenance; insurance purchasing and monitoring; maintaining official City records; providing legal assistance to the City Council and City departments; human resources administration, recruiting, and payroll processing; and budget development and administration.

	Actual	ctual Actual	Adopted Budget	Six Month Actual	Estimated Actual	Approved Budget
	9-30-11	9-30-12	9-30-13	9-30-13	9-30-13	9-30-14
Personal Services	152,172	161,452	187,074	83,293	186,640	191,353
Operations & Maintenance	291,679	299,052	397,508	123,872	397,092	361,625
Capital Outlay	5,365	43,902	250,000	4	125,000	125,000
Transfers	5,550	4,550	4,550	2,000	4,550	4,000
Total Administrative Services	454,766	508,956	839,132	209,165	713,282	681,978

	9-30-10	9-30-11	9-30-12	9-30-13	9-30-14
Full - Tir	ne 10	11	10	11	11
Part - Tir	ne -	(4)	(1 €)		

Description		Actual 9-30-11	Actual 9-30-12	Adopted Budget 9-30-13	Six Month Actual 9-30-13	Estimated Actual 9-30-13	Approved Budget 9-30-14
REGULAR SALARIES	51111	98,905	108,401	115,602	50,858	115,150	115,488
OVERTIME SALARIES	51121	2	2		2	21	2,096
PART-TIME SALARIES	51131	19,600	19,600	19,600	9,800	19,600	24,312
RETIREMENT	51221	2,584	2,939	4,109	1,768	4,120	4,159
HEALTH INSURANCE	51231	20,846	18,253	33,443	15,106	33,470	31,789
LIFE INSURANCE	51241	176	180	279	85	265	253
SOCIAL SECURITY	51251	8,613	9,307	10,343	4,481	10,335	10,855
WORKERS COMPENSATION	51261	1,448	783	1,448	1,195	1,450	1,276
UNEMPLOYMENT COMPENSATION		.,,	1,989	2,250	.,,	2,250	1,125
TOTAL PERSONAL SERVICES	0.27	152,172	161,452	187,074	83,293	186,640	191,353
DEPARTMENTAL SUPPLIES	52111	32,966	36,945	67,689	6,173	67,773	61,085
JANITORIAL SUPPLIES	52121	1,430	1,691	2,000	492	2,000	2,000
PROMOTION	52131	1,400	1,001	500	402	2,000	500
SAFETY SUPPLIES	52155		<u> </u>	-	_		-
PUBLICATIONS	52155	258	610	1,850	-/	1,850	1,850
SUBSCRIPTIONS	52211	826	826	1,000	567	1,000	1,000
MEMBERSHIPS	52311	8∠6 44,174	8∠6 52,918	52,457	20,670	55,311	55,311
POSTAGE					1,698	41	
	52411	3,296	4,284	4,100	1,099	4,110	4,600
GASOLINE	52511	167	45	180	1//	2) 150	150
OTHER FUEL	52521	0.004	674		, \\ ;	0.000	0.500
MISCELLANEOUS	52999	2,394	2,143	3,500		3,000	3,500
CONTRACTUAL SERVICES	53111	109,535	111,167	151,071	44,872	145,045	118,755
CONSULTING SERVICES	53121	279	385	2,750	59	2,750	2,750
LEGAL PUBLICATIONS	53161	5,942	6,315	8,650	2,634	8,500	8,500
ADMIN COSTS & FEES	53195	634	\\\\\\\\\\\\\\\\\\\\\\\\\\\\\\\\\\\\\\	1,500	642	1,500	1,500
LEGAL FEES	53211	9,137	5,934	10,200	3,256	10,000	10,000
AUDIT	53311	3,205	2,880	3,500	2,400	3,500	3,750
JANITORIAL SERVICES	53411			•	-	-	
BUILDING MAINTENANCE	53421	1,296	4,580	4,000	4,443	9,000	4,500
ELECTRICAL MAINTENANCE	53431	a (5/1)	> =	500	161	7=	500
EQUIPMENT MAINTENANCE	53441	9(789)	10,899	10,200	6,493	10,500	12,420
VEHICLE MAINTENANCE	53451	755	28	1,000	20	1,000	750
GROUNDS MAINTENANCE	53471	- //	1,175	•	(*	3363	
ELECTRICITY	53511	6,490	6,360	7,570	2,087	7,180	7,180
HEATING FUEL	53521	2,070	1,750	2,070	999	1,820	1,820
TELEPHONE	53561	6,555	8,035	7,700	3,126	7,800	7,800
RENT-MACHINES	53631	1,837	1,837	3,000	919	3,000	2,000
SCHOOL & CONFERENCES	53711	4,868	9,683	13,000	2,745	13,000	12,000
BUSINESS TRAVEL	53721	715	2,488	2,583	787	2,000	2,083
TUITION SUPPORT		600	(450)	5,000	: - =	5,000	5,000
BONDING	53811	4,711	1,922	1,945	1,075	2,145	2,145
FIRE INSURANCE	53821	3,498	2,430	2,500	3,336	3,336	3,336
LIABILITY INSURANCE	53831	24,487	11,345	12,125	10,205	11,155	11,155
VEHICLE INSURANCE	53841	1,001	569	600	917	917	917
RECRUITMENT	53913	8,648	9,343	12,768	3,257	12,750	12,768
BAD DEBT EXPENSE	59611	116	241	007.700	100.075	-	001.00=
TOTAL MATERIALS & SERVICES		291,679	299,052	397,508	123,872	397,092	361,625
EQUIPMENT	54411	5,365	43,902	250,000	100	125,000	125,000
TOTAL CAPITAL OUTLAY		5,365	43,902	250,000	*	125,000	125,000
TRANSFER OUT 125 PLAN	55413	550	550	550	∞:	550	98
TRANSFER TO GIS FUND	55418	5,000	4,000	4,000	2,000	4,000	4,000
		5.550	4.550	4.550	0.000		4.000
TOTAL TRANSFERS		5,550	4,550	4,550	2,000	4,550	4,000

Description		Actual 9-30-11	Actual 9-30-12	Adopted Budget 9-30-13	Six Month Actual 9-30-13	Estimated Actual 9-30-13	Approved Budget 9-30-14
REGULAR SALARIES	51111	62,653	74,178	68,956	33,220	68,500	67,135
OVERTIME SALARIES	51121	02,000	74,170	00,000	00,220	00,000	2,096
PART-TIME SALARIES	51131			IRI In:			4,712
RETIREMENT	51221	1,700	2,114	2,635	1,198	2,635	2,622
HEALTH INSURANCE			12,436	•	12,273	25,900	23,841
	51231	15,223	12,430	25,871	70	25,900	189
LIFE INSURANCE	51241	143		215		5,275	5,657
SOCIAL SECURITY	51251	4,469	5,331	5,275	2,458	-	
WORKERS COMPENSATION	51261	1,448	783	1,448	1,195	1,450	1,276
TOTAL PERSONAL SERVICES	51271	85,636	1,989 96,978	2,250 106,650	50,414	2,250 106,225	1,125 108,653
TOTAL PERSONAL SERVICES		00,000	90,970	100,000	50,414	100,225	100,000
DEPARTMENTAL SUPPLIES	52111	5,890	10,545	12,968	3,187	11,800	13,998
JANITORIAL SUPPLIES	52121	1,430	1,691	2,000	492	2,000	2,000
PROMOTION	52131	3	•		9	/22	12
SAFETY SUPPLIES	52155	-		- 4	-	2	-
PUBLICATIONS	52211	139	298	500	A =	500	500
SUBSCRIPTIONS	52225	120	-	-	(\f	12	-
MEMBERSHIPS	52311	805	390	700^	220	700	700
POSTAGE	52411	3,276	4,284	4,000	1,694	4,000	4,500
GASOLINE	52511	167	45	180	11 3	\\ 150	150
OTHER FUEL	52521	(#):	674	.(-	////		
MISCELLANEOUS	52999	243.	-	_ ((.	-	94	
CONTRACTUAL SERVICES	53111	878	781	500	230	500	500
CONSULTING SERVICES	53121	0.0	(7)	1000	>		-
LEGAL PUBLICATIONS	53161	187	176	200	-	200	200
ADMIN COSTS & FEES	53195	101	1,6			200	
LEGAL FEES	53211	1			51	15	
		2 205		3,500	2,400	3,500	3,750
AUDIT	53311	3,20,5	2,880	3,500	2,400	3,500	3,730
JANITORIAL SERVICES	53411	1000	4.500	4.000	442	E 000	4.500
BUILDING MAINTENANCE	53421	1,296	4,580	4,000	443	5,000	4,500
ELECTRICAL MAINTENANCE	53431		>	500	-	4.500	500
EQUIPMENT MAINTENANCE	53441	954	1,250	1,500	445	1,500	1,000
VEHICLE MAINTENANCE	53451	755	28	1,000	20	1,000	750
GROUNDS MAINTENANCE	53471	1	1,175	(*	*	9	
ELECTRICITY	5351	6,490	6,360	7,570	2,087	7,180	7,180
HEATING FUEL	53521	2,070	1,750	2,070	999	1,820	1,820
TELEPHONE	53561	2,486	3,154	3,000	1,233	3,000	3,000
RENT-MACHINES	53631	1,837	1,837	3,000	919	3,000	2,000
SCHOOL & CONFERENCES	53711	1,995	3,253	5,000	=	5,000	4,500
BUSINESS TRAVEL	53721	-	340	(#)	ş	*	
TUITION SUPPORT	53741	12		1961	*		
BONDING	53811	875	875	875	*	875	875
FIRE INSURANCE	53821	3,498	2,430	2,500	3,336	3,336	3,336
LIABILITY INSURANCE	53831	24,487	11,345	12,125	10,205	11,155	11,155
VEHICLE INSURANCE	53841	1,001	569	600	917	917	917
RECRUITMENT	53913		(*)	1987	*	#	
BAD DEBT EXPENSE	59611	116	241	79E)			
TOTAL MATERIALS & SERVICES		63,837	60,611	68,288	28,827	67,133	67,831
EQUIPMENT	54411		26,597	250,000	_	125,000	125,000
TOTAL CAPITAL OUTLAY	V-7111		26,597	250,000	= = = = = = = = = = = = = = = = = = =	125,000	125,000
TD4110FED 617-10-51	==			550		550	
TRANSFER OUT 125 PLAN	55413	550	550	550	0.000	550	4.000
TRANSFER TO GIS FUND TOTAL TRANSFERS	55418	5,000 5,550	4,000 4,550	4,000 4,550	2,000	4,000 4,550	4,000 4,000
		0,000	.,500	.,555	_,000	.,500	
inance Division		155,023	188,736	429,488	81,241	302,908	305,484

111

01	
H	H3

Description		Actual 9-30-11	Actual 9-30-12	Adopted Budget 9-30-13	Six Month Actual 9-30-13	Estimated Actual 9-30-13	Approved Budget 9-30-14
	51444	44.400	0.405	0.000	4.020	10,000	10,699
REGULAR SALARIES	51111	11,109	9,105	9,988	4,929	10,000	10,098
OVERTIME SALARIES	51121	:=):	(*):	3 8 2	3#8	:#3	
PART-TIME SALARIES	51131	3#37	(*)	(#0:	-	000	0.40
RETIREMENT	51221	478	409	599	290	600	642
HEALTH INSURANCE	51231	1,927	1,938	1,893	944	1,890	1,987
LIFE INSURANCE	51241	12	11	16	5	10	16
SOCIAL SECURITY	51251	783	620	764	337	760	818
WORKERS COMPENSATION	51261	3#Y			137	(#)	
TOTAL PERSONAL SERVICES		14,309	12,083	13,260	6,505	13,260	14,162
DEPARTMENTAL SUPPLIES	52111	2,923	735	2,407	1,071	2,400	2,407
JANITORIAL SUPPLIES	52121	-	20	3	-	(2)	
PROMOTION	52131	50	3	3 0	-	-	
SAFETY SUPPLIES	52155	1 5 4	120	-		39	
PUBLICATIONS	52211	(2);	3 - 23	1,000	<u> </u>	1,000	1,000
SUBSCRIPTIONS	52225	826	826	1,000	\\ 567	1,000	1,000
MEMBERSHIPS	52311	210	180	<300<	\\ 30	300	300
POSTAGE	52411	20	120	100	7/ -	100	100
GASOLINE	52511	123	(20)))-	192	5
MISCELLANEOUS	52999	2,394	2,143	3,000	\vee \vee _	3,000	3,000
CONTRACTUAL SERVICES	53111	5,494	2,345	3,750	2,191	3,750	3,750
CONSULTING SERVICES	53121	279	385	250	59	250	250
LEGAL PUBLICATIONS	53161	190	167	300	95	300	300
ADMIN COSTS & FEES	53195	100	107	// 000	-	-	
LEGAL FEES	53211				120	540	
AUDIT	53311				-		
	53411					120	
JANITORIAL SERVICES			7.50	- 50		-	
BUILDING MAINTENANCE	53421		:::::::::::::::::::::::::::::::::::::::		320		
ELECTRICAL MAINTENANCE	53431	0//>	·*/	3 9 /5	5 = 3		
EQUIPMENT MAINTENANCE	53441		-	(+);	(* £)	£5).	2
VEHICLE MAINTENANCE	53451		340	-	(*)	*	2
ELECTRICITY	53511		-	340	€ = 9	(#6	
HEATING FUEL	5352			147		-	000
TELEPHONE	53,56/1	737	966	800	368	800	800
RENT-MACHINES	53631	120	77.0	170	-	-	
SCHOOL & CONFERENCES	ž53711	219	129	2,500	540	2,500	2,500
BUSINESS TRAVEL	53721	-	(*)	<i>≔</i> 7	3 2 57	3.5	
TUITION SUPPORT	53741	600	(450)	5,000	-	5,000	5,000
BONDS	53811		86	70	-	70	70
FIRE INSURANCE	53821	*	-	-	-	-	
LIABILITY INSURANCE	53831	=	-	-	-	-	
VEHICLE INSURANCE	53841	201	-	-	-	-	١.
RECRUITMENT	53913	8,648	9,343	12,768	3,257	12,750	12,768
BAD DEBT EXPENSE	59611	-				(5)	
TOTAL MATERIALS & SERVICE	S	22,540	16,855	33,245	8,178	33,220	33,245
EQUIPMENT	54411		14 7	25	322	(4)	
TOTAL CAPITAL OUTLAY		-	φ.	3.0	· · ·	(a)	÷
TRANSFER OUT 125 PLAN	55413		報()	•	•		
TOTAL TRANSFERS		980	3 7 5	177.\	(s)	- 5	
Personnel Division		36,849	28,938	46,505	14,683	46,480	47,407

Description		Actual 9-30-11	Actual 9-30-12	Adopted Budget 9-30-13	Six Month Actual 9-30-13	Estimated Actual 9-30-13	Approved Budget 9-30-14
REGULAR SALARIES	51111	=:		5		5 .	-
OVERTIME SALARIES	51121	*	*	*	#	π:	# 3
PART-TIME SALARIES	51131	19,600	19,600	19,600	9,800	19,600	19,600
RETIREMENT	51221	20	*	4		*	
HEALTH INSURANCE	51231	2	20	-	2	<u>=</u>	4
LIFE INSURANCE	51241	-		-	2	2	2
SOCIAL SECURITY	51251	1,499	1,499	1,500	750	1,500	1,500
WORKERS COMPENSATION	51261	-	-	-	-	-	-
TOTAL PERSONAL SERVICES		21,099	21,099	21,100	10,550	21,100	21,100
DEPARTMENTAL SUPPLIES	52111	174	190	100	356	400	400
JANITORIAL SUPPLIES	52121	<u> </u>	<u> </u>	=	#		#
PROMOTIONAL SUPPLIES	52131	-	ē.	2	2	2	4:
SAFETY SUPPLIES	52155	m: -	-	_	_	2	_
PUBLICATIONS	52211	-	-	_	A -	-	2
SUBSCRIPTIONS	52225		T.			_	-
MEMBERSHIPS	52311	1,669	1,849	(1,906)	360	1,900	1,900
POSTAGE	52411	1,009	1,049	1,500	1/300	1,000	1,000
	=	-	-			191	-
GASOLINE	52511	5	-		\Diamond \Diamond \Box	-	-
MISCELLANEOUS	52999			(,()	> ====		
CONTRACTUAL SERVICES	53111	=			=	5	3
CONSULTING SERVICES	53121	£	((==	// ~ *		5	
LEGAL PUBLICATIONS	53161	~	- ((*	// *	-	=	#:
ADMIN COSTS & FEES	53195	_		// *	-	~	*
LEGAL FEES	53211			-	-	×	*
AUDIT	53311	(Cité)	=	2	2	9	-
JANITORIAL SERVICES	53411			9	=	2	2
BUILDING MAINTENANCE	53421	(-1	#		=	<u>=</u>	F.
ELECTRICAL MAINTENANCE	53431	(// \`	Ti.	5	=	5	€
EQUIPMENT MAINTENANCE	53441	V (()) Y=		*	-		5
VEHICLE MAINTENANCE	53451		₩.	*	×	*	5
ELECTRICITY	53511	-	皇	#	¥	*	
HEATING FUEL	53521	·	-	=	2	~	2
TELEPHONE	53561	=	Ę	=	2	<u>=</u>	2
RENT-MACHINES	53631		*	-	-	8	2
SCHOOL & CONFERENCES	53711	2,402	2,569	2,000	1,464	2,500	2,000
BUSINESS TRAVEL	53721		2,005	1,583	77	1,000	1,083
TUITION SUPPORT	53741	×	12	4		*	H.
BONDS	53811	250	2	4	200	200	200
FIRE INSURANCE	53821	====	2)	2	2	2	2
LIABILITY INSURANCE	53831	-	-	2	2	2	<u> </u>
VEHICLE INSURANCE	53841	· ·		_		2	<u> </u>
RECRUITMENT	53913	a	-	-			2
BAD DEBT EXPENSE	59611	n #	ਜ ਵ	a -	-	· · · · · · · · · · · · · · · · · · ·	= =
TOTAL MATERIALS & SERVICE		4,495	6,613	5,583	2,457	6,000	5,583
EQUIPMENT	54411		발	4			*
TOTAL CAPITAL OUTLAY	J1711	2	w.	¥		9	
TRANSFER OUT 125 PLAN	55413	-		ē	=	<u>u</u>	#
TOTAL TRANSFERS	55.10		7.		-		2
City Council		25,594	27,712	26,683	13,007	27,100	26,683

Description		Actual 9-30-11	Actual 9-30-12	Adopted Budget 9-30-13	Six Month Actual 9-30-13	Estimated Actual 9-30-13	Approved Budget 9-30-14
REGULAR SALARIES	51111	16,100	15,875	26,854	7,938	26,850	27,390
OVERTIME SALARIES	51121	2	-	¥	18	2	12
PART-TIME SALARIES	51131		170	2	(6)	₩.	9
RETIREMENT	51221	л.	100	287	-	300	279
HEALTH INSURANCE	51231	1,849	1,941	3,786	945	3,780	3,974
LIFE INSURANCE	51241	10	11	32	5	30	32
SOCIAL SECURITY	51251	1,212	1,197	2,054	598	2,050	2,095
WORKERS COMPENSATION	51261	-				-	
TOTAL PERSONAL SERVICES		19,171	19,024	33,013	9,486	33,010	33,770
DEPARTMENTAL SUPPLIES	52111	242	1,624	500	606	1,000	500
JANITORIAL SUPPLIES	52121	2	2	2	740	*	-
PROMOTION	52131	9	2	500	54	2	500
SAFETY SUPPLIES	52155	9		2	022	2	2
PUBLICATIONS	52211				72E	2	
SUBSCRIPTIONS	52225	5	5	2	(=	2
MEMBERSHIPS	52311	41,210	50,269	49,257	20,025	52,111	52,111
		41,210	50,209	49,201	20,023	10	02,111
POSTAGE	52411	-	==	//	/ // "	10	-
GASOLINE	52511	-	-	700		=	500
MISCELLANEOUS	52999	*		500	>	400 705	500
CONTRACTUAL SERVICES	53111	102,602	106,614	139,805	> 38,987	133,795	107,305
CONSULTING SERVICES	53121	*	// -	2,500	(e	2,500	2,500
LEGAL PUBLICATIONS	53161	2	((==))) ***	(145)	-	-
ADMIN COSTS & FEES	53195	~	//-		22	-	-
LEGAL FEES	53211	9,137	5,934	10,000	3,256	10,000	10,000
AUDIT	53311		-	2	1/25	2	2
JANITORIAL SERVICES	53411		· ·	-	V-2	2	-
BUILDING MAINTENANCE	53421		-	<u> </u>	4,000	4,000	12
ELECTRICAL MAINTENANCE	53431		-		, .	景	3
EQUIPMENT MAINTENANCE	53441		-		7.5	=	5
VEHICLE MAINTENANCE	53451		*	#	: :: :	73	7
ELECTRICITY	53511		Ξ.	#	3 = 1	5	
HEATING FUEL	53521		*:		S #6	=	
TELEPHONE	53561	380	454	500	182	500	500
RENT-MACHINES	53631		-		-		_
SCHOOL & CONFERENCES	53711	252	1,035	1,000	518	1,000	1,000
BUSINESS TRAVEL	53721	715	483	1,000	710	1,000	1,000
TUITION SUPPORT	53741	110	-100	1,000	110	1,000	,,,,,,,,,
	53811		5	5	323	-	
BONDS		2,625	-		15	21	a
FIRE INSURANCE	53821	5	5	ž. =	福島 9年	74	20
LIABILITY INSURANCE	53831	5	5	5		-	
VEHICLE INSURANCE	53841	5	₹/	5.	150.	•	
RECRUITMENT	53913		-	₹2	1/2	17	
BAD DEBT EXPENSE	59611	155 100	400.440	205 700	00.000	005.046	475.046
TOTAL MATERIALS & SERVICE	S	157,163	166,413	205,562	68,288	205,916	175,916
EQUIPMENT	54411	8_			(/ e)		:5
TOTAL CAPITAL OUTLAY		•		-	() = (□ n }	
TRANSFER OUT 125 PLAN	55413	<u> </u>	= =	<u> </u>			
TOTAL TRANSFERS					3.40		
City Manager		176,334	185,437	238,575	77,774	238,926	209,686

Description		Actual 9-30-11	Actual 9-30-12	Adopted Budget 9-30-13	Six Month Actual 9-30-13	Estimated Actual 9-30-13	Approved Budget 9-30-14
REGULAR SALARIES	51111	9,043	9,243	9,804	4,771	9,800	10,264
OVERTIME SALARIES	51121	- :		200	=7)	(2 0)	
PART-TIME SALARIES	51131	; = 0	-	-	-	-	170
RETIREMENT	51221	406	416	588	280	585	616
HEALTH INSURANCE	51231	1,847	1,938	1,893	944	1,900	1,987
LIFE INSURANCE	51241	11	11	16	5	10	16
SOCIAL SECURITY	51251	650	660	750	338	750	785
WORKERS COMPENSATION	51261	1-1	3	9		4	4
TOTAL PERSONAL SERVICES		11,957	12,268	13,051	6,338	13,045	13,668
DEPARTMENTAL SUPPLIES	52111	535	708	12,491	20	12,900	4,507
JANITORIAL SUPPLIES	52121		100	12,101	20		.,00.
PROMOTION	52131	-27	2.0	20		a y	=
SAFETY SUPPLIES	52155			-	-		12
PUBLICATIONS	52211	119	312	350		350	350
SUBSCRIPTIONS	52225	113	312	330		JJ0	330
MEMBERSHIPS	52311	280	230	⟨300⟨	35	300	300
POSTAGE	52411	200	200	300	11/30	300	500
GASOLINE	52511	-	-			_	
MISCELLANEOUS	52999		-			_	
CONTRACTUAL SERVICES	53111	114	29	1,316	614	1,300	1,500
CONSULTING SERVICES	53121	117		1 / 60.0	514	1,000	1,000
LEGAL PUBLICATIONS	53161	5,565	5,972	8,000	2,539	8,000	8,000
ADMIN COSTS & FEES	53195	634	(0,012	1,500	642	1,500	1,500
LEGAL FEES	53211	1		200	0.2	-,000	1,000
AUDIT	53311			200			-
JANITORIAL SERVICES	53411			=	-		-
BUILDING MAINTENANCE	53421			-	2/	-	2
ELECTRICAL MAINTENANCE	53431		> =	55 -	20	-	
EQUIPMENT MAINTENANCE	53441	499		200		-	200
VEHICLE MAINTENANCE	53451	()		200		-	200
ELECTRICITY	53511	\	-	_	-		
HEATING FUEL	53521	\diamond				-	<u></u>
TELEPHONE	5356	395	509	500	198	500	500
RENT-MACHINES	53631	-		-	-	4	<u></u>
SCHOOL & CONFERENCES	53711	-	2,697	2,000	223	2,000	2,000
BUSINESS TRAVEL	53721	i -		_,000			_,,,,,
TUITION SUPPORT	53741	-		-	-	-	-
BONDS	53811	891	961	1,000	875	1,000	1,000
FIRE INSURANCE	53821	*	¥	#		=	*
LIABILITY INSURANCE	53831	-	- 4	2	-	-	g.
VEHICLE INSURANCE	53841	4	22	2	2	2	≘
RECRUITMENT	53913	3	i i	-	- 2	ŝ	ê
BAD DEBT EXPENSE	53914						-
TOTAL MATERIALS & SERVICE	S	9,032	11,418	27,857	5,146	27,850	19,857
EQUIPMENT	54411		-	*		¥	<u>.</u>
TOTAL CAPITAL OUTLAY		2	¥	*	2	ä	-
TRANSFER OUT 125 PLAN	55413	2	÷	4	2	Ę	9
TOTAL TRANSFERS	227.0						
City Clerk		20,989	23,686	40,908	11,484	40,895	33,525
		.,	-,				

Description		Actual 9-30-11	Actual 9-30-12	Adopted Budget 9-30-13	Six Month Actual 9-30-13	Estimated Actual 9-30-13	Approved Budget 9-30-14
REGULAR SALARIES	51111	:=:	S#3)	: : :::	180	2.50	
OVERTIME SALARIES	51121	-	·	(#):			-
PART-TIME SALARIES	51131	:22	(ma)	5#01			
RETIREMENT	51221	120	4 0	193	-		
HEALTH INSURANCE	51231				-		-
LIFE INSURANCE	51241	: - -		-			
SOCIAL SECURITY	51251	:#1					
WORKERS COMPENSATION	51261	-	**	:=:		-	
TOTAL PERSONAL SERVICES		(4)	(4):	(#0)			
DEPARTMENTAL SUPPLIES	52111	23,202	23,143	39,223	933	39,273	39,273
JANITORIAL SUPPLIES	52121	,	-	-	-	-	12
PROMOTION	52131		-				-
SAFETY SUPPLIES	52155	-		-0.0		-	
PUBLICATIONS	52211		-70 (40)		A =		:=
SUBSCRIPTIONS	52225	255 255					
MEMBERSHIPS	52225	:*: ::::::::::::::::::::::::::::::::::	1 .	\	<u> </u>	-	
POSTAGE	52411	· •	200		711	-	
					1 7/1	-	
GASOLINE	52511				\Diamond	-	90
MISCELLANEOUS	52999	447	4 200	E 700	2.050	E 700	5 700
CONTRACTUAL SERVICES	53111	447	1,398	5,700	2,850	5,700	5,700
CONSULTING SERVICES	53121	-	((150	(-)	-	
LEGAL PUBLICATIONS	53161	-	- // -=)) 150		-	
ADMIN COSTS & FEES	53195	^-			-	-	9
LEGAL FEES	53211	♦	-	-	-	-	-
AUDIT	53311	(1/1/2)	\ · ·		•	-	
JANITORIAL SERVICES	53411	_ /		200	<u>:5</u> 0	175	-
BUILDING MAINTENANCE	53421		> ***	3 9 £	(≘3		
ELECTRICAL MAINTENANCE	53431	\/\>`	-	300	383	(±)	1.7
EQUIPMENT MAINTENANCE	53441	8,336	9,649	8,500	6,048	9,000	11,220
VEHICLE MAINTENANCE	53451		9	243	= €0	141	-
ELECTRICITY	53511	> *	20	200	747	-	-
HEATING FUEL	53521			•		120	~
TELEPHONE	53561	2,557	2,952	2,900	1,145	3,000	3,000
RENT-MACHINES	53631	(20)	3#8	130	:=:	:50	3
SCHOOL & CONFERENCES	53711		(4)	500	: : ::::	:=:	
BUSINESS TRAVEL	53721	100	(#S)	(4)	\approx	*	77
TUITION SUPPORT	53741	-	320	2/	946		-
BONDS	53811	70		-	823	140	:=
FIRE INSURANCE	53821		•	-	-	42	
LIABILITY INSURANCE	53831		7.T.C	37	-		3
VEHICLE INSURANCE	53841	:#o	(**)		273	:50	-
RECRUITMENT	53913	3.61	<u>(+</u> (:		æ:	(*)	17.
BAD DEBT EXPENSE	59611	: -	(¥6)	:#0		5#5	:=
TOTAL MATERIALS & SERVICE	ES	34,612	37,142	56,973	10,976	56,973	59,193
EQUIPMENT	54411	5,365	17,305	-	721	*	
TOTAL CAPITAL OUTLAY		5,365	17,305	30	.	*	-
TRANSFER OUT 125 PLAN	55413	<u> </u>	±3€.6	-	:#0	p 2 /)	
TOTAL TRANSFERS		*	(**)	3 77	5 = 8	±8	177.
MIS Division		39,977	54,447	56,973	10,976	56,973	59,193

Development Services

Fund 111 Dept 121

Summary

The staff of the Development Services Department of the City of Scottsbluff are devoted to the preservation and protection of the health, safety and general welfare of each person who resides, works, is educated, and/or visits our city with diligence and without discrimination. We are further compelled and committed to the uniform application of our responsibilities and duties with respect to the moral and ethical consciousness, which is expected and required by a public servant.

The Development Services Department is responsible for the management and supervision of the planning, building and development functions of the City organization. The department is also responsible for administering the joint building inspection agreement and program with the Village of Terrytown. The department administers the general development plan and serves in a staff advisor capacity on planning issues to the Planning Commission, Board of Adjustment, City Council and other City departments.

Among other specific duties, department staff members assist citizens with necessary permits and development plans, review building plans and plats, keep planning and zoning ordinances current, work with the City prosecutor to enforce the Scottsbluff Municipal Code, and provide information and assistance to economic development prospects.

In this budget year the Development Services Department will continue to assist in the development or management of specific projects to include, but not limited to, the following items and/or issues: a) expansion of inter-local agreements; b) integrate GIS within department activities and use with issuing of building permits and tracking inspections; c) maintain and improve the City's compliance with the federal Flood Insurance Program; d) inventory of existing condition of infrastructure; e) impact development fees to pay for new infrastructure; f) policy for dedication for future infrastructure or land; g) working with the new storm water ordinance to make sure new construction will be in compliance with storm water guidelines. h) promotion of innovation to publications/cities/organizations; i) regionalism issues; j) participate in continued opportunities to integrate planning activities and infrastructure with Gering; k) participate in the strategic development of statewide, regional, and local water resource management and legislation; l) update development and zoning policies, procedures and codes; m) issues relative to community aesthetics.

Planning and organization efforts for these and other projects are contained within the proposed departmental budget.

	Actual	Actual	Adopted Budget	Six Month Actual	Estimated Actual	Approved Budget
	9-30-11	9-30-12	9-30-13	9-30-13	9-30-13	9-30-14
Personal Services	260,463	262,689	355,196	183,978	355,196	371,513
Operations & Maintenance	74,020	99,884	113,434	23,122	112,851	112,588
Capital Outlay	253	-	9	30	(4)	-
Transfers	7,280	7,280	7,280	3,500	7,280	7,000
Total Development Services	341,763	369,853	475,910	210,600	475,327	491,101

	9-30-10	9-30-11	9-30-12	9-30-13	9-30-14	
Full - Time	4	4	4	4	4	
Part - Time	1	1	1	1	1	



REGULAR SALARIES 51111 194,708 186,497 247,205 130,277 247,205 2 OVERTIME SALARIES 51121	Description		Actual	Actual	Adopted Budget	Six Month Actual	Estimated Actual	Approved Budget
OVERTIME SALARIES 51121 6,143 4,757 6,000 2,247 6,000 PART-TIME SALARIES 51131 31,920 44,780 63,100 31,500 63,100 LIFE INSURANCE 51231 31,920 44,780 63,100 31,500 63,100 PART-TIME SALARIES 51241 276 271 525 173 525 525 SOCIAL SECURITY 51251 14,571 13,537 19,370 9,506 19,370 WORKERS COMPENSATION 51261 5,542 4,842 5,555 4,936 5,555 1930 F,555 1930 F,55			9-30-11	9-30-12	9-30-13	9-30-13	9-30-13	9-30-14
OVERTIME SALARIES 51121	REGULAR SALARIES	51111	194,708	186,497	247,205	130,277	247,205	259,818
PART-TIME SALARIES 51131 6,143 4,757 6,000 2,247 6,000 RETIREMENT 51221 7,303 7,219 12,641 5,339 12,641 1,6339 1,6	OVERTIME SALARIES	51121	341	-		3#8	:0#:	
RETIREMENT 51221 7,303 7,219 12,541 5,339 12,541 HEALTH INSURANCE 51231 31,920 44,780 63,100 31,500 63,100 LIFE INSURANCE 51241 276 271 525 173 525 SOCIAL SECURITY 51251 14,571 13,537 19,370 9,506 19,370 WORKERS COMPENSATION 51261 5,542 4,842 5,555 4,936 5,555 UNBEMPLOYMENT COMPENSATION 51271 - 786 900 - 900 TOTAL PERSONAL SERVICES 280,463 262,689 355,196 183,978 355,196 3 3 3 3 3 3 3 3 3 3 3 3 3 3 3 3 3 3 3			6,143	4.757	6,000	2,247	6,000	6,000
HEALTH INSURANCE 51231 31,920 44,780 63,100 31,500 63,100 LIFE INSURANCE 51241 276 271 525 173 525 SOCIAL SECURITY 51251 14,571 13,537 19,370 9,506 19,370 WORKERS COMPENSATION 51261 5,542 4,842 5,555 4,936 5,555 UNEMPLOYMENT COMPENSATION 51271 - 788 900 - 900 TOTAL PERSONAL SERVICES 260,483 262,689 355,196 183,978 355,196 3 JANITORIAL SUPPLIES 52111 4,777 4,316 3,993 700 3,993 JANITORIAL SUPPLIES 52121 17 - 2				•				13,202
STATE STAT							•	66,225
SOCIAL SECURITY 51251 14,571 13,537 19,370 9,506 19,370 WORKERS COMPENSATION 51261 5,542 4,842 5,555 4,936 5,555 0	· · · · · · · · · · · · · · · · · · ·							525
WORKERS COMPENSATION 51261 5,542 4,842 5,555 4,936 5,555 UNEMPLOYMENT COMPENSATION 51271 - 786 900 - 900 - 900 TOTAL PERSONAL SERVICES 260,463 262,689 355,196 183,978 355,196 3 3 3 3 3 3 3 3 3							19.370	20,335
UNEMPLOYMENT COMPENSATION 51271						-		4,845
DEPARTMENTAL SUPPLIES 52111 4,777 4,316 3,993 700 3,993 3,941			0,0 .=	•		.,		563
JANITORIAL SUPPLIES 52121 17 2		O1271	260,463			183,978		371,513
JANITORIAL SUPPLIES 52121 17 28 1,000 1,000 100 BOOKS 52222 369 1,855 1,000 117 1,000 BOOKS 52211 5222 369 1,855 1,000 117 1,000 383 2,000 GASOLINE 52511 2,272 2,003 2,442 1,047 2,442 CONTRACTUAL SERVICES 53111 40,678 68,714 68,744 68,845 5,393 68,954 LEGAL PUBLICATIONS 53161 53311 1,410 1,400 1,500 1,000 1,500								
PUBLICATIONS 52211 - 280 1,000 - 1,000 BOOKS 522222 369 1,855 1,000 117 1,000 BOOKS 522222 369 1,855 1,000 117 1,000 BOOKS 52211 352 822 500 320 850 POSTAGE 52411 687 809 2,000 383 2,000 GASOLINE 52511 2,272 2,003 2,442 1,047 2,442 CONTRACTUAL SERVICES 53111 40,678 68,714 68,954 5,993 68,954 JANITORIAL SERVICES 53411 - - - - - BUILDING MAINTENANCE 53411 - - - - - ELECTRICAL MAINTENANCE 53441 90 - - - - VEHICLE MAINTENANCE 53411 62 - - - - - VEHICLE MAINTENANCE 53521				4,316	3,993	700	3,993	4,000
BOOKS 52222 369			17	=	-2	:=:	12	*
MEMBERSHIPS 52311 352 822 500 320 850 POSTAGE 52411 687 809 2,000 383 2,000 GASOLINE 52511 2,272 2,003 2,442 1,047 1,500 1,500 1,600 1	PUBLICATIONS	-				11		1,000
POSTAGE 52411 687 809 2,000 383 2,000 GASOLINE 52511 2,272 2,003 2,442 1,047 2,442 CONTRACTUAL SERVICES 53111 40,678 68,714 68,954 5,393 69,954 LEGAL PUBLICATIONS 53161 568 660 1,600 201 1,600 AUDIT 53311 1,410 1,440 1,500 1,200 1,500 JANITORIAL SERVICES 53411	BOOKS	52222	369			. \ \	•	1,000
GASOLINE 52511 2,272 2,003 2,442 1,047 2,442	MEMBERSHIPS	52311	352	822		_ 4 /		1,000
CONTRACTUAL SERVICES 53111 40,678 68,744 68,954 5,393 68,954 LEGAL PUBLICATIONS 53161 568 660 4,600 201 1,600 AUDIT 53311 1,410 1,400 1,500 1,200 1,500 JANITORIAL SERVICES 53411	POSTAGE	52411	687	809		. \ \ \	2,000	1,500
LEGAL PUBLICATIONS 53161 568 660 1,600 201 1,600 AUDIT 53311 1,410 1,500 1,200 1,500 JANITORIAL SERVICES 53411	GASOLINE	52511	2,272	2,003	2,442		2,442	2,045
AUDIT 53311 1,410 1,500 1,200 1,500 JANITORIAL SERVICES 53411	CONTRACTUAL SERVICES	53111	40,678	68,714	68,954	5,393	68,954	68,954
SAMITORIAL SERVICES 53411 190	LEGAL PUBLICATIONS	53161	568	660	1,600	201	1,600	1,600
BUILDING MAINTENANCE 53421 190	AUDIT	53311	1,410	(1,440	1,500	1,200	1,500	1,500
ELECTRICAL MAINTENANCE 53441 300 400 750 400 750 VEHICLE MAINTENANCE 53441 300 400 750 400 750 VEHICLE MAINTENANCE 53451 265 935 2,000 77 2,000 ELECTRICITY 53511 62	JANITORIAL SERVICES	53411	(2)		// =		15248	4
EQUIPMENT MAINTENANCE 53441 300 400 750 400 750 VEHICLE MAINTENANCE 53451 265 935 2,000 77 2,000 ELECTRICITY 53511 62	BUILDING MAINTENANCE	53421	/190		•	•	-	2
VEHICLE MAINTENANCE	ELECTRICAL MAINTENANCE	53441		-	a	:::::::::::::::::::::::::::::::::::::::	0.75	-
ELECTRICITY 53511 62	EQUIPMENT MAINTENANCE	53441	300	400	750	400	750	8,425
HEATING FUEL 53521	VEHICLE MAINTENANCE	53451	265	935	2,000	77	2,000	2,000
TELEPHONE 53861 1,821 2,435 3,800 1,105 3,800 CELLULAR PHONE 53571 480 416 1,000 127 1,000 RENT-MACHINES 53631 564 564 600 282 600 SCHOOL & CONFERENCES 53711 760 1,177 3,000 788 3,000 BUSINESS TRAVEL 53721 171 1,409 1,000 - 1,000 BONDS 53811 589 416 550 100 550 FIRE INSURANCE 53821 1,039 (492) 1,039 112 112 LIABILITY INSURANCE 53831 16,006 11,018 16,006 9,925 16,000 VEHICLE INSURANCE 53841 643 707 700 845 700 TA,020 99,884 113,434 23,122 112,851 1 SMALL CAPITAL 54111	ELECTRICITY	53511 /	62	27	-	-	34	4
CELLULAR PHONE 53571 480 416 1,000 127 1,000 RENT-MACHINES 53631 564 564 600 282 600 SCHOOL & CONFERENCES 53711 760 1,177 3,000 788 3,000 BUSINESS TRAVEL 53721 171 1,409 1,000 - 1,000 BONDS 53811 589 416 550 100 550 FIRE INSURANCE 53821 1,039 (492) 1,039 112 112 LIABILITY INSURANCE 53831 16,006 11,018 16,006 9,925 16,000 VEHICLE INSURANCE 53841 643 707 700 845 700 VEHICLE INSURANCE 53841 643 707 700 845 700 SMALL CAPITAL 54111 - - - - - - EQUIPMENT 54411 - - - - - -	HEATING FUEL	53521	///>-	-	9		(* <u>+</u>	ü
RENT-MACHINES 53631 564 564 600 282 600 SCHOOL & CONFERENCES 53771 760 1,177 3,000 788 3,000 BUSINESS TRAVEL 53721 171 1,409 1,000 - 1,000 BONDS 53811 589 416 550 100 550 FIRE INSURANCE 53821 1,039 (492) 1,039 112 112 LIABILITY INSURANCE 53831 16,006 11,018 16,006 9,925 16,000 VEHICLE INSURANCE 53841 643 707 700 845 700 74,020 99,884 113,434 23,122 112,851 1 SMALL CAPITAL 54111 -	TELEPHONE	58561	(1,821	2,435	3,800	1,105	3,800	2,400
SCHOOL & CONFERENCES 537 1 760 1,177 3,000 788 3,000 BUSINESS TRAVEL 53721 171 1,409 1,000 - 1,000 BONDS 53811 589 416 550 100 550 FIRE INSURANCE 53821 1,039 (492) 1,039 112 112 LIABILITY INSURANCE 53831 16,006 11,018 16,006 9,925 16,000 VEHICLE INSURANCE 53841 643 707 700 845 700 TA,020 99,884 113,434 23,122 112,851 1 SMALL CAPITAL 54111 - - - - - - EQUIPMENT 54411 - <t< td=""><td>CELLULAR PHONE</td><td>53571</td><td>480</td><td>416</td><td>1,000</td><td>127</td><td>1,000</td><td>1,080</td></t<>	CELLULAR PHONE	53571	480	416	1,000	127	1,000	1,080
BUSINESS TRAVEL 53721 171 1,409 1,000 - 1,000 BONDS 53811 589 416 550 100 550 FIRE INSURANCE 53821 1,039 (492) 1,039 112 112 LIABILITY INSURANCE 53831 16,006 11,018 16,006 9,925 16,000 VEHICLE INSURANCE 53841 643 707 700 845 700 74,020 99,884 113,434 23,122 112,851 1 SMALL CAPITAL EQUIPMENT 54411	RENT-MACHINES	53631	564	564	600	282	600	600
BONDS 53811 589 416 550 100 550 FIRE INSURANCE 53821 1,039 (492) 1,039 112 112 LIABILITY INSURANCE 53831 16,006 11,018 16,006 9,925 16,000 VEHICLE INSURANCE 53841 643 707 700 845 700 74,020 99,884 113,434 23,122 112,851 1 SMALL CAPITAL 54111 - - - - - - EQUIPMENT 54411 - <t< td=""><td>SCHOOL & CONFERENCES</td><td>53711</td><td>760</td><td>1,177</td><td>3,000</td><td>788</td><td>3,000</td><td>3,000</td></t<>	SCHOOL & CONFERENCES	53711	760	1,177	3,000	788	3,000	3,000
FIRE INSURANCE 53821 1,039 (492) 1,039 112 112 LIABILITY INSURANCE 53831 16,006 11,018 16,006 9,925 16,000 VEHICLE INSURANCE 53841 643 707 700 845 700 74,020 99,884 113,434 23,122 112,851 1 SMALL CAPITAL 54111 - - - - - EQUIPMENT 54411 - - - - - - TRANSFER OUT 125 PLAN 55413 280 280 280 - 280 TRANSFER TO GIS SERVICES FUND 55418 7,000 7,000 7,000 3,500 7,000	BUSINESS TRAVEL	53721	171	1,409	1,000	-	1,000	1,000
LIABILITY INSURANCE 53831 16,006 11,018 16,006 9,925 16,000 VEHICLE INSURANCE 53841 643 707 700 845 700 74,020 99,884 113,434 23,122 112,851 1 SMALL CAPITAL 54111 - - - - - - EQUIPMENT 54411 -	BONDS	. /	589	416	550	100	550	550
LIABILITY INSURANCE 53831 16,006 11,018 16,006 9,925 16,000 VEHICLE INSURANCE 53841 643 707 700 845 700 74,020 99,884 113,434 23,122 112,851 1 SMALL CAPITAL 54111 - <td>FIRE INSURANCE</td> <td></td> <td>1,039</td> <td>(492)</td> <td>1,039</td> <td>112</td> <td>112</td> <td>164</td>	FIRE INSURANCE		1,039	(492)	1,039	112	112	164
VEHICLE INSURANCE 53841 643 707 700 845 700 74,020 99,884 113,434 23,122 112,851 1 SMALL CAPITAL 54111 -	LIABILITY INSURANCE				16,006	9,925	16,000	9,925
SMALL CAPITAL 54111 -							700	845
EQUIPMENT 54411 - <			74,020	99,884	113,434	23,122	112,851	112,588
EQUIPMENT 54411 - <	SMALL CAPITAL	54111	141	75 2 1	<u> </u>	1940	39 4 3	_
TRANSFER OUT 125 PLAN 55413 280 280 - 280 TRANSFER TO GIS SERVICES FUND 55418 7,000 7,000 7,000 3,500 7,000			12 1 12 1	020		340	:-: ::#:	_
TRANSFER TO GIS SERVICES FUND 55418 7,000 7,000 7,000 3,500 7,000	EWOIL MITM	JTTII	95	020		-	120	-
TRANSFER TO GIS SERVICES FUND 55418 7,000 7,000 7,000 3,500 7,000	TRANSFER OUT 125 DLAN	55412	280	280	280		280	<u> </u>
						3 500		7,000
	INAMOPER TO GIO SERVICES FUND	JU410						7,000
Total Development Services 341,763 369,853 475,910 210,600 475,327 4	Total Davalanment Services		244 762	360 953	<i>475</i> 010	210 600	475 327	491,101

Mission Statement

It shall be the mission of the men and women of the City of Scottsbluff Fire Department to, as one collective and cohesive team, provide for the life safety and community service needs of our service delivery area(s).

We shall reach out to our customers, both internal and external, and extend our collective hand to render whatever assistance we are able as we provide all of our customers with the most effective excellence in service delivery.

The Fire Department continues to offer a wide range of services to our customers which include: fire suppression (structural and wildland), emergency medical service, fire cause determination, hazardous material response and mitigation, rescue and special rescue, water related search/rescue and recovery. Public education, community outreach programs. Other emergency and non-emergency related services are offered as they are requested. We have begun a community outreach program that addresses training of personnel throughout the panhandle. It is our belief that the more interactions that takes place with the other agencies in the area the more efficient we will address the problems that arise in emergency management challenges.



	Actual	Actual	Adopted Budget	Six Month Actual	Estimated Actual	Approved Budget
	9-30-11	9-30-12	9-30-13	9-30-13	9-30-13	9-30-14
Personal Services	1,159,334	1,138,606	1,218,944	668,737	1,218,516	1,291,251
Operations & Maintenance	128,324	123,459	134,478	57,798	128,150	124,671
Capital Outlay	2	2	2	6,723	6,723	
Transfers	600	600	600		600	-
Total Fire Department	1,288,258	1,262,665	1,354,022	733,258	1,353,989	1,415,922

	9-30-10	9-30-11	9-30-12	9-30-13	9-30-14
Full - Time	16	16	16	16	16
Part - Time	-				

Description		Actual	Actual	Adopted Budget	Six Month Actual	Estimated Actual	Approved Budget
		9-30-11	9-30-12	9-30-13	9-30-13	9-30-13	9-30-14
	54444	700 007	744.050	005.046	207 572	747,960	833,928
REGULAR SALARIES	51111	709,907	714,650	805,016	387,573	85,000	51,650
OVERTIME SALARIES	51121	111,901	117,474	51,650	66,468	65,000	31,000
PART-TIME SALARIES	51131		00.000	400.050	50.050	100,000	109,940
RETIREMENT	51221	89,300	89,068	106,256	50,950	201,420	211,920
HEALTH INSURANCE	51231	166,510	163,425	201,920	100,740		1,980
LIFE INSURANCE	51241	1,243	1,060	1,980	553	1,105	
SOCIAL SECURITY	51251	13,263	13,732	12,422	6,611	12,239	12,841
WORKERS COMPENSATION	51261	67,210	36,072	36,100	55,842	67,192	67,192
UNEMPLOYMENT COMPENSATION	51271		3,125	3,600	200 707	3,600	1,800
TOTAL PERSONAL SERVICES		1,159,334	1,138,606	1,218,944	668,737	1,218,516	1,291,251
DEPARTMENT SUPPLIES	52111	12,040	14,802	20,000	10,958	22,100	20,000
JANITORIAL SUPPLIES	52121	465	226	200	123	200	200
PROMOTIONAL SUPPLIES	52131	2	95	200	A #	150	200
VOLUNTEER FIREFIGHTERS	52164	15,926	10,001	14,000	(\ 1,909	10,000	9,500
UNIFORMS & CLOTHING	52181	3,788	4,517	4,500	1,132	4,480	4,500
PUBLICATIONS	52211	324	97	500	70	275	396
MEMBERSHIPS	52311	500	200	400	215	365	400
POSTAGE	52411	87	168	100	\Diamond \Diamond .	75	100
GASOLINE	52511	13,682	16,842	14,710	6,297	17,000	17,180
OTHER FUEL	52521			1) = =	/ =	*	:=:
CONTRACTUAL SERVICES	53111	10,110	(12,001	12,771	3,147	12,500	12,000
LEGAL PUBLICATIONS	53161	47		// 75		-	: -
LEGAL FEES	53211		20			21	
BUILDING MAINTENANCE	53421	2,246	3,110	2,000	1,073	2,000	2,150
ELECTRICAL MAINTENANCE	53431			350	2	150	350
EQUIPMENT MAINTENANCE	53441	13,493	13,179	12,000	5,226	12,000	10,500
VEHICLE MAINTENANCE	53451	15,419	10,899	12,500	5,187	12,995	14,000
ELECTRICITY	5351/1	7,796	8,541	8,705	3,643	9,000	9,640
HEATING FUEL	53521	3,005	1,047	3,005	717	1,500	1,090
TELEPHONE	53561	2,997	3,828	3,000	1,515	3,295	3,300
CELLULAR PHONES	53571	2,741	2,629	2,250	1,065	2,200	2,250
SCHOOL & CONFERENCES	53711	6,141	10,607	5,500	2,880	5,200	5,500
BUSINESS TRAVEL	53721	(5)	-	100	1,326	1,350	100
FIRE INSURANCE	53821	3,811	1,534	3,811	2,208	2,208	2,208
LIABILITY INSURANCE	53831	5,349	3,714	5,349	3,375	3,375	3,375
VEHICLE INSURANCE	53841	8,452	5,402	8,452	5,732	5,732	5,732
TOTAL MATERIALS & SERVICES		128,324	123,459	134,478	57,798	128,150	124,671
COMPRENT	E 4 4 4 4				6 702	e 722	
EQUIPMENT	54411			(4)	6,723	6,723	
TOTAL CAPITAL OUTLAY		-	12	(a):	6,723	6,723	-
TRANSFER OUT 125 PLAN	55413	600	600	600		600	56
TOTAL TRANSFERS		600	600	600	-	600	(ie)
Total Fire Department		1,288,258	1,262,665	1,354,022	733,258	1,353,989	1,415,922
Total File Departification		1,200,200	1,202,000	1,004,022	100,200	1,000,000	Management

The Scottsbiuff Police Department will maintain order, preserve and protect the life, peace and property of citizens of the City of Scottsbiuff by enforcing the laws of Nebraska, without favor or prejudice, and working cooperatively with the public to provide a safe community, continuously striving to enhance the quality of life for all citizens.



The Scottsbluff Police Department strives to provide services for all individuals through aggressive enforcement efforts and community relations programs. In order to provide effective, courteous and professional services, the Department has prioritized various functions to include:

Operations – Officers respond to calls for service from the public, in addition to working cooperatively with other government agencies. Patrol Officers often encounter situations that require expertise and knowledge in recognizing and responding to social issues within the community. Societal standards present challenges that impact public safety and quality of life for all individuals living and visiting Scottsbluff. Training of personnel is paramount as it relates to addressing such issues as domestic violence, criminal investigations and increasing cyber-crime related activity.

Training – The Department strongly supports career development within all sections of the organization. Personnel frequently address complaints or questions from the public and personnel must be prepared to deescalate tense and frustrated individuals, yet casually guide those seeking assistance. State law mandates sworn personnel receive annual training and certification in various disciplines, to include firearms and domestic violence training. Investigative and patrol personnel benefit from specialized training in areas such as drug recognition, crime scene processing and interview techniques.

Specialized Services - The Department supports and maintains a Specialized Weapons and Tactics Unit (SWAT) and a Bomb Disposal Unit. Current training and certification is a priority within those units. The Department also maintains a School Resource Officer position and a K-9 program. All of these units are critical to the law enforcement function.

Emergency Management – The Region 22 Emergency Management Director receives superintendence from the Police Chief. Region 22 encompasses Scotts Bluff and Banner Counties. Emergency preparedness and response to critical incidents is a priority for this position.

Police Services - Efforts continue to be made in evaluating the cost effectiveness, necessity and acceptability of the blending of the Scottsbluff and Gering Police Departments. The Department also moved into a new facility and now shares space with the Fire Department and Region 22 Emergency Management. Region 22 offices were relocated from the Scotts Bluff County Administration Building. Sharing of the same office workplace areas should greatly improve operations within the departments.

Technology - The Department has commenced transitioning to a management software program which greatly enhances interoperability with other local law enforcement agencies and the Scotts Bluff County Consolidated Communications Center. Connectivity in addition to information accessibility to data bases through Mobile Data Terminals for sworn personnel will be phased in dependent on funding sources.

Community Policing – The Department continues to develop Neighborhood Watch Groups and solicits volunteers into its Volunteers In Police Service program (VIPS).

	Actual		Adopted Budget	Six Month Actual	Estimated Actual	Approved Budget
	9-30-11	9-30-12	9-30-13	9-30-13	9-30-13	9-30-14
Personal Services	2,460,307	2,540,699	2,709,961	1,283,858	2,707,345	2,760,950
Operations & Maintenance	392,499	404,843	465,477	325,066	457,422	535,486
Capital Outlay	5.77	37:	5.50	17,580	17,580	
Transfers	900	900	900	-	900	
Pre-84 Payout/Contingency	720	12	250,000	274,063	274,063	250,000
Total Police Department	2,853,706	2,946,442	3,426,338	1,900,567	3,457,310	3,546,436

(3-18)	9-30-10	9-30-11	9-30-12	9-30-13	9-30-14
Full	- Time 37	37	37	37	37
Part	- Time -	##X			5.



Description		Actual 9-30-11	Actual 9-30-12	Adopted Budget 9-30-13	Six Month Actual 9-30-13	Estimated Actual 9-30-13	Approved Budget 9-30-14
		0-00-11	J-00-12	0-00-10	0 00 10	0 00 10	
REGULAR SALARIES	51111	1,605,872	1,627,515	1,688,302	767,461	1,650,000	1,745,159
OVERTIME SALARIES	51121	142,697	157,934	125,000	97,831	180,000	125,000
PART-TIME SALARIES	51131	14,665	17,164	17,135	10,667	20,000	17,135
RETIREMENT	51221	100,985	103,261	133,725	49,920	130,000	116,485
HEALTH INSURANCE	51231	342,804	352,945	437,283	203,137	435,000	476,820
LIFE INSURANCE	51241	2,355	2,344	3,638	1,116	2,500	3,780
SOCIAL SECURITY	51251	126,795	129,780	140,028	63,137	140,000	144,378
WORKERS COMPENSATION	51261	41,709	57,218	57,220	44,150	44,150	29,432
UNEMPLOYMENT INSURANCE	51271		7,696	8,325		8,325	4,050
DISABILITY INSURANCE	51281	4,253	4,782	7,000	2,186	7,000	7,000
TOTAL PERSONAL SERVICES		2,382,135	2,460,639	2,617,656	1,239,605	2,616,975	2,669,239
DEPARTMENTAL SUPPLIES	52111	22,584	13,468	26,156	7,379	20,000	26,156
JANITORIAL SUPPLIES	52121	627	226	600	155	300	600
PROMOTIONAL SUPPLIES	52131	•		2	(\ •	3	-
FIREARMS RANGE SUPPLIES	52161	133	9		\\\\-	5 2 1.	2
FIREARMS SUPPLIES	52162	4,604	4,087	4,100	1,810	4,100	4,100
INVESTIGATION SUPPLIES	52163	15,296	11,376	17,085	11,657	17,000	17,085
UNIFORMS & CLOTHING	52181	14,587	12,630	16,500	3,006	12,000	16,500
PUBLICATIONS	52211	589	1,224	(50)	335	350	650
MEMBERSHIPS	52311	410	460	500	430	500	500
POSTAGE	52411	1,810	1,561	1,685	977	2,000	1,685
GASOLINE	52511	55,462	57\4\17	59,622	23,491	55,000	58,570
CONTRACTUAL SERVICES	53111	130,382	132,311	197,044	144,846	205,844	242,051
CONSULTING SERVICES	53121	2,557	861	1,500	602	1,500	1,500
LEGAL PUBLICATIONS	53161	550	516	250	(*)	250	250
LEGAL FEES	53211	2,860	5,881	4,000	4,280	4,280	4,000
JANITORIAL SERVICE	53411	\$	()	=	12/1		2
BUILDING MAINTENANCE	53421	2,755	7,302	2,500	1,119	2,500	2,500
ELECTRICAL MAINTENANCE	53431			*) H (
EQUIPMENT MAINTENANCE	53441	(> 10/989)	8,087	7,500	6,171	10,000	7,500
VEHICLE MAINTENANCE	53451	20,130	18,951	17,000	15,025	20,000	17,000
ELECTRICITY	53511	4,794	7,453	5,592	3,181	5,592	8,410
HEATING FUEL	53521	2,953	1,712	2,953	1,210	2,953	1,780
TELEPHONE	53561	21,402	27,019	17,500	11,134	17,500	17,500
RENT-MACHINES	53631	5,121	5,216	6,000	2,952	4,000	6,000
SCHOOL & CONFERENCES	53711	14,126	13,018	17,000	3,675	12,188	17,000
BUSINESS TRAVEL	53721	984	**	400			400
BONDS	53811	438	438	500	630		500
FIRE INSURANCE	53821	3,772	2,172	3,772	3,250	3,772	3,250
LIABILITY INSURANCE	53831	34,413	25,522	34,413	26,110	34,413	26,110
VEHICLE INSURANCE	53841	16,112	44,366	15,620	50,898	15,620	48,854
RECRUITMENT	53913	Ħi.	₩.	*	:		
TOTAL MATERIALS & SERVICES		390,390	403,274	460,442	324,323	451,662	530,451
SMALL CAPITAL	54111	E !	些	£	47.500	47.500	2
EQUIPMENT	54411	-	=	#:	17,580	17,580	
TOTAL CAPITAL OUTLAY		*:	=		17,580	17,580	
TRANSFER OUT 125 PLAN	55413	900	900	900		900	<u></u>
TOTAL TRANSFERS		900	900	900	•	900	*
PRE-84 PAYOUT/CONTINGENCY	58111		*	250,000	274,063	274,063	250,000
Total Police Department		2,773,425	2,864,813	3,328,998	1,855,571	3,361,180	3,449,690

penditures	PM 13
pproved Budget	7110
9-30-14	

Description		Actual	Actual	Adopted Budget	Six Month Actual	Estimated Actual	Approved Budget 9-30-14
		9-30-11	9-30-12	9-30-13	9-30-13	9-30-13	9-30-14
REGULAR SALARIES	51111	63,305	64,705	66,952	33,397	67,000	68,428
OVERTIME SALARIES	51121		€	4	190		·
PART-TIME SALARIES	51131	·	9	2	340		
RETIREMENT	51221	3,798	3,882	5,356	2,004	5,300	4,448
HEALTH INSURANCE	51231	6,225	6,525	12,620	6,300	12,600	13,245
LIFE INSURANCE	51241	69	69	105	35	100	105
SOCIAL SECURITY	51251	4,775	4,879	5,122	2,517	5,120	5,235
WORKERS COMPENSATION	51261	3,770	1,070	1,900	=	9,120	5
DISABILITY INSURANCE	51281	2		250		250	250
TOTAL PERSONAL SERVICES	01201	78,172	80,060	92,305	44,253	90,370	91,711
DED A DESIENTAL CUIDOLISC	50444	205	455	4.740	047	2.000	1 710
DEPARTMENTAL SUPPLIES	52111	285	155	1,710	217	2,000	1,710
JANITORIAL SUPPLIES	52121	7.7	8	9		•	-
PROMOTIONAL SUPPLIES	52131	=	-	-	-	E-20	
FIREARMS RANGE SUPPLIES	52161	2	-	-		·	
FIREARMS SUPPLIES	52162	~	*		A	30	
INVESTIGATION SUPPLIES	52163	*	*	25	// =	-	::*
UNIFORMS & CLOTHING	52181	=	-	350		350	350
PUBLICATIONS	52211	45	74	125	105	250	125
MEMBERSHIPS	52311	140	50	100	180	200	100
POSTAGE	52411	2	34	300		300	300
GASOLINE	52511	482	317	(600	//	600	600
CONTRACTUAL SERVICES	53111	-	/2/	1//	3*5	-	
CONSULTING SERVICES	53121	-	(/=	// =/	>	-	1
LEGAL PUBLICATIONS	53161	20	((-)) 50	•	200	50
LEGAL FEES	53211	2	()	// =	*	21	
JANITORIAL SERVICE	53411	÷. /			: <u>*</u> :	:	>
BUILDING MAINTENANCE	53421		× =		360		
ELECTRICAL MAINTENANCE	53431						
EQUIPMENT MAINTENANCE	53441	<u> </u>	\\\\\\\\\\\\\\\\\\\\\\\\\\\\\\\\\\\\\\	100		100	100
VEHICLE MAINTENANCE	53451		10	500		500	500
ELECTRICITY	53511			9		~	
HEATING FUEL	53521	00((-)		-			
TELEPHONE	53561	162	363	200	131	260	200
RENT-MACHINES	53631	102	500	200	101	200	
SCHOOL & CONFERENCES	53711	975	566	1,000	110	1,000	1,000
	53711))	300	1,000	110	1,000	1,000
BUSINESS TRAVEL					(=0		-
BONDS	53811	-	-	-	-		-
FIRE INSURANCE	53821	•	-	=		0.00	
LIABILITY INSURANCE	53831	*	*	æ	-	5#01	-
VEHICLE INSURANCE	53841	*	*	iii		30 30	.7
RECRUITMENT TOTAL MATERIALS & SERVICES	53913	2,109	1,569	5,035	743	5,760	5,035
		2,755	,,,,,,	-,			
SMALL CAPITAL	54111	×	*	9	300	300	
EQUIPMENT	54411		×		177		- 5
TOTAL CAPITAL OUTLAY				ē	£50.		
TRANSFER OUT 125 PLAN	55413	<u> </u>	2	<u> </u>	-		*
TOTAL TRANSFERS		¥	¥		1#0	(# 1)	
Total Police Department		80,281	81,629	97,340	44,996	96,130	96,746

Scottsbluff Public Library

Fund 111 Dept 151

Summary



Vision - The Lied Scottsbluff Public Library will be an essential part of the community and serve as a center of community life. The library will be a place for people of all ages and backgrounds to fulfill their informational, educational and recreational reading, viewing and listening needs. The library will promote intellectual freedom and literacy, along with a love of learning through programs for both young people and adults. The library will respond to our community's evolving needs and expectations to remain relevant and vital.

Mission - The Lied Scottsbluff Public Library is devoted to supporting lifelong learning and access to information, ideas and new technologies for all in our community.

The library provides resources and ongoing programs for children and youth as well as adults. The library staff interacts with all segments of the population and all age groups from pre-school children to senior citizens and providing quality service in a warm, friendly, and customer-oriented manner to all is a trademark of the library and the library staff.

Of the Scottsbluff Public Library card holders, 59% are residents of Scottsbluff and 41% are non-residents. Of these, 77% are adults, 15% are teens or young adults and 8% are children.

Among the programs offered at the Scottsbluff Public Library are the following: Homebound Book Delivery to the Elderly and Disabled, Spanish and Bilingual books, book discussion groups, Talking Books and Braille for the blind, large print books, federal and state government documents, free Internet access and public use computers, online databases, Netlibrary, local history and genealogy collection, videos, audio books, Overdrive downloadable audio books and e-books, NebraskKARD, pre-school storytimes, teen adult and juvenile Summer Reading Programs, adult Winter Reading Program. Additionally, the library partners with the civic organizations, schools and businesses to promote reading. The Nebraska Read program for literacy, Kiwanis Priority-One program and the KinderCarding program with the Star-Herald are examples of these partnerships.

The library supplies valuable support for economic efforts by providing access to relevant and needed information for business, industry, and agriculture and adds value to the overall quality of life in the community. The public library is the city's center for life-long learning and the informational needs of the community. A library says a lot about a city.

	Actual	Actual	Adopted Budget	Six Month Actual	Estimated Actual	Approved Budget
	9-30-11	9-30-12	9-30-13	9-30-13	9-30-13	9-30-14
Personal Services	401,986	398,958	475,881	235,979	475,881	484,994
Operations & Maintenance	139,466	154,852	151,947	70,698	151,947	153,596
Capital Outlay		\.	=	-	· ·	9,000
Transfers	280	280	280		280	=
Total Library	541,732	554,090	628,108	306,677	628,108	647,590

	9-30-10	9-30-11	9-30-12	9-30-13	9-30-14
Full - Time	7	7	7	7	7
Part - Time	4	4	4	4	4

W 1113

Description		Actual	Actual	Adopted Budget	Six Month Actual	Estimated Actual	Approved Budget
		9-30-11	9-30-12	9-30-13	9-30-13	9-30-13	9-30-14
REGULAR SALARIES	51111	254,416	243,907	269.441	134,834	272,000	275,054
PART-TIME SALARIES	51131	61,067	75,889	74,323	37,341	74,500	74,323
RETIREMENT	51221	10,015	9,275	14,526	6,336	12,672	13,949
HEALTH INSURANCE	51231	52,384	44,200	88,340	44,010	88,020	92,715
LIFE INSURANCE	51241	444	455	735	242	682	735
SOCIAL SECURITY	51251	23,017	23,596	26,298	12,584	25,168	26,727
WORKERS COMPENSATION	51261	643	463	643	632	1,264	703
UNEMPLOYMENT COMPENSATION	51271	::=:	1,173	1,575		1,575	788
TOTAL PERSONAL SERVICES	01271	401,986	398,958	475,881	235,979	475,881	484,994
DEPARTMENTAL SUPPLIES	52111	17,715	17,352	14,200	6,701	14,400	16,000
JANITORIAL SUPPLIES	52171	3,512	3,966	2,878	2,163	4,907	3,900
PHOTOCOPY SUPPLIES	52141	0,012	5,000	2,010	2,100	.,007	=
AUDIO-VISUAL SUPPLIES	52221	5,967	4,746	5,600	1,790	3,580	3,800
BOOKS	52221	36,085	35,414	34,400	14,005	34,100	30,596
MICROFILM	52223	552	33,414	(1,1,0)	11,000	21,100	25,000
SERIALS	5224	338	167		721	1,000	500
SUBSCRIPTIONS	52225	12,093	16,516	11,884	10,760	13,000	12,500
MEMBERSHIPS	52311	718	888	81)	493	900	850
POSTAGE	52411	4,832	5,079	5,092	2,246	5,800	5,900
GASOLINE	52511	4,002	0,010	1) 0,002	2,210	0,000	9
CONTRACTUAL SERVICES	53111	7,697	7,741	7,069	2,391	6,500	9,400
LEGAL PUBLICATIONS	53161	/117	251	211	65	496	200
JANITORIAL SERVICE	53411		-	-1.		-100	
BUILDING MAINTENANCE	53421		4,983	10,185	1,134	6,900	6,900
ELECTRICAL MAINTENANCE	53431	298	S 1,000	1,000	633	1,266	1,100
EQUIPMENT MAINTENANCE	53441 /	8,090	15,368	10,621	5,752	19,800	18,000
ELECTRICITY	53511	15,854	19,599	18,492	7,657	17,823	22,120
HEATING FUEL	53521	(),882	1,073	7,882	1,516	3,500	2,555
FELEPHONE	53561	6,231	7,162	6,200	2,835	5,800	5,800
RENT-MACHINES	53631	942	1,380	1,195	690	1,600	1,300
SCHOOL & CONFERENCES	537/11	690	1,786	2,000	1,071	1,800	3,250
BUSINESS TRAVEL	53721	224	93	750	(-	500	750
FIRE INSURANCE	53821	8,262	9,756	9,756	6,610	6,610	6,610
LIABILITY INSURANCE	53831	1,367	1,417	1,521	1,465	1,465	1,465
VEHICLE INSURANCE	53841	3 -	115	200	1 2	200	100
TOTAL MATERIALS & SERVICES		139,466	154,852	151,947	70,698	151,947	153,596
EQUIPMENT	54411			(#	-	=	9,000
TOTAL CAPITAL OUTLAY		7	2	-	949		9,000
TRANSFER OUT 125 PLAN	55413	280	280	280	2	280	里
TOTAL TRANSFERS	33413	280	280	280		280	
Total Library							

Mission Statement

The mission of the Scottsbluff Park & Recreation Department is to strengthen community image and sense of place, support economic development, strengthen safety and security, promote health and wellness, foster human development, increase cultural unity, protect environmental resources, provide recreational experiences and facilitate community problem solving.

The Parks and Recreation Department is comprised of the Park, Recreation and Zoo Divisions. The Park Division manages 47 sites (5 school-owned properties) including 23 parks, 10 tennis courts, 11 lighted baseball and softball fields, 4.89 miles of trail system, 12 picnic shelters, 5 public restrooms, 14 playgrounds, visitor information center, 30 city blocks of urban landscaping, 11 blocks of landscaped medians and a 43-site full-service campground. The Park Division performs the maintenance and improvements to its 281-acre park system.

The Recreation Division is responsible for the staffing, programming and scheduling of the indoor and outdoor pools at the Splash Arena and the Westmoor Pool. The division provides over 50 community activities such as: National Hershey Track and Field Meet, Adult Softball Leagues, Pre-School and American Red Cross Swimming Instruction, Tennis Instruction, Movies in the Park River Runs, Tumbling,

The Parks Department also received its 17th Tree City USA award in a row. The department will continue to strive to accomplish the City's Comprehensive Plan to improve the leisure services and focus on using the river as an attraction for tourists.

		Actual	Actual	Adopted Budget	Six Month Actual	Estimated Actual	Approved Budget
		9-30-11	9-30-12	9-30-13	9-30-13	9-30-13	9-30-14
Personal Services		790,639	835,280	916,847	378,603	916,810	954,735
Operations & Maintenance		807,133	822,314	815,987	354,360	823,607	817,990
Capital Outlay		500	9,395	357,900	10,362	219,291	225,000
Transfers		790	290	290	**	290	÷
CONTINGENCY	58111						
Total Parks & Recreation		1,598,562	1,667,279	2,091,024	743,325	1,959,998	1,997,725

	9-30-10	9-30-11	9-30-12	9-30-13	9-30-14
Full - Time	23	22	11	11	11
Part - Time	1	1	1		-



Description		Actual 9-30-11	Actual 9-30-12	Adopted Budget 9-30-13	Six Month Actual 9-30-13	Estimated Actual 9-30-13	Approved Budget 9-30-14
REGULAR SALARIES	61111	409,764	398,785	434,031	215,373	430,600	457,336
OVERTIME SALARIES	51121	953	1,156	2,500	1,920	4,150	2,500
PART-TIME SALARIES	61131	198,521	250,065	265,648	54,158	264,800	267,810
RETIREMENT	51221	15,014	13,946	18,764	9,394	18,728	21,58 132,45
HEALTH INSURANCE	51231 51241	109,410 674	109,970 674	126,200 1,156	62,940 346	126,100 1,150	1,05
LIFE INSURANCE SOCIAL SECURITY	51251	44,159	47,416	53,717	19,587	53,710	55,66
WORKERS COMPENSATION	51261	12,144	11,228	12,356	14,885	15,097	15,09
UNEMPLOYMENT COMPENSATION	51271	12,144	2,040	2,475	1 1,000	2,475	1,23
TOTAL PERSONAL SERVICES	V.12.1	790,639	835,280	916,847	378,603	916,810	954,73
DEPARTMENTAL SUPPLIES	52111	29,737	40,937	47,451	11,638	49,960	41,09
TRAINING & ENRICHMENT	62115	28,737	40,007	47,101	11,000	40,000	41,00
ZOO GIFT SHOP EXPENSE	62113	20	1/57		150	91	
CONCESSION SUPPLIES	52114	11,694	13,830	10,000	121	10,000	10,000
JANITORIAL SUPPLIES	52121	3,122	3,534	1,800	299	1,800	1,80
PROMOTIONAL SUPPLIES	52131	41	*	843	140	363	
EDUCATIONAL EXPENSES	52132	*					
VET SUPPLIES	52151	*	(4)		360	30	
ANIMAL SUPPLIES	52152	€	4	020	(2)	12	
ANIMAL DIET	62153	*2	•	::::		(2.1	
ANIMAL CARE	62154	25	*	(30)	(4)	357	1/
UNIFORMS & CLOTHING	52181	2,801	4,550	3,200	1,519	3,900 <	4,00
SUBSCRIPTIONS	52225	*	*	390	199	200	1
PUBLICATIONS	62211	-	20	02			//
MEMBERSHIPS	52311	215	265	200	443	500	50
POSTAGE	52411	236	230	96	83	150	15
GASOLINE	52511	16,321	17,964	17,601	6,298	18,100	18,40
OTHER FUEL	52521	16,920	17,644	21,414	3,848	17,500	18,00
MISCELLANEOUS	52999	E7 002	24	55 457	27,348	55,457	56 AA
CONTRACTUAL SERVICES	53111	57,803	64,184	55,457 350,000	175,000	350,000	56,00 350,00
RIVERSIDE DISCOVERY CENTER-P21478 MARKETING	53111 53125	350,000	350,000	330,000	173,000	300,000	330,00
VET FEES	53141	-		(\sqrt{1})			
STAFF MEDICAL	53142	2	(7	2	180	140	
BANK FEES	53151	39		7		-	
LEGAL PUBLICATIONS	53161	117	133	50	106	200	5
LEGAL FEES	53211	488	1,569	11	-	-	
JANITORIAL SERVICES	53411	23,031	23,623	23,250	6,032	24,000	23,25
BUILDING MAINTENANCE	53421	65,780	39,931	35,836	8,972	42,000	40,00
EXHIBIT MAINTENANCE	63481	4				**	
ELECTRICAL MAINTENANCE	53431	656	4,230	1063	251	850	1,00
EQUIPMENT MAINTENANCE	53441	48,143	41,175	37,500	21,419	45,000	38,00
/EHICLE MAINTENANCE	63451	15,801	21,619	16,000	11,463	14,000	16,00
GROUNDS MAINTENANCE	53471	42,360	46,589	60,000	28,191	50,000	55,00
ELECTRICITY	63511	58,428	66,686	68,150	19,987	68,196	73,51
HEATING FUEL	63521	34,872	33,905	34,872	4,736	34,736	35,27
STREET LIGHTS	53551	1,205	1,205	1,200	502	1,200	1,20
TELEPHONE	53561	3,565	4,386	4,400	1,735	4,400	4,40
RENT—BUILDINGS	53621	*	**	300	000	280	
RENT—MACHINES	53631	0.405	0.400	0.000	0.000	0.000	0.50
SCHOOL & CONFERENCES	53711 53721	2,165 32	3,188 1,107	2,600 1,300	2,683	6,300 1,300	6,50 1,30
BUSINESS TRAVEL BONDING	53721 53811	32	1,107	1,300		1,300	1,30
FIRE INSURANCE	53821	10,591	6,924	10,591	10,608	10,743	11,44
LIABILITY INSURANCE	53831	4,443	6,388	6,607	5,343	6,607	5,34
/EHICLE INSURANCE	53841	6,208	4,919	6,208	5,477	6,208	5,47
LICENSE/PERMITS	59211	360	1,575	300	180	300	30
SALES & USE TAXES	59214			- 10	- 20	751	
TOTAL MATERIALS & SERVICES		807,133	822,314	815,987	354,360	823,607	817,99
STRUCTURES	54311	*	-	257,900	8,971	207,900	
MVP PROJECT	64391		460	100,000	200	10,000	100,00
EQUIPMENT	54411		8,935	160	1,391	1,391	125,00
TOTAL CAPITAL OUTLAY			9,395	357,900	10,362	219,291	225,00
TRANSFER OUT 126 PLAN	55413	290	290	290		290	
TRANSFER TO GIS SERVICES	55418	500		(e)	327		
TOTAL TRANSFERS		790	290	290	120	290	

	05		
1	1	13)

Description		Actual 9-30-11	Actual 9-30-12	Adopted Budget 9-30-13	Six Month Actual 9-30-13	Estimated Actual 9-30-13	Approved Budget 9-30-14
REGULAR SALARIES	51111	345,059	352,351	386,436	191,459	383,000	408,699
OVERTIME SALARIES	51121	909	1,156	1,000	1,920	3,900	1,000
PART-TIME SALARIES	51131	53,444	71,530	85,848	22,976	85,000	88,016
RETIREMENT	51221	12,961	12,556	17,336	8,677	17,300	20,124
HEALTH INSURANCE	51231	97,080	97,040	113,580	56,640	113,500	119,205
LIFE INSURANCE	51241	605	605	1,051	311	1,050	946
SOCIAL SECURITY	51251	28,714	30,830	36,206	15,688	36,200	38,075
WORKERS COMPENSATION	51261	7,580	7,547	7,580	9,009	9,072	9,072
UNEMPLOYMENT COMPENSATION	51271		1,815	2,250		2,250	1,125
TOTAL PERSONAL SERVICES		546,352	575,430	651,287	306,680	651,272	686,262
DEPARTMENTAL SUPPLIES	52111	16,368	20,333	30,160	10,267	29,960	20,767
TRAINING & ENRICHMENT	52115	2	120	*	;€		0,00
ZOO GIFT SHOP EXPENSE	52113	-		*			-
CONCESSION SUPPLIES	52114	2	7.0	**		:	17.
JANITORIAL SUPPLIES	52121	3,122	3,534	1,800	299	1,800	1,800
UNIFORMS & CLOTHING	52181	1,349	1,619	1,200	1,519	1,700	1,800
SUBSCRIPTIONS	52225	12	25	-	199	\\ 200	
PUBLICATIONS	52211		-:	-	1	\\\	(*)
MEMBERSHIPS	52311	215	230	200	383	400	400
POSTAGE	52411	236	230		83	150	150
GASOLINE	52511	16,280	17,945	17,501	6,298	> 18,000	18,305
OTHER FUEL	52521	16,920	17,644	21,414	3,848	17,500	18,000
MISCELLANEOUS	52999	:-	44.000		7,000	44.457	45 000
CONTRACTUAL SERVICES	53111	11,531	14,520	14,457	7,038	14,457	15,000
LEGAL PUBLICATIONS	53161	117	133 \	50	106	200	50
LEGAL FEES	53211	488	1,569 \		242	-	
JANITORIAL SERVICES	53411	0.050	× 2000	0.000	0.704	0.000	40.000
BUILDING MAINTENANCE	53421	8,059	6,962	3,000	3,764	9,000	10,000
EXHIBIT MAINTENANCE	53481	050	4,230	>	251	850	1,000
ELECTRICAL MAINTENANCE	53431	656 29,339	30,678	17 500	15,948	25,000	20,000
EQUIPMENT MAINTENANCE	53441	15,801	21,619	17,500 16,000	11,463	14,000	16,000
VEHICLE MAINTENANCE GROUNDS MAINTENANCE	53451	42,360	46,589	60,000	28,191	50,000	55,000
ELECTRICITY	53471	37,891	42,278	44,196	12,081	44,196	45,960
	53511 53521	2,736	1,623	2,736	1,784	2,736	1,690
HEATING FUEL STREET LIGHTS	53551	1,205	1,205	1,200	502	1,200	1,200
TELEPHONE	53561	1,728	2,223	2,000	875	2,000	2,000
RENT—BUILDINGS	53621	1,720	2,220	2,000	0.0	2,000	2,000
RENT—MACHINES	53631	-		-			
SCHOOL & CONFERENCES	53711	2,165	2,815	1,600	2,483	3,800	4,000
BUSINESS TRAVEL	53721	32	1,107	1,300	134	1,300	1,300
BONDING	53811	(47	.,	8:1	3.00		0€
FIRE INSURANCE	53821	9,883	6,506	9,883	10,035	10,035	10,868
LIABILITY INSURANCE	53831	3,607	3,419	3,607	2,859	3,607	2,859
VEHICLE INSURANCE	53841	6,208	4,919	6,208	5,477	6,208	5,477
LICENSE/PERMITS	59211	-,	2	*	(4)	:#	(*)
SALES & USE TAXES	59214		2			:H	
TOTAL MATERIALS & SERVICES		228,296	253,930	256,012	125,753	258,299	253,626
STRUCTURES	54311	38 7	2	=	12	2	120
MVP PROJECT	54391	2	460	100,000	(GE)	10,000	100,000
EQUIPMENT	54411	360	8,935	+	1,391	1,391	125,000
TOTAL CAPITAL OUTLAY		297	9,395	100,000	1,391	11,391	225,000
TRANSFER OUT TO 125 PLAN	55413	225	225	225	େଇ	225	X = 2
TRANSFER OUT GIS SERVICES	55418	500			: in the control of t		
TOTAL TRANSFERS	00+10	725	225	225	(e)	225	1.00



Description		Actual 9-30-11	Actual 9-30-12	Adopted Budget 9-30-13	Six Month Actual 9-30-13	Estimated Actual 9-30-13	Approved Budget 9-30-14
REGULAR SALARIES	51111	45,873	46,434	47,595	23,914	47,600	48,637
OVERTIME SALARIES	51121	44		1,500	3	250	1,500
PART-TIME SALARIES	51131	144,855	178,535	179,800	31,182	179,800	179,800
RETIREMENT	51221	1,360	1,390	1,428	717	1,428	1,459
HEALTH INSURANCE	51231	12,330	12,930	12,620	6,300	12,600	13,245
LIFE INSURANCE	51241	69	69	105	35	100	105
SOCIAL SECURITY	51251	14,002	16,586	17,511	3,899	17,510	17,590
WORKERS COMPENSATION	51261	4,776	3,681	4,776	5,876	6,025	6,025
UNEMPLOYMENT COMPENSATION	51271	5.00	225	225		225	112
TOTAL PERSONAL SERVICES		223,309	259,850	265,560	71,923	265,538	268,473
DEPARTMENTAL SUPPLIES	52111	13,369	20,604	17,291	1,371	20,000	20,327
TRAINING & ENRICHMENT	52115	100	~	54.5	¥	#	*
ZOO GIFT SHOP EXPENSE	52113	34		:=0:			t
CONCESSION SUPPLIES	52114	11,694	13,830	10,000		10,000	10,000
JANITORIAL SUPPLIES	52121	(50					•
PROMOTIONAL SUPPLIES	52131	15		-	≅ ∢		Ti-
UNIFORMS & CLOTHING	52181	1,452	2,931	2,000		2,200	2,200
SUBSCRIPTIONS	52225	161	~	-		1/0 -	*
PUBLICATIONS	52211	2.00	÷€.	(40)	// =	~ / ×	9
MEMBERSHIPS	52311	060	35	-/	60)) 100	100
POSTAGE	52411	(*)	(€)	< √		• •	5
GASOLINE	52511	41	19	100	\ \\ \\ \\ \\ \\ \\ \\ \\ \\ \\ \\ \\ \	100	100
OTHER FUEL	52521		F1	1		3	2
MISCELLANEOUS	52999		24)-)		~	2
CONTRACTUAL SERVICES	53111	46,017	49,664	41,000	20,310	41,000	41,000
RIVERSIDE DISCOVERY CENTER-P21478	53111	350,000	350,000	350,000	175,000	350,000	350,000
JANITORIAL SERVICES	53411	23,031	23,623	23,250	6,032	24,000	23,250
BUILDING MAINTENANCE	53421	57,721	32,969	32,836	5,208	33,000	30,000
EXHIBIT MAINTENANCE	53481	124		550	*		77
ELECTRICAL MAINTENANCE	53431	-	:	150		-	*
EQUIPMENT MAINTENANCE	53441	18,804	10,497	20,000	5,471	20,000	18,000
VEHICLE MAINTENANCE	53451	$()^{\vee}((\cdot))$	M =		2		Д:
GROUNDS MAINTENANCE	53471		% €	34 2	<i>∺</i>	#	(40)
ELECTRICITY	53511	20,537	24,408	23,954	7,906	24,000	27,550
HEATING FUEL	53521	32,136	32,282	32,136	2,952	32,000	33,580
STREET LIGHTS	53551) ::	: <u>*</u> :	270	==	-	75
TELEPHONE	53561	1,837	2,163	2,400	860	2,400	2,400
RENT—BUILDINGS	53621		•	2	-	¥	2
RENT—MACHINES	53631	Val	•	-	-	-	
SCHOOL & CONFERENCES	53711	· ·	373	1,000	200	2,500	2,500
BUSINESS TRAVEL	53721	H.	586	(*)	:#	*	*
BONDING	53811	-	(*	£97°	**	л.	5
FIRE INSURANCE	53821	708	418	708	573	708	573
LIABILITY INSURANCE	53831	836	2,969	3,000	2,484	3,000	2,484
VEHICLE INSURANCE	53841	-	•	*	2		5
LICENSE/PERMITS	59211	360	1,575	300	180	300	300
SALES & USE TAXES	59214			20		H	
TOTAL MATERIALS & SERVICES		578,543	568,384	559,975	228,607	565,308	564,364
STRUCTURES	54311		·	257,900	8,971	207,900	=
EQUIPMENT	54411	<u> </u>	- 15				
TOTAL CAPITAL OUTLAY			•	257,900	8,971	207,900	=
TRANSFER OUT TO 125 PLAN	55413	65	65	65	9	65	*
TRANSFER OUT GIS SERVICES	55418	H		(*)			
TOTAL TRANSFERS		65	65	65	-	65	
Total Recreation Division		801,917	828,299	1,083,500	309,501	1,038,811	832,837



Description		Actual 9-30-11	Actual 9-30-12	Adopted Budget 9-30-13	Six Month Actual 9-30-13	Estimated Actual 9-30-13	Approve Budget 9-30-14
REGULAR SALARIES	51111	18,832	¥	5	:	*	
OVERTIME SALARIES	51121	-	*	38	S	2	
PART-TIME SALARIES	51131	222	2	15	-	€	
RETIREMENT	51221	693	*	35			
IEALTH INSURANCE	51231	-	-	-	828	9	
IFE INSURANCE	51241	-		28			
SOCIAL SECURITY	51251	1,443	-	54	525	-	
NORKERS COMPENSATION	51261	(212)		24			
TOTAL PERSONAL SERVICES		20,978	-	- 1	(34)	*	
DEPARTMENTAL SUPPLIES	52111	16	2	5	841	×	
OO GIFT SHOP EXPENSE	52113	300		:-	i.e.	-	
RAINING & ENRICHMENT	52115	1.5	2		186	=	
CONCESSION SUPPLIES	52114					2	
ANITORIAL SUPPLIES	52121				700		
	52121	-	-			9	
PROMOTIONAL SUPPLIES		<u>=</u>			U#1		
DUCATIONAL EXPENSES	52132	-	-	-	- 000	8	
ET SUPPLIES	52151	50					
NIMAL SUPPLIES	52152		*	(*)		×	A 1
NIMAL DIET	52153	===	2		*	~	()
NIMAL CARE	52154	-	~	(#)		*	//
INIFORMS & CLOTHING	52181	*:	7		•	110	///
SUBSCRIPTIONS	52225		- 1	(4)	5	1/3	11
PUBLICATIONS	52211	75		•		~ //	71
MEMBERSHIPS	52311	*		-	1	// //	> 2
OSTAGE	52411	51	3	•	N.	1/2	· ·
BASOLINE	52511	*	*	1	//	\ \\ \\ \\ \\ \\ \\ \\ \\ \\ \\ \\ \\ \	
THER FUEL	52521		12	16	1/	=	
IISCELLANEOUS	52999			((=:	/-/		
ONTRACTUAL SERVICES	53111	255		1 7) _)	9	
IARKETING	53125				\ \ \ \ \ \ \ \ \ \ \ \ \ \ \ \ \ \ \		
ET FEES	53141		A			12	
	53142	-	1	>			
STAFF MEDICAL		20			51	2	
BANK FEES	53151	39	>.<		-	-	
EGAL PUBLICATIONS	53161	*					
EGAL FEES	53211	- /		// -	-	-	
ANITORIAL SERVICES	53411	* (V 92	51	•	
BUILDING MAINTENANCE	53421	Cit	² (/) ⁷ ~	7	-		
ELECTRICAL MAINTENANCE	53431	(€</td <td></td> <td></td> <td>-</td> <td>17</td> <td></td>			-	17	
QUIPMENT MAINTENANCE	53441	1/		500			
EHICLE MAINTENANCE	53451	11 /1	15	800			
ROUNDS MAINTENANCE	53471	1121	-				
XHIBIT MAINTENANCE	53481))=	1.5	350			
LECTRICITY	53511	//=	54	(E)	*		
EATING FUEL	53521	/ / *		350	-	- 5	
TREET LIGHTS	53551	V	12	240			
ELEPHONE	53561		1.5		ě	÷	
RENT—BUILDINGS	53621	2		790	8	÷	
RENT-MACHINES	53631	-		5	-	3	
SCHOOL & CONFERENCES	53711	2			**	9	
BUSINESS TRAVEL	53721	_		S-	2		
BONDING	53811	5	15 Gr		2		
	53821		-		9	- 2	
FIRE INSURANCE		-	-	٠		-	
IABILITY INSURANCE	53831	-	•				
/EHICLE INSURANCE	53841	-	•			-	
ICENSE/PERMITS	59211	*	340			3	
ALES & USE TAXES OTAL MATERIALS & SERVICES	59214	294		(6)			
TRUCTURES	54311	*	381	(3.0)	*	-	
EQUIPMENT	54411			(2)			
OTAL CAPITAL OUTLAY		8		() C (•	=	
FRANSFER OUT TO 125 PLAN	55413		72.4	1/4/	8		
TRANSFER OUT GIS SERVICES TOTAL TRANSFERS	55418		:#0	(#		-	
Total Riverside Zoo		21,272					

The Regional Library Fund was established many years ago to handle state and federal funds reimbursing the library for contractual services provided to other libraries in the Panhandle area and as reimbursement for being net lenders in cooperative interlibrary loan activities. Grant funds and contractual funds are now included here. Any balances in this fund are carried over to the start of the next fiscal year and a small portion of the balance supplements the regular library budget in lean years.

PA 11613

			//				
				Adopted	Six Month	Estimated	Approved
		Actual	Actual	Budget	Actual	Actual	Budget
		9-30-11	9-30-12	9-30-13	9-30-13	9-30-13	9-30-14
Cash Balance, October 1		37,026	12,602	9,895		13,797	31,907
DONATIONS/GIFTS	44413		\searrow	: :	30,000	30,000	
REIMBURSEMENT-STATE	43149	592	246	9	=	2,690	,
INTEREST EARNINGS	47111	157	53	9	80	120	120
LENDER COMPENSATION	49111)(()\Z-	-			5	9
MISCELLANEOUS	49111	5,471	4,586		1,004	2,000	1,000
Total Available		43,246	17,487	9,895	31,084	48,607	33,027
Personal Services		(2)	170	-	ŝ	€	
Operations & Maintenance		20,630	3,702	9,895	3,481	16,700	28,750
Capital Outlay	~	10,000	:≢:	*	*	-	/ ·
Transfers		**	922	1	2	=	*
Total Regional Library		30,630	3,702	9,895	3,481	16,700	28,750
Accrual Adjustment		14	(12)				
Total Adjusted Expenditures		30,644	3,690	9,895	3,481	16,700	28,750
Cash Balance, September 30		12,602	13,797	(#J.)		31,907	4,277
		:(4 1					
		NO TANA	9-30-10	9-30-11	9-30-12	9-30-13	9-30-14
		Full - Time		<u> </u>	T.	<u> </u>	
	- 1	Part - Time		-	-	2	

Description	Acct			Adopted	Six Month	Estimated	Approved
		Actual	Actual	Budget	Actual	Actual	Budget
		9-30-11	9-30-12	9-30-13	9-30-13	9-30-13	9-30-14
REGULAR SALARIES	51111	S.	-	-		-	(¥)
PART TIME SALARIES	51131	((=)	296	3.40		9.70	-
SOCIAL SECURITY	51251	(2)	120	:*	(*)		
TOTAL PERSONNEL SERVICES		Æ	94	*	(in)	3 4 3	S#3
DEPARTMENTAL SUPPLIES	52111	20,000	2,733	750	: <u>.</u>	200	750
AUDIO-VISUAL SUPPLIES	52221	le:	943	2,200		6,500	2,500
BOOKS	52222	630	969	3,316	3,481	10,000	11,000
SUBSCRIPTIONS	52225	=		750	7-	-	750
POSTAGE	52411	=:	0.00	750	0.5	-	750
CONTRACTUAL SERVICES	53111	#:	::*:	500		0,00	500
EQUIPMENT MAINTENANCE	53441	=	14	500	1920	:#:	500
SCHOOL & CONFERENCE	53711	7:		629	\ \ \ \ \ \ \ \ \ \ \ \ \ \ \ \ \ \ \	-	1,000
BUSINESS TRAVEL	53721	*	5.75	500	\\ 13F	39	1,000
FIRE INSURANCE	53821	20	(H)	//-	A/ 100	850	
CONTINGENCY	58111	2	12		/)/-	()	10,000
TOTAL MATERIALS & SERVICES		20,630	3,702	9,895	3,481	16,700	28,750
EQUIPMENT	54411	10,000	-				
TOTAL CAPITAL OUTLAY		10,000)))	: *	<u>(</u>)€:	3.5
TOTAL EXPENDITURES		30,630	3,702	9,895	3,481	16,700	28,750

Mission Statement

The Staff of the Transportation Department of the City of Scottsbluff are responsible for providing prompt, professional and efficient service to the citizens of Scottsbluff and strive to maintain the best street network possible with public safety being of the highest priority.

The Transportation Fund provides for the operations of the Transportation Department. The Transportation Department is comprised of a director, a foreman, five heavy equipment operators, three motor equipment operators, three maintenance workers, a maintenance mechanic, and a clerical technician.

The Transportation Department is responsible for street repairs from crack-sealing to snow removal to replacement. The department paints striping for streets and crosswalks, sweeps streets, installs signs, repairs signal lights, installs holiday decorations, barricades streets and alleys, blades unsurfaced streets and alleys, mows public rights-of-way, controls snow and ice on roadways, controls mosquitoes, repairs catch basins, gravels unsurfaced streets and alleys, and repairs curbs and gutters. The department also compiles various reports, such as lane-mile, inventory, one- and six-year street improvement plans, and handles citizen requests in a timely manner.

The Transportation Department will continue their inter-local agreements for painting and sweeping with the Village of Terrytown. We will also be converting our records and drawings to the GIS system which will allow us to track street maintenance on computer.

We will continue to chip seal residential streets and work on mill and overlay of mains throughout town.

	((Adopted	Six Month	Estimated	Approved
		Actual	Actual	Budget	Actual	Actual	Budget
		9-30-11	9-30-12	9-30-13	9-30-13	9-30-13	9-30-14
Cash Balance, October 1		1,605,134	1,926,105	2,015,993		2,203,831	1,432,808
Revenues		2,087,809	3,436,687	2,338,130	1,106,860	2,174,021	2,665,209
Total Available		3,692,943	5,362,792	4,354,123	1,106,860	4,377,852	4,098,01
Personal Services	\	825,193	827,791	958,290	446,915	958,280	947,202
Operations & Maintenance		729,342	1,309,374	1,041,247	317,469	1,041,248	1,122,538
Capital Outlay		286,074	1,201,046	1,150,000	(26,178)	650,000	660,000
Transfers		44,432	50,094	53,350	24,739	51,350	52,000
Debt Service		17,985	4,174	244,166	239,848	244,166	242,991
Contingency		(4)	5,200	50,000			100,000
Total Expenditures		1,903,026	3,397,679	3,497,053	1,002,793	2,945,044	3,124,73
Accrual Adjustment		(136,188)	(238,718)				
Total Adjusted Expenditures		1,766,838	3,158,961	3,497,053	1,002,793	2,945,044	3,124,731
Cash Balance, September 30		1,926,105	2,203,831	857,070		1,432,808	973,286
			(4)				
		1 5 0 0 1 1 5	9-30-10	9-30-11	9-30-12	9-30-13	9-30-14
	1	Full - Time	15	15	15	15	15
		Part - Time	-	•		2	

Description	Acct			Adopted	Six Month	Estimated	Approved
-		Actual	Actual	Budget	Actual	Actual	Budget
		9-30-11	9-30-12	9-30-13	9-30-13	9-30-13	9-30-14
PROPERTY TAX GENERAL	41111	279,945	285,792	550,493	80,170	250,000	550,493
CITY SALES TAX	41112	320,500	347,510	300,000	222,747	424,470	428,715
HIGHWAY USER TAX	41122	1,190,949	1,293,519	1,247,637	654,959	1,247,637	1,441,001
STATE PROPERTY TAX CREDIT	41130	10,788	10,178	2.40	7,114	7,114	(*)
MOTOR VEHICLE TAX	41141	102,945	107,061	100,000	56,598	100,000	100,000
MOTOR VEHICLE FEES	41142	113,218	113,529	110,000	54,609	110,000	110,000
REIMBURSEMENT - STATE	43149	30,158	0#1	: *	990	151	
SALES & SERVICE	46111	3,661	1,847	5,000	648	1,000	2,500
SALE OF ASSETS	46131	₩.	17,647	925	=		i in
INTEREST EARNINGS	47111	9,227	9,863	10,000	3,853	7,500	7,500
MISCELLANEOUS	49111	23,098	49,820	15,000	24,911	25,000	25,000
BOND PROCEEDS	49116	=	1,180,000	()	= 0	380	200
INSURANCE CLAIMS	49117	<u>.</u>	21,490			141	: (**)
DAMAGE REIMBURSE	49227	3,320	(1,569)	A 7	\\1,251	1,300	· ·
TOTAL REVENUES		2,087,809	3,436,687	2,338,130	1,106,860	2,174,021	2,665,209

Description	Acct	Actual	Actual	Adopted Budget	Six Month Actual 9-30-13	Estimated Actual 9-30-13	Approved Budget 9-30-14
		9-30-11	9-30-12	9-30-13			608,821
REGULAR SALARIES	51111	555,732	560,617	614,701	293,867	614,700	38,000
OVERTIME SALARIES	51121	20,013	13,886	38,000	4,869	38,000	
RETIREMENT	51221	21,126	21,223	29,014	12,795	29,014	27,642
HEALTH INSURANCE	51231	152,053	158,208	187,407	88,622	187,407	196,688
LIFE INSURANCE	51241	1,013	983	1,559	493	1,550	1,559
SOCIAL SECURITY	51251	40,965	40,657	49,931	21,228	49,931	49,482
WORKERS COMPENSATION	51261	34,291	29,020	34,303	25,041	34,303	23,322
UNEMPLOYMENT COMPENSATION	51271	16	3,197	3,375		3,375	1,688
TOTAL PERSONAL SERVICES		825,193	827,791	958,290	446,915	958,280	947,202
DEPARTMENTAL SUPPLIES	52111	75,119	115,318	90,000	22,436	90,000	103,965
JANITORIAL SUPPLIES	52121	*	3. 4 1	150	85	150	150
STREET REPAIR SUPPLIES	52171	89,969	112,036	95,000	34,831	103,000	125,000
UNIFORMS & CLOTHING	52181	1,720	1,960	2,000	1,535	2,400	2,500
	52211	139	139	300	139	300	300
PUBLICATIONS		179	333	300	212	300	300
MEMBERSHIPS	52311	44	117	300	26	300	300
POSTAGE	52411					17,000	18,945
GASOLINE	52511	16,660	18,571	17,910	6,029	34,000	34,710
OTHER FUEL	52521	32,285	23,529	34,710	\11,410		
OIL & ANTIFREEZE	52531	3,641	4,878	4,500	1,764	5,000	4,500
MISCELLANEOUS	52999	2	230	500	540	540	500
CONTRACTUAL SERVICES	53111	5,086	472,849	8,600	2,371	8,600	8,600
CONSULTING SERVICES	53121	¥	650	5,000	\\ \\ \\ \	5,000	5,000
BOND ISSUANCE COSTS	53152	-	17,275	4 /-	· · ·		2.5
LEGAL PUBLICATIONS	53161	271	108	500	153	500	500
AUDIT	53311	3,245	1,680	3,000	1,400	3,000	3,000
BUILDING MAINTENANCE	53421	2,161	(5,887	3,000	519	3,000	6,000
ELECTRICAL MAINTENANCE	53431	400	2,189) 7,000	5,995	14,000	14,535
	53441	23,576	23,990	47,000	10,765	42,000	47,000
EQUIPMENT MAINTENANCE	53451	11/848	8,019	25,000	1,117	22,000	25,000
VEHICLE MAINTENANCE			81,556	305,000	13,616	293,380	250,000
STREET MAINTENANCE	53491	86,277				8,500	9,180
ELECTRICITY	53511	6.815	8,135	7,950	3,566		
HEATING FUEL	53521	12,136	9,027	12,140	7,265	13,000	9,390
ELECTRIC POWER	53531	24,224	25,486	28,000	10,308	28,000	28,765
STREET LIGHTS	53551	291,973	333,529	297,800	142,551	300,000	376,420
TELEPHONE	53,56,1	4,292	5,596	6,300	2,270	6,300	6,300
RENT-LAND	53611	(<i>\(\(\)</i> /110	121	180	*	180	180
RENT-MACHINES	53631		3,687	<u></u>	2	=	(+)
SCHOOL & CONFERENCES	53711	2,594	1,051	3,500	480	3,000	3,500
BUSINESS TRAVEL	53721	748	280	2,000	221	1,800	2,000
BONDING	53811		-	48	-	48	48
FIRE INSURANCE	53821	5,542	4,474	5,542	6,957	6,957	6,957
LIABILITY INSURANCE	53831	17,170	19,366	17,170	20,433	20,433	20,433
	53841	11,118	7,308	10,847	8,560	8,560	8,560
VEHICLE INSURANCE TOTAL MATERIALS & SERVICES	53041	729,342	1,309,374	1,041,247	317,469	1,041,248	1,122,538
. C. I III I III III II II III III III I				.,			
BUILDINGS	54211	98,097	6,772	*	=	=	
ENGINEERING/DESIGN	54212		2,200	*	₩.	Ħ	16.
STRUCTURES	54311	7,000	8	2	<u> </u>	=	-
STREET PROJECTS	54322	117,714	1,087,088	1,000,000	(26,178)	500,000	500,000
EQUIPMENT	54411	63,263	104,986	150,000	<u> </u>	150,000	160,000
TOTAL CAPITAL OUTLAY		286,074	1,201,046	1,150,000	(26,178)	650,000	660,000
TRANSFER OUT 125 PLAN	55413	350	350	350		350	2
TRANSFER TO GENERAL FUND	55111	17,000	27,000	27,000	13,500	27,000	27,000
	55418	27,082	22,744	26,000	11,239	24,000	25,000
TRANSFER TO GIS SERVICES TOTAL TRANSFERS	99416	44,432	50,094	53,350	24,739	51,350	52,000
	MW 4.4.5			225 000		235 000	235,000
DEBT SERVICE-PRINCIPAL	57112	16,940	₩ * 4 = 4	235,000	235,000	235,000	
DEBT SERVICE-INTEREST	57113	1,045	4,174	9,166	4,848	9,166	7,991
TOTAL DEBT SERVICE		17,985	4,174	244,166	239,848	244,166	242,991
Transportation Fund Expenditures		1,903,026	3,392,479	3,447,053	1,002,793	2,945,044	3,024,731

Summary

The Cemetery Fund provides for the operations of the Cemetery Division of the parks and Recreation Department. Fairview Cemetery is a 40-acre facility with over 16,000 headstones to maintain. It is staffed with two full-time employees. The general activities of the Cemetery Division include mowing, watering, sodding, seeding, applying chemicals, forestry, opening and closing, graves, cremation burials, lot care, grave site location, genealogy, and lot sales.

				Adopted	Six Month	Estimated	Approved
		Actual	Actual	Budget	Actual	Actual	Budget
		9-30-11	9-30-12	9-30-13	9-30-13	9-30-13	9-30-14
Cash Balance, October 1		0.90	(5,767)	8,997		(1,111)	9,152
PERMITS	42117	2,600	(2,650) 2,650	1,250	2,500	2,500
RECORDINGS	42121	1,085	2,065	// 1,700	910	1,820	1,800
OPENINGS	42133	40,200	42,150	37,500	20,550	40,000	40,000
TRANSFER FROM CEM PERP	45123	100,000	100,000	100,000	35,000	100,000	148,000
SALES OF ASSETS	46131	26,350	43,945	30,000	26,370	35,000	35,000
FOUNDATION FEE	46141	2,300	5,500	3,500	2,800	6,000	6,000
INTEREST EARNINGS	47111		15	50	6	20	20
MISCELLANEOUS	49111) (() P.	(*)		75	100	To
Total Available		172,535	190,558	184,397	86,961	184,329	242,472
Personal Services		124,537	129,949	137,572	62,523	137,596	144,570
Operations & Maintenance		42,925	47,846	37,575	12,877	37,516	40,712
Capital Outlay		()	(*)	æ	7	+	48,000
Transfers	~	65	65	65	14	65	
Debt Service		14,980		4.0	9	<u>=</u>	-
CONTINGENCY	58111	_U(\figs	- 57	9.	2	<u> </u>	2
Total Cemetery		182,507	177,860	175,212	75,400	175,177	233,282
Accrual Adjustment		(4,205)	13,809				
Total Adjusted Expenditures		178,302	191,669	175,212	75,400	175,177	233,282
Cash Balance, September 30		(5,767)	(1,111)	9,185	(1)	9,152	9,190
			(#I)				
		0 0 0 0	9-30-10	9-30-11	9-30-12	9-30-13	9-30-14
		Full - Time	2	2	2	2	2
		Part - Time		9.1	-	7:	

Description	Acct	Actual 9-30-11	Actual 9-30-12	Adopted Budget 9-30-13	Six Month Actual 9-30-13	Estimated Actual 9-30-13	Approved Budget 9-30-14
REGULAR SALARIES	51111	74,444	72,630	78,214	38,664	78,215	83,771
OVERTIME SALARIES	51121	2,570	2,653	2,500	921	2,500	2,500
PART-TIME SALARIES	51131	18,330	16,582	16,202	2,260	16,500	16,202
RETIREMENT	51221	2,957	2,304	3,780	1,872	3,780	4,047
HEALTH INSURANCE	51231	15,420	25,740	25,240	12,540	25,240	26,490
LIFE INSURANCE	51241	132	138	210	69	210	210
SOCIAL SECURITY	51251	7,122	6,463	7,414	2,877	7,415	7,839
WORKERS COMPENSATION	51261	3,562	3,063	3,562	3,320	3,286	3,286
UNEMPLOYMENT COMPENSATION	51271	780	376	450		450	225
TOTAL PERSONAL SERVICES		124,537	129,949	137,572	62,523	137,596	144,570
DEPARTMENTAL SUPPLIES	52111	12,814	14,673	12,330	2,941	8,330	11,730
JANITORIAL SUPPLIES	52121	13	14	100	81	100	100
UNIFORMS & CLOTHING	52181	316	233	350	325	350	350
SUBSCRIPTIONS	52225	237	195	136	146	146	136
MEMBERSHIPS	52311	40	40	40	40	40	40
POSTAGE	52411	23	75	50	21	50	50
GASOLINE	52511	2,513	2,377	900	106)) 2,400	2,425
OTHER FUEL	52521	4,146	3,772	100	938	1,100	1,100
MISCELLANEOUS	52999	575	2,285	500	\ \ \ \ \ \ \ \ \ \ \ \ \ \ \ \ \ \ \	500	500
CONTRACTUAL SERVICES	53111	292	2,130	400	894	1,500	1,000
LEGAL PUBLICATIONS	53161		29))	185	373	87
LEGAL FEES	53211	211	428	300	175	300	300
BUILDING MAINTENANCE	53421	915	447	1,300	(e)	1,300	1,300
ELECTRICAL MAINTENANCE	53431	1,095	1,054	600	265	600	600
EQUIPMENT MAINTENANCE	53441	7,242	7,521	7,000	1,117	7,000	7,000
VEHICLE MAINTENANCE	53451	754	1,112	750	90	750	750
ELECTRICITY	53511	8,269	8,431	7,440	2,994	9,100	9,515
TELEPHONE	53561	699	918	600	360	600	600
RENT-MACHINES	53631	107	96	250	268	250	250
SCHOOLS AND CONFERENCES	53711		80	600	172	600	600
BUSINESS TRAVEL	53721	73	923	150	(2)	150	150
BONDING	53811	16	16	100	(2)	100	100
FIRE INSURANCE	53821	1,149	1,125	1,150	1,161	1,150	1,161
LIABILITY INSURANCE	53831	654	394	654	424	500	424
VEHICLE INSURANCE	53841	772	497	775	531	600	531
IRRIGATION TAX	59212	921	407	7.10 S#1	001	*	001
TOTAL MATERIALS & SERVICES	33212	42,925	47,846	37,575	12,877	37,516	40,712
STRUCTURES	54311	848	200	140	(4)	048	
EQUIPMENT	54411	200	(<u>a</u>)	341	17 4 5	(40	48,000
TOTAL CAPITAL OUTLAY		041	문문학 사를 한	92	7-1	083	48,000
TRANSFER OUT 125 PLAN	55413	65	65	65	22	65	1000
TRANSFER OUT GIS	55418	(r <u>a</u>)	741			, pg	(e
TOTAL TRANSFERS		65	65	65	3 in F	65	\ <u>\</u>
DEBT SERVICE-PRINCIPAL	57112	14,482	(72)	744	Tier	i i i	22
DEBT SERVICE-INTEREST	57113	498	(4)	72			**
TOTAL DEBT SERVICE		14,980	(2)	4	-	#!	**
Cemetery Expenditures		182,507	177,860	175,212	75,400	175,177	233,282

Summary

The Cemetery Perpetual Care Fund is established by state statute for the perpetual care, maintenance and improvement of the Fairview Cemetery. This fund receives revenue from a dedicated property tax levy and through perpetual care assessments from non-Scottsbluff resident users. The annual revenues into this fund are transferred to the Cemetery Fund to support operations, maintenance and capital improvement activities.



	× /	\sim	Adopted	Six Month	Estimated	Approved
	Actual	Actual	Budget	Actual	Actual	Budget
	9/30-11	9-30-12	9-30-13	9-30-13	9-30-13	9-30-14
Cash Balance, October 1	(339,936	331,619	322,139		348,939	369,054
PROPERTY TAX-GENERAL 4111	52,801	56,816	135,000	18,847	75,000	135,000
STATE PROPERTY TAX CREDIT 4113	2,146	2,024	*	1,415	1,415	
MOTOR VEHICLE TAX 4114	1 18,095	21,295	17,500	12,722	24,000	24,000
PERPETUAL CARE CHARGE 42/12:	3 17,100	17,550	15,000	9,150	18,300	18,300
INTEREST EARNINGS 4711	1,749	1,368	1,000	736	1,400	1,400
Total Available	431,827	430,672	490,639	42,870	469,054	547,754
ACQUISITION OF PROPERTY 5941	1	(7)	250,000		š	250,000
TRANSFER TO CEMETERY 55414	4 100,000	100,000	100,000	35,000	100,000	148,000
Total Cemetery Perpetual Care	100,000	100,000	350,000	35,000	100,000	398,000
Accrual Adjustment	208	(18,267)				
Total Adjusted Expenditures	100,208	81,733	350,000	35,000	100,000	398,000
Cash Balance, September 30	331,619	348,939	140,639		369,054	149,754
		12				
	New York	9-30-10	9-30-11	9-30-12	9-30-13	9-30-14
	Full - Time	:=:				
	Part - Time	(+)	760	:#X	-	

ry M 1-17-13

The Special Projects Fund is a "catch-all" fund for projects which do not fit neatly into other funds. Typically, projects in this fund are the result of reimbursement grants, transfers from other funds, or other revenues which are specifically tied to a particular expenditure. A significant sum is usually included in the "Miscellaneous" expenditure and revenue accounts of the fund to allow any unanticipated activity to fit under the authorized budget.

			Adopted	Six Month	Estimated	Approved
	Actual	Actual	Budget	Actual	Actual	Budget
	9-30-11	9-30-12	9-30-13	9-30-13	9-30-13	9-30-14
Cash Balance, October 1	786,176	470,070	27,561		569,297	321,397
Revenues Summary						
No Project	3,169	6,580	501,500	7,703	502,100	501,500
Police Services	460	450	*	2,500	=	5
Firearms Range	1,065	630	24	885	*	-
Body Armor Grant-21227	(4,861	12/	(\ <u>u</u>	£	-
Hiway Safety Seatbelt Grant-21173	9,255	7,849	△ *⁄	2,288	9	8
Hiway Safety-Alcohol Compliance-21174	4,255	2,708	14	1,036	Ħ	a.
Hiway Safety-Drunk Driving-21176	9,096	9,440		6,624	*	*
Soccer Fields-21177	15,000	15,000	1	\searrow \bigcirc \bigcirc	=	*
WalMart Grant-21181	2,000			>		ii ii
Insurance Claims-21186	13,693	435,052	-	166,927	= :	
Homeland Security-21218	344	15,610))	14	#	8
AFF Equitable Share-21220	6,952	961		=======================================	2	2
K-9 Program-21221	2,655	1,223		2,724	豪	3
Mon. Valley Adventure Pass-21223	(2,240	2,660	7	*	=	
Library Foundation	357,785		-	*	*	*
OCDETF-21256	3,216		-	2	<u> </u>	2
Downtown Revitalization-21260	15,750	132,940	· ·	8	<u> </u>	2
SMEC-21475	9,327	7,865				
Total Available	1,242,094	1,114,369	529,061	190,687	1,071,397	822,897
Total Special Projects - Fund 215	782,466	521,263	500,000	147,003	750,000	500,000
Accrual Adjustment	(10,442)	23,809				
Total Adjusted Expenditures	772,024	545,072	500,000	147,003	750,000	500,000
Cash Balance, September 30	470,070	569,297	29,061		321,397	322,897



			Adopted	Six Month	Estimated	Approved
	Actual	Actual	Budget	Actual	Actual	Budget
	9-30-11	9-30-12	9-30-13	9-30-13	9-30-13	9-30-13
Expenditures Summary						
No Project	.62	74	500,000	3,613	500,000	500,000
Firearms Range	1,065	448	-	2,160	=	-
HIDTA Law Enforcement Grant - 11140	(293)	166		2,360	·	
Senior Center-21122	1000	380	(#)	3	π.	
City Hall Landscape-21151	2,146	-	(4)	34	+	
Hiway Safety Seatbelt Grant-21173	9,255	7,850	=2/)	2,288	핃	-
Hiway Safety-Alcohol Compliance-21174	2,377	2,708	+	1,036	<u> </u>	-
Hiway Safety-Drunk Driving-21176	11,091	9,999	(5 5	-
Soccer Fields-21177	15,000	15,000	i#0	*	=	-
WalMart Grant-21181		1,946	-	898	2	2
Insurance Claims-21186	270,856	306,324	+	58,452	250,000	12
Tree Grant-21188	*	283	\ *Z	_ \\ =	5 .	17
BNSF Settlement-21197	53,370	29,015		/// ·	*	
AFF Equitable Share-21220	4,726	528		1,499	Ε.	-
K-9-21221	132	2,007	4	4,574	2	1
MVAP - 21223	1,573	230	// =/	48	π.	
Security OT-21226	460	450		*	e	*
Body Armor Grant-21227	ė.	((;2	1	12	£	-
Library Consortium Grant-21237	364,334		// -	- 2	ž.	-
Fire Cont. Education Grant-21239		90			5	7
Zoo Gift Shop-21244		3*6	(#C		-	*
BECA Grant (TCD)-21252	\ _=\	$\langle \rangle$	140	-	-	· ·
City Hall Remodel-21255	(6,412)	•	-	2	·	-
Restricted (Police)-21257		•			Ē	
ARRA-21258	() / (() / ·	3.82	(#)	3-	*	
Downtown Revitalization-21260	45,600	114,194	(40)	70,075		*
SMEC-21475	7,186	9,057	= 27.	- 2		
Special Projects Expenditures	782,466	521,263	500,000	147,003	750,000	500,000



Description	Acct			Adopted	Six Month	Estimated	Approved
		Actual	Actual	Budget	Actual	Actual	Budget
		9-30-11	9-30-12	9-30-13	9-30-13	9-30-13	9-30-14
No Project							
INTEREST EARNINGS	47111	3,169	1,160	1,500	1,050	2,100	1,500
MISCELLANEOUS	49111	π.	5,420	500,000	6,653	500,000	500,000
Police Services							
SECURITY-21226	42147	460	450	4	2,500	-	(€)
Firearms Range							
FIRE ARMS RANGE FEES	42124	1,065	630	*	885		
Body Armor Grant-21227							
GRANT	43105	22	4,861	¥	540	×	190
Hiway Safety Seatbelt Grant-21173							
LAW ENFORCEMENT GRANT	43143	9,255	7,849		2,288	5	
Hiway Safety-Alcohol Compliance-21174							
LAW ENFORCEMENT GRANT	43143	4,255	2,708	#	1,036	#	(#)
Hiway Safety-Drunk Driving-21176							
LAW ENFORCEMENT GRANT	43143	9,096	9,440	<u> </u>	6,624		-
Soccer Fields-21177		,			<i>S</i> 11		
RECREATION FEES	42114	15,000	15,000		1	¥	*
WalMart Grant-21181		,	,		\rangle		
GRANT	43105	2,000		/// "/	>		
Tobacco Compliance-21182							
LAW ENFORCEMENT GRANT	43143	2	(470)) ~	(4)	~	181
Insurance Claims-21186							
INSURANCE CLAIMS	49117	13,693	435,052		166,927	9	
Homeland Security-21218					•		
GRANT	43105		15,610	_)## ()	*	180
AFF Equitable Share-21220							
MISCELLANEOUS	49111 /	6,952	961			2	-
K-9 Program-21221		///>>					
DONATIONS/GIFTS	44413	2,655	1,223		2,724		(*).
Mon. Valley Adventure Pass-21223			.,		_,		
RECREATION FEES	42114	2,240	2,660	9	(4)	2	120
Library Foundation	72)')	2,240	2,000				
DONATIONS/GIFTS	44413	357,785			1000	_	-
OCDETF-21256	71-113	337,700					
GRANT	43105	3,216	3	9	(4)	<u> </u>	
Downtown Revitalization-21260	40100	5,210	558	=			
	43105	15,750	132,940	-		_:	
GRANT SMEC-21475	45105	10,700	102,340	₹.	2無2	5	:30
CONTRIBUTIONS	44111	9,327	7,865	超	14 0	is	
	44111	455,918	644,299	501,500	190,687	502,100	501,500
TOTAL		400,810	UTT, 233	301,000	100,007	002,100	001,000

Description	Acct			Adopted	Six Month	Estimated	Approved
		Actual	Actual	Budget	Actual	Actual	Budget
		9-30-11	9-30-12	9-30-13	9-30-13	9-30-13	9-30-14
No Project							
MISCELLANEOUS	52999	8		500,000	3,613	500,000	500,000
Firearms Range							
FIRE ARMS RANGE SUPPLIES	52161	1,065	448	#	2,160	Ti.	-
HIDTA Law Enforcement Grant - 11140							
INVESTIGATION SUPPLIES	52163	(293)	166	×	2,360	=	-
City Hall Landscape-21151							
DEPARTMENT SUPPLIES	52111	2,146	*	=	=	77	2
Hiway Safety Seatbelt Grant-21173							
OVERTIME SALARIES	51121	7,391	6,356	2	1,814	⊆	-
RETIREMENT	51221	438	371	5.	103	<u> </u>	÷
SOCIAL SECURITY	51251	541	457	*	129	-	=
GASOLINE	52511	885	666	~	242	-	#
Hiway Safety-Alcohol Compliance-21174					\land		
OVERTIME SALARIES	51121	1,868	2,611	^ ~	\\ 686	9	2
DEPARTMENTAL SUPPLIES	52111	400	=,011		<i>S</i>	-	- -
GASOLINE	52511	109	97		350	_	
Hiway Safety-Drunk Driving-21176	02011		•)))		
OVERTIME SALARIES	51121	9,258	8,208	4 7		2	2
RETIREMENT	51221	547	490	//// 2.	-	_	-
SOCIAL SECURITY	51251	658	(605			-	
GASOLINE	52511	628	696		2		2
Soccer Fields-21177	32311	020	030		-	_	
CONTRACTUAL SERVICES	53111	6,169	7,308	-		_	2
	53431	8,748	7,500			=	75
ELECTRICAL MAINTENANCE		83	4,582			=	
GROUNDS MAINTENANCE	53471					-	
ELECTRICITY	53511		3,110	=	-	-	-
WalMart Grant-21181	52111		1.046		898		
DEPARTMENTAL SUPPLIES	221/1		1,946	-	030	_	₩.
Tobacco Compliance-21182	24/104	-	410				
OVERTIME SALARIES	51121	on the second	410	=	-		-
GASOLINE	52511	-	61		5		5
Insurance Claims-21186		070.050	000.004		50.450	250,000	
INSURED REPAIRS/REPLACE	52931	270,856	306,324	*	58,452	250,000	
BNSF Settlement-21197			00.045				
CONTRACTUAL SERVICES	53111	53,370	29,015			•	2
Homeland Security-21218							
OVERTIME SALARIES	51121	-	12,932	-	×	-	f.
DEPARTMENT SUPPLIES	52111	-	7,848	#	#	=	
AFF Equitable Share-21220							
DEPARTMENT SUPPLIES	52111	4,726	528		1,499	Ξ.	5
K-9-21221							
DEPARTMENT SUPPLIES	52111	132	2,007	2	4,574	*	*
MVAP - 21223							
DEPARTMENT SUPPLIES	52111	1,573	230	5	48		2
Security OT-21226							
OVERTIME SALARIES	51121	460	450	*	*	*	#
Library Foundation							
DEPARTMENT SUPPLIES	52111	364,334	77	-	9	₩	2

Description	Acct			Adopted	Six Month	Estimated	Approved
		Actual	Actual	Budget	Actual	Actual	Budget
		9-30-11	9-30-12	9-30-13	9-30-13	9-30-13	9-30-14
Fire Cont. Education Grant-21239							
CONTRACTUAL SERVICES	53111	7	90	- 2	-	=	: *
City Hall Remodel-21255							
SUPPLIES	52111	(6,412)	*	*	=	5	
Downtown Revitalization-21260							
CONTRACTUAL SERVICES	53111	45,600	114,194	8	70,075	¥	
SMEC-21475							
DEPARTMENT SUPPLIES	52111	12	69	*	±	=	7
CONTRACTUAL SERVICES	53111	7,174	8,988			Ĥ.	
TOTAL		782,466	521,263	500,000	147,003	750,000	500,000



The Business Improvement District Fund is provided for the operations and maintenance of the Offstreet Parking District. This budget receives oversight form the Business Improvement Board which represents landowners in the district. The City's Development Services Department provides staff assistance to the board.

463

Continues the funding of City-provided services in the district, including partially supporting the salary and benefits costs of a clerical technician in the Police Department.

			//				
			1	Adopted	Six Month	Estimated	Approved
		Actual	Actual	Budget	Actual	Actual	Budget
		9-30-11	9-30-12	9-30-13	9-30-13	9-30-13	9-30-14
Cash Balance, October 1		147,784	176,296	121,421	,	116,822	108,524
PROPERTY TAX-GENERAL	41111	52,516	√ 50,738	54,100	10,840	52,000	54,100
PRORATE MOTOR VEHICLE TAX	41119	241	241	250	70	240	240
STATE PROPERTY TAX CREDIT	41130	1,324	1,152	-	568	570	=
GRANT	43105	(())	*	900	5,000	5,000	· ·
INTEREST EARNINGS	47111	814	733	500	250	500	500
MISCELLANEOUS	49111	4	12		3,845	3,845	
Total Available		202,679	229,160	176,271	20,573	178,977	163,364
Personal Services	Y /	11,493	19,214	11,966	8,174	16,353	11,085
Operations & Maintenance	*	9,243	4,726	79,200	443	4,100	54,200
Capital Outlay		5,550	93,390	50,000	5,471	50,000	55,000
Transfers		*	(*)		77.	=	9
Debt Service		*					
Total Business Improvement District		26,286	117,330	141,166	14,088	70,453	120,285
Accrual Adjustment		97	(4,992)				
Total Adjusted Expenditures		26,383	112,338	141,166	14,088	70,453	120,285
Cash Balance, September 30		176,296	116,822	35,105		108,524	43,079
			74				
	ff.		9-30-10	9-30-11	9-30-12	9-30-13	9-30-14
		Full - Time		(*)		-	
		Part - Time	383		-	-	

TOTAL CAPITAL OUTLAY

TOTAL DEBT SERVICE

TOTAL EXPENDITURES

DEBT SERVICE

55,000

120,285

Description				Adopted	Six Month	Estimated	Approved
		Actual	Actual	Budget	Actual	Actual	Budget
	Acct	9-30-11	9-30-12	9-30-13	9-30-13	9-30-13	9-30-14
REGULAR SALARIES	51111	10,330	16,646	10,742	5,403	10,800	10,000
OVERTIME SALARIES	51121	(#S	79		3*0		:=
RETIREMENT	51221	310	502	322	162	325	320
HEALTH INSURANCE	51231	12	239	42	2,184	4,368	-
LIFE INSURANCE	51241	25	42	38	12	38	-
SOCIAL SECURITY	51251	791	1,280	822	413	822	765
WORKERS COMPENSATION	51261	25	426	, <u>a</u> ;	590	- 1	
TOTAL PERSONAL SERVICES		11,493	19,214	11,966	8,174	16,353	11,085
DEPARTMENTAL SUPPLIES	52111	600	()	100	350	100	100
MEMBERSHIP	52311	- 2	()#E	3,93	-		:=
POSTAGE	52411		9	127	-	120	· ·
CONTRACTUAL SERVICES	53111	7,618	3,701	3,000	√ 16	3,000	3,000
LEGAL PUBLICATIONS	53161	380	-	\100 \	\\\ a=c	:2:	100
ELECTRICAL MAINTENANCE	53431	- 2	96 2 3	1/			Ç.
STREET LIGHTS	53551	1,025	1,025	1,000	427	1,000	1,000
CONTINGENCY	58112			75,000	\Diamond \Diamond .		50,000
TOTAL MATERIALS & SERVICES		9,243	4,726	79,200	443	4,100	54,200
STRUCTURES	54311	5,550	93,390	50,000	5,471	50,000	55,000
SIRUCIURES	04011	0,000	95,590	30,000	-τ/ 1		55,500

5,550

26,286

57111

93,390

117,330

50,000

141,166

5,471

14,088

50,000

70,453

The Public Safety Fund is established by statute for the purposes of "purchasing and maintaining public safety equipment, including, but not limited to, vehicles or rescue or emergency first-aid equipment for a fire or police department..., for purchasing real estate for fire or police station quarters or facilities, for erecting, building, altering, or repairing fire or police station quarters or facilities, for purchasing, installing, and equipping an emergency alarm or communication system, or for paying off bonds."



				Adopted	Six Month	Estimated	Approved
		Actual	Actual	Budget	Actual	Actual	Budget
		9-30-11	9-30-12	9-30-13	9-30-13	9-30-13	9-30-14
Cash Balance, October 1		441,512	335,947	187,368		346,055	342,967
PROPERTY TAX-GENERAL	41111 (161,281	164,650	176,000	30,107	165,000	176,000
STATE PROPERTY TAX CREDIT	41130	6,215	5,864	(₩)	4,098	4,100	-
MOTOR VEHICLE TAX	41141	59,309	61,680	60,000	24,502	60,000	60,000
GRANT	43105	> %		-	5,242	5,242	<u> </u>
SALE OF ASSETS	46131	4,400	5.55	1 8 2	*	**	77
INTEREST EARNINGS	47/111	1,618	1,292	1,200	607	1,200	1,200
INSURANCE CLAIMS	49117	944	393	34.5	12	<u>=</u> :	4
WARRANT PROCEEDS	49124	-	4	21	Ä	8	4
Total Available		674,335	569,433	424,568	64,556	581,597	580,167
Fire Department		46,153	47,355	47,902	42,902	47,902	5,000
Police Department		159,540	153,574	190,728	55,366	190,728	223,122
Public Safety Building bond payment		70,000	70,000	-		A. 5	-
Contingency		199	9 3	50,000		(# :	150,000
Total Public Safety Equipment		275,693	270,929	288,630	98,268	238,630	378,122
Accrual Adjustment		62,695	(47,551)				
Total Adjusted Expenditures		338,388	223,378	288,630	98,268	238,630	378,122
Cash Balance, September 30		335,947	346,055	135,938		342,967	202,045
		55					
	0		9-30-10	9-30-11	9-30-12	9-30-13	9-30-14
	9	Full - Time				(-)	-
	- 0	Part - Time		~		(=)	=

Fund 218 - Dept 141 142

Description	Acct			Adopted	Six Month	Estimated	Approved
		Actual	Actual	Budget	Actual	Actual	Budget
		9-30-11	9-30-12	9-30-13	9-30-13	9-30-13	9-30-14
DEPARTMENTAL SUPPLIES	52111	4,167	4,754	5,000	2	5,000	5,000 ₩
ELECTRICAL MAINTENANCE	53431	262	160	5,000		7.	160
EQUIPMENT MAINTENANCE	53441	<u> </u>	#				100
EQUIPMENT	54411	<u>u</u>	2	2	2	2	7 = .
TRANSFER TO LEASING CORP	55416	41,724	42,441	42,902	42,902	42,902	1
DEBT SERVICE	57111		=	₹.	=	₹:	
WARRANT EXPENSE	57311		#	#:	-		75
TOTAL FIRE - DEPT 141		46,153	47,355	47,902	42,902	47,902	5,000
DEPARTMENTAL SUPPLIES	52111	28,592	30,778	44,000	3,132	44,000	26,000 °
CONTRACTUAL SERVICES	53111	*	*		#	#.	(45)
EQUIPMENT MAINTENANCE	53441	~	φ.	#	#	*	:(e :
SMALL CAPITAL	54111	9	Ē	<u> </u>	\ <u>=</u>	2	3349
EQUIPMENT	54411	64,340	57,608	83,000	\\ <u>#</u>	83,000	130,000 ✔
DEBT SERVICE	57111	66,608	65,188	63,728	52 234	63,728	67,122
TOTAL POLICE - DEPT 142		159,540	153,574	190,728	55,366	190,728	223,122
TOTAL EXPENDITURES		205,693	200,929	238,630	98,268	238,630	228,122

This Fund is used to track the operation of the city's two industrial sites; the Scottsbluff Industrial site on Highway 26 south-east of Scottsbluff, and the Skyport Industrial site at the airport.

Revenues in this fund are primarily derived from the operation of a farm on the unused portion of the Scottsbluff Industrial site, and from the sale of property on the sites.

				$-\Delta$			
				Adopted	Six Month	Estimated	Approved
		Actual	Actual	Budget	Actual	Actual	Budget
		9-30-11	9-30-12	9-30-13	9-30-13	9-30-13	9-30-14
Cash Balance, October 1		39,357	44,398	42,548		54,692	55,442
SALE OF ASSETS	46131	3 4 0	9,391		*	1.5	
SALE OF FARM ASSETS	46511	8,508	(7,231)) 5,000	*	5,000	5,000
INTEREST EARNINGS	47111	224	198	// 150	117	250	250
PROGRAM INCOME	48215	100		-		16	2
MISCELLANEOUS	49111		*				
Total Available		48,089	61,218	47,698	117	59,942	60,692
	/						
DEPARTMENTAL SUPPLIES	52111((2,590	3,229	3,000		3,000	3,000
CONTRACTUAL SERVICES	53111	(())~=	2,000	3,000		7.5	3,000
IRRIGATION TAX	59212	933	1,342	1,000	-	1,500	1,500
TRANSFER TO GENERAL FUND	55111	-	(金)	- 2	2	-	×
TOTAL MATERIALS & SERVICES	7)	3,523	6,571	7,000	ŭ	4,500	7,500
	//						
DEVELOPMENT	59112	1966	341	40,698		*	53,192
TOTAL CAPITAL OUTLAY		i i	(2°)	40,698	4	*	53,192
Total Industrial Sites		3,523	6,571	47,698	-	4,500	60,692
Accrual Adjustment		168	(45)				
Total Adjusted Expenditures		3,691	6,526	47,698	*	4,500	60,692
Cash Balance, September 30		44,398	54,692			55,442	¥
		Total Mar	9-30-10	9-30-11	9-30-12	9-30-13	9-30-14
	90	Full - Time	124	19		μ;	
	λ.	Part - Time		9.0			



The Keno Fund receives royalty revenue from the operation of Scotts Bluff County-approved keno facilities in the city of Scottsbluff. Currently, the City receives five percent of gross revenues from keno satellite operations and one percent of gross revenues from the main keno parlor at the intersection of Avenue I and S. Beltline Highway. Pursuant to state statute, these funds may be used for "community" projects and improvements.

				Adopted	Six Month	Estimated	Approved
		Actual	Actual	Budget	Actual	Actual	Budget
		9-30-11	9-30-12	9-30-13	9-30-13	9-30-13	9-30-14
Cash Balance, October 1		55,258	87,061	52,911		49,787	120,452
GRANT	43105	24,263	5,000	2	10,365	10,365	*
INTEREST EARNINGS	47111	434	301	300	142	300	300
KENO PROCEEDS	49115	37,831	41,831	36,000	30,058	60,000	60,000
Total Available		117,786	134,193	89,211	40,565	120,452	180,752
No project	•	:)	(#)	*	=	1000	C:11 :
Allocated	£.	020	350	50,000	*	Wil	1 +111
Park allocation	21254	32,399	56,420	18,000	12,808	01.	I fill in budg K sess
Downtown Scb. Assocation	21190	(5)	(*)	-	(\	att	y broad
Tree planting	21231	1,422	8,109	3,600	\\253	1,001	c ses
Frisbee golf	21240	i,#-		//	/// *	CC.	188
27th Street landscaping	21241	94	20		()]=		
Riverfront allocation	21247	4,890	2,498	3,600			
Signage allocation	21248	(#)	9,951	3,600	>		
Total Keno		38,711	76,978	78,800	13,061	140	*
Accrual Adjustment		(7,986)	7,428	//			
Total Adjusted Expenditures		30,725	84,406	78,800	13,061	7.75	ē.
Cash Balance, September 30		87,061	49,787	10,411		120,452	180,752



The Economic Development receives revenues and funds projects as part of the City's LB840 economic development program. This program, authorized under the Local Option Municipal Economic Development Act, allows sales tax receipts to be specifically earmarked for economic development activities. The intent of the program is to create jobs in and around Scottsbluff. Eligible businesses include those in manufacturing, interstate commerce and telecommunications; moneys may be used to provide job credits, buy land, and retain technical expertise on behalf of an eligible business.

The LB840 program is administered by the City Manager, who receives guidance and oversight from two citizen committees. The City Council retains the final authority for disbursement of funds. The LB840 program sunsets in October, 2015.

				$\overline{}$			
				Adopted	Six Month	Estimated	Approved
		Actual	Actual	Budget	Actual	Actual	Budget
		9-30-11	9-30-12	9-30-13	9-30-13	9-30-13	9-30-14
Cash Balance, October 1		2,648,413	2,912,798	3,540,298		3,582,153	4,576,388
CITY SALES TAX	41112	929,767	969,289	/930,000	510,491	1,002,450	1,012,475
RENT	46117	9/125	10,000	•	427	2	40
SALE OF ASSETS	46131		8#8	:51	-	-	~
INTEREST EARNINGS	47111	13,748	14,254	13,000	8,867	17,000	17,000
PROGRAM INCOME	48215	6,600	24,984) (4)	531,000	531,000	<u>5</u> €?
Total Available		3,607,653	3,931,325	4,483,298	1,050,358	5,132,603	5,605,863
	\(\rightarrow\)	(O)					
SUPPLIES	52111	20	() (*)	500	:58	: :	500
PUBLICATIONS	52211) ¹²⁵	87	250	16	250	250
CONTRACTUAL SERVICES	53111	132,933	124,039	130,000	54,047	130,000	130,000
BUILDING MAINTENANCE	53421	33,429	200	3,000	1,862	3,000	:¥3
ELECTRICITY	53511	3,131	3,538	5,000	7,606	10,000	•
HEATING FUEL	53521	1,316	415	10,000	5,480	10,000	
FIRE INSURANCE	53821	790	124	2,500	2,965	2,965	:*:
STRUCTURES	54311	75		767,200	120	200,000	460,000
ECONOMIC DEVELOPMENT	59111	5,000	325,721	3,000,000	128,742	200,000	3,500,000
TAX EXPENSE	59913		()	100,000	(#),	-	
Total Economic Development		176,744	454,000	4,018,450	200,718	556,215	4,090,750
Accrual Adjustment		518,111	(104,828)				
Total Adjusted Expenditures		694,855	349,172	4,018,450	200,718	556,215	4,090,750
Cash Balance, September 30		2,912,798	3,582,153	464,848		4,576,388	1,515,113
Activity to proper Colors			*				
			9-30-10	9-30-11	9-30-12	9-30-13	9-30-14
		Full - Time	:5		-50	,	*
		Part - Time	-	3.40	5#3	-	:#U

7-16-13

The Mutual Fire Organization Fund is provided for the purpose of financing operational and equipment needs for fire protection, emergency response, or training with in our joint areas of operation. There are currently fourteen separate fire agencies in Scottsbluff County comprising the inter-local Mutual Fire Organization. This funding is made available through the Nebraska Mutual Finance Assistance Act.

			1	Adopted	Six Month	Estimated	Approved
		Actual	Actual	Budget	Actual	Actual	Budget
		9-30-11	9-30-12	9-30-13	9-30-13	9-30-13	9-30-14
Cash Balance, October 1		234,234	221,969	315,468		305,804	387,504
GRANT	43105	712,500	7,27	9 2 10	5	=	(*
INTEREST EARNINGS	47111	1,184	1,191	1,100	747	1,500	1,500
MISCELLANEOUS	49111	(101,484	92,399	92,399	45,100	90,200	90,200
Total Available		1,049,402	315,559	408,967	45,847	397,504	479,204
SUPPLIES	52111	*	10,000	9#0	35	10,000	10,000 \
STRUCTURES	54311	(38,606)	727	947	-	8	:
EQUIPMENT	54411	750,000	•	-	12	#	14
CONTINGENCY	58111	98,064	2.	300,000			400,000
Total Mutual Fire Organization		809,458	10,000	300,000		10,000	410,000
Accrual Adjustment		17,975	(245)				
Total Adjusted Expenditures		827,433	9,755	300,000	5	10,000	410,000
Cash Balance, September 30		221,969	305,804	108,967		387,504	69,204
		No.	9-30-10	9-30-11	9-30-12	9-30-13	9-30-14
		Full - Time	- 3	٠	¥1	-	-
		Part - Time	3.50	:#:	±.∖	9	2

The Zoo Projects Fund was established in FY2002-2003 to provide for tracking the revenue realized from some projects at Riverside Zoo, such as the Spooktacular, and the associated expenditures used for those projects, and well as other zoo-related projects and marketing.

7-17-13

				Adopted	Six Month	Estimated	Approved
		Actual	Actual	Budget	Actual	Actual	Budget
		9-30-11	9-30-12	9-30-13	9-30-13	9-30-13	9-30-14
Cash Balance, October 1		42,334	*:	(*		#	-
PROMOTIONAL EVENTS	42721	-	3 2 3	9	×	#	
EDUCATION PROGRAMS	42722		3	9	2	=	-
OTHER ZOO REVENUES	42723	3#3	2.5%	1.7	8	=	8
DONATIONS/GIFTS	44413		÷€0		*	₩:	
INTEREST EARNINGS	47111	200	100	*	¥	-	*
ZOO SOCIETY PAYMENTS	49223		*	9	<u> </u>		
Total Available		42,334	(2)	10		=	-
DEPARTMENTAL SUPPLIES	52111	8=8	(4)		~/\ .	*	-
PROMOTIONAL SUPPLIES	52131	4	-		> // =	4	-
EDUCATION EXPENSES	52132	1.00		(/)		=	2
POSTAGE	52411				-	=	
CONTRACTUAL SERVICES	53111	41,997	(()) ~			
MARKETING & ADVERTISING	53125	-		/ 4	2	=	-
TRANSFER TO OTHER FUNDS	55911			6	η - 8	Ξ	9
CONTINGENCY	58111		(*)	-	-	=	5
TRANSFER TO GENERAL FUND		\ \ \ \ \ \ \ \ \ \ \ \ \ \ \ \ \ \ \	>	(4	*		
TOTAL MATERIALS & SERVICES	(41,997			2	¥	
Total Zoo Projects Fund	200	41,997	(#)	197		-	
Accrual Adjustment		337	; = (
Total Adjusted Expenditures		42,334	3 ₩ 3	e.	#	=	*
Cash Balance, September 30		3.€3	:52			Ħ	9
	\ <u>\</u>						
	¥	77-15-15	9-30-10	9-30-11	9-30-12	9-30-13	9-30-14
		Full - Time	(4)	- 4	2	-	-
		Part - Time		5	- 8	5	

The Debt Service Fund is used to retire the long-term debt obligations of the City. This fund is used to service general obligation and special assessment debt. The fund is supported through revenues from a dedicated property tax levy along with principal and interest payments from special assessments.

Nebraska does not have a statutory limit on a city's level of outstanding general obligation debt.



			Adopted	Six Month	Estimated	Approved
	Actual	Actual	Budget	Actual	Actual	Budget
	9-30-11	9-30-12	9-30-13	9-30-13	9-30-13	9-30-14
Cash Balance, October 1	3,145,281	3,840,017	4,287,349		4,044,820	3,919,031
Revenues	1,641,751	1,541,063	1,993,292	199,749	1,554,600	1,802,592
Total Available	4,787,032	5,381,080	6,280,641	199,749	5,599,420	5,721,623
Materials & Services	6,854	6,288	8,500	4,307	8,500	8,500
Capital Outlay	,	50,073	159,000	88,376	159,000	7.77
Transfers & Bonding/Loans	885,326	1,000,463	1,452,229	606,792	1,451,579	1,645,580
Debt Service	230,819	110,942	59,000	17,811	61,310	17,811
Other Expenditures			2,750,000	19		2,500,000
Total Debt Service - Fund 311	1,122,999	1,167,766	4,428,729	717,286	1,680,389	4,171,891
Accrual Adjustment	(175,984)	168,494				
Total Adjusted Expenditures	947,015	1,336,260	4,428,729	717,286	1,680,389	4,171,891
Cash Balance, September 30	3,840,017	4,044,820	1,851,912		3,919,031	1,549,732
	<u> </u>	(06)				
		9-30-10	9-30-11	9-30-12	9-30-13	9-30-14
	Full - Time	1	-	-	2	12
	Part - Time	55				

Description	Acct			Adopted	Six Month	Estimated	Approved
		Actual	Actual	Budget	Actual	Actual	Budget
		9-30-11	9-30-12	9-30-13	9-30-13	9-30-13	9-30-14
PROPERTY TAX—GENERAL	41111	860,310	860,164	632,992	124,938	580,000	632,992
HOMESTEAD EXEMPTION	41118	41,593	40,378	40,000	4,406	40,000	40,000
PRORATE MOTOR VEHICLE TAX	41119	4,349	4,580	4,300	1,302	4,500	4,500
STATE PROPERTY TAX CREDIT	41130	33,323	30,552		10,201	30,000	2
IN LIEU OF TAXES	45115	52,413	57,574	57,000		41,600	41,600
SALE OF ASSETS	46131	×	*	(€:		3 # 3	+
INTEREST INCOME	47111	17,062	15,393	15,000	7,596	15,500	15,500
ASSESSMENTS—PRINCIPLE PAYMENTS	48311	124,985	53,818	70,000	41,602	50,000	50,000
ASSESSMENT—INTEREST PAYMENTS	48313	33,869	17,207	15,000	9,704	18,000	18,000
MISCELLANEOUS	49111	(9)	(5,892)	0,00	: 10	200	*
BOND PROCEEDS—GENERAL OBLIGATI	49116	=			59	5 8 5	*
WARRANT PROCEEDS	49124	473,847	415,289	1,000,000	4	775,000	1,000,000
CAPITAL LEASE PROCEEDS	49624	=	52,000	159,000	(\ =	7.5	9
TRANSFER FROM PUBLIC SAFETY				^-		8.	
Total Revenues		1,641,751	1,541,063	1,993,292	199,749	1,554,600	1,802,592

Description	Acct			Adopted	Six Month	Estimated	Approved
_		Actual	Actual	Budget	Actual	Actual	Budget
		9-30-11	9-30-12	9-30-13	9-30-13	9-30-13	9-30-14
CONTRACTUAL SERVICES	53111	664	722	-	-	(j#)	3 # 3
BOND ISSUANCE COSTS	53152) 17 2	28	(4)	•	92	(¥)
LEGAL PUBLICATIONS	53161	₹ 1	7.00	8,50		-	•
ADMIN COSTS & FEES	53195	2,900	2,900	5,000	1,507	5,000	5,000
AUDIT	53311	3,290	3,360	3,500	2,800	3,500	3,500
BUILDING MAINTENANCE	53421	5		-	-	1=	-
HEATING FUEL	53521	e	376	15	-	3 ⊕	
FIRE INSURANCE	53821	-		0.00			
TOTAL MATERIALS AND SERVICES		6,854	6,288	8,500	4,307	8,500	8,500
TRANSFER TO LEASE CORP	55416	411,129	584,824	676,229	606,442	676,229	644,580
WARRANT EXPENSE	57311	473,847	415,289	775,000	127	775,000	1,000,000
BOND EXPENSE	57312	350	350	1,000	⟨ 350	350	1,000
TOTAL TRANSFERS & BONDING/LOANS		885,326	1,000,463	1,452,229	606,792	1,451,579	1,645,580
					≤ 1		
CONTINGENCY	58111	*	*:	2,750,000	/ // -	ti n i	2,750,000
PROFESSIONAL OFFICE TAX EXPENSE	59913	2	2:		\ \ \ \ \ \ \ \ \ \ \ \ \ \ \ \ \ \ \	:(* 1	
TOTAL OTHER		-		2,750,000	-		2,750,000
EQUIPMENT	54411	*	50,073	159,000	88,376	159,000	
TOTAL CAPITAL OUTLAY		2	50,073	//159,000	88,376	159,000	: <u>*</u> :
		~/~					
DEBT SERVICE—PRINCIPAL	57112	225,373	107,757	55,000	17,811	58,985	17,340
DEBT SERVICE-INTEREST	57113	5,446	3,185	4,000		2,325	471
TOTAL DEBT SERVICE		230,819	110,942	59,000	17,811	61,310	17,811
	(>				
Total Expenditures Debt Service	0	1,122,999	1,167,766	4,428,729	717,286	1,680,389	4,421,891

The TIF Projects Fund is used to track the construction and financing of Tax-Increment Financing(TIF) projects, from the planning stage through the payoff of the bond issued to finance the project. Each TIF is assigned a project number, which follows that project through all phases.

			Adopted	Six Month	Estimated	Approved
	Actual	Actual	Budget	Actual	Actual	Budget
	9-30-11	9-30-12	9-30-13	9-30-13	9-30-13	9-30-14
Cash Balance, October 1	550,323	547,940	415,807		470,993	371,803
Revenues	227,830	208,590	338,800	20,622	108,850	343,600
Total Available	778,153	756,530	754,607	20,622	579,843	715,403
Personal Services	~					
Operations & Maintenance	68,480	64,569	300,000	₩.	65,000	300,000
Capital Outlay	*	200	()	;# ?	38.	15.
Transfers	발	(a)	380	140	-	-
Debt Service	161,400	221,403	397,040	123,296	143,040	391,745
Total TIF Projects	229,880	285,972	697,040	123,296	208,040	691,745
Accrual Adjustment	333	(435)				
Total Adjusted Expenditures	230,213	285,537	697,040	123,296	208,040	691,745
Cash Balance, September 30	547,940	470,993	57,567		371,803	23,658
		5 5 5				
		9-30-10	9-30-11	9-30-12	9-30-13	9-30-14
	Full - Time		343	(#3)		-

Part - Time

M =	
1-1713	

Description	Acct	Project			Adopted	Six Month	Estimated	Approved
			Actual	Actual	Budget	Actual	Actual	Budget
			9-30-11	9-30-12	9-30-13	9-30-13	9-30-13	9-30-14
PROPERTY TAX-PV NAT BANK I	41111	31120	81,509	81,816	-			0.53
PROPERTY TAX-LINCOLN HOTEL	41111	31122	14,960	15,396	*	243	250	S#3
PROPERTY TAX-EAST PORTAL	41111	31126	25,329	18,146	10,000	2,947	15,000	15,000
PROPERTY TAX-CIRRUS HOUSE	41111	31127	18,714	10,020	10,000	121	10,000	10,000
PROPERTY TAX-AIRPORT DEVELOPMENT	41111	31216	16,307	16,783	17,000	16,489	17,000	17,000
INTEREST EARNINGS	47111		2,531	1,860	1,800	822	1,600	1,600
BOND PROCEEDS	49116		31	- 5	200,000	¥	2	200,000
WARRANT PROCEEDS	49124		68,480	64,569	100,000	- 2	65,000	100,000
TOTAL REVENUES			227,830	208,590	338,800	20,622	108,850	343,600



Description	Acct	Project			Adopted	Six Month	Estimated	Approved
***			Actual	Actual	Budget	Actual	Actual	Budget
			9-30-11	9-30-12	9-30-13	9-30-13	9-30-13	9-30-14
			00.400	0.4.500	400.000		05.000	400.000
WARRANT EXPENSE	57311		68,480	64,569	100,000	-	65,000	100,000
BOND EXPENSE	57312			- 12	200,000	-	*	200,000
TOTAL MATERIALS AND SERVICES			68,480	64,569	300,000	-	65,000	300,000
DBT SVC(PRN) TIF KNENERGY	57221	31113	21,036	22,115	23,463	23,463	23,463	24,542
DBT SVC(PRN) TIF CARR-TRUM II/TCD	57221	31119	5,435	5,887	6,567	6,567	6,567	7,020
DBT SVC(PRN) TIF PV NAT'L BANK	57221	31120	37,215	39,124	41,509	41,509	41,509	43,418
DBT SVC(PRN) TIF LINCOLN HOTEL	57221	31122	18,565	20,113	22,433	22,433	22,433	23,980
DBT SVC(PRN) TIF PV OFFICE	57221	31123	5,592	5,878	6,237	6,237	6,237	6,524
DBT SVC(PRN) TIF MUHR	57221	31125	923	970	1,029	1,029	1,029	1,077
DBT SVC(PRN) TIF EAST PORTAL	57221	31126	13,234	13,913	14,761	14,761	14,761	15,440
DBT SVC(PRN) TIF CIRRUS HOUSE	57221	31127	18,714	5,194	2.5	i e	7	8
DBT SVC(PRN) TIF AIRPORT DEVELOP.	57221	31216	=		5,000	Tes	₩.	
DBT SVC(PRN) TIF NEW PROJECTS	57221		*		250,000	\	無	250,000
DBT SVC(INT) TIF KNENERGY	57222	31113	4,234	3,101	(1,904)	1,260	1,904	644
DBT SVC(INT) TIF CARR-TRUM II/TCD	57222	31119	1,942	1,446	901	594	901	307
DBT SVC(INT) TIF PV NAT'L BANK	57222	31120	7,490	5,486	3,369)) 2,229	3,369	1,140
DBT SVC(INT) TIF LINCOLN HOTEL	57222	31122	6,633	4,941	3,080	2,031	3,080	1,049
DBT SVC(INT) TIF PV OFFICE	57222	31123	1,125	824	506	335	506	171
DBT SVC(INT) TIF MUHR	57222	31125	186	136	>> 83	55	83	28
DBT SVC(INT) TIF EAST PORTAL	57222	31126	2,663	1,951	1,198	793	1,198	405
DBT SVC(INT) TIF AIRPORT DEVELOP.	57222	31216	16,413	16,783	15,000	e3	16,000	16,000
OVERPAYMENT BACK TO COUNTY	52999		\\ \ \ \ \ \ \ \ \ \ \ \ \ \ \ \ \ \ \	73,541	343	÷.	<u> </u>	¥
TOTAL DEBT SERVICE			161,400	221,403	397,040	123,296	143,040	391,745
Total Expenditures TIF Projects		(a)	229,880	285,972	697,040	123,296	208,040	691,745

The CDBG funds are administered through the Community Development Division of the Development Services Department. The division provides grant administration services for federal, state and local grant projects. Primarily, the division prepares applications for CDBG funds to be used in the comprehensive neighborhood revitalization of our blighted neighborhoods. The department conducts all phases of grant administration from approving applications to bidding projects, monitoring construction, completing financial records, and final inspections.

The CD Division will assist with community meetings and attitude surveys to determine the projects and areas that need assistance. These projects generally fall into the categories of housing rehabilitation, neighborhood revitalization and public works. The division also administers economic development and rental rehabilitation revolving loan funds. The Nebraska Department of Economic Development monitors all CDBG activities.

				Adopted	Six Month	Estimated	Approved
	A	ctual	Actual	Budget	Actual	Actual	Budget
	9.	-30-11	9-30-12	9-30-13	9-30-13	9-30-13	9-30-14
Cash Balance, October 1		126,037	253,102	30,522		43,872	42,372
Economic Development 84-423-33		77,976	75,598	\ Z	\\ 93	180	180
Rental Rehab Loans		275	396		- 1 m	*	*
2004 Housing Rehab Grant		136,883	-))]-	~	:=
Sykes			-	4	\vee	9	4
Total Available		341,171	328,700	30,522	93	44,052	42,552
Economic Development 84-423-33		1,266	273,426))	1,400	1,680	16
Rental Rehab Loans		75		//	30	8	
2004 Housing Rehab Grant		83/746	2 T 2		. 	5	-
RLF money back to State			57. - 5	1 40	=0		
Total Grant Funds		85,012	273,426	20	1,400	1,680	-
Accrual Adjustment		3,057	11,402				
Total Adjusted Expenditures		88,069	284,828		1,400	1,680	-
	2000) M					
Cash Balance, September 30		253,102	43,872	30,522		42,372	42,552

Economic Development CDBG (84-423-33) Fund Fund 411 - Dept 411 - Project 40448

Summary M

Description	Acct			Adopted	Six Month	Estimated	Approved
		Actual	Actual	Budget	Actual	Actual	Budget
		9-30-11	9-30-12	9-30-13	9-30-13	9-30-13	9-30-14
						400	
INTEREST INCOME	47111	1,059	949	**	93	180	
GRANT	43151	-	1,200				
LOAN REPAYMT-MISCELLANEOUS	48217	76,917	73,449	=	<u> </u>	V26	28
TOTAL REVENUES		77,976	75,598	*	93	180	(#
CONTRACTUAL SERVICES	53111	ž.		2	2.	×	0=0
AUDIT	53311	1,260	1,680	-	1,400	1,680	12
RETURN BACK TO NE DEPT EC DEV.	59911	#	145,546	*			-
GRANT EXPENSE	54991	6	125,000			-	S.E.
TOTAL MATERIALS & SERVICES		1,266	272,226	<u> </u>	1,400	1,680	:(= :
TRANSFER TO GENERAL FUND	55111		1,200	-	ě	ĕ	n ₄ .
TOTAL TRANSFERS TO OTHER FUNDS		*	1,200	#		•	15.
TOTAL EXPENDITURES		1,266	273,426	1	1,400	1,680	2.00

Rental Rehabilitation Loan Reuse

Fund 411 - Dept 411 - Project 40457

Summar	M
pproved	5-17-13

Description	Acct			Adopted	Six Month	Estimated	Approved
		Actual	Actual	Budget	Actual	Actual	Budget
		9-30-11	9-30-12	9-30-13	9-30-13	9-30-13	9-30-14
PROGRAM INCOME	44132	*	#	7.5	5	-	35.
RENTAL REHAB PAYMENTS	48312	275	4:	-			
TOTAL REVENUES		275		2	2	20	50 # 5
LEGAL FEES	53211		#	-	-	•	
TOTAL OPERATIONS & MAINTENANCE		#	¥.	H	#	-	87
RENTAL REHAB-LOANS	59412	¥	8	9			
HOUSING REHAB-LOANS	59413	-	5 .			Ē	-
TOTAL CAPITAL OUTLAY			×	#	*	#	1.5
TRANSFER TO GENERAL FUND	55111	8	Ē	<u> </u>	¥	-	X.
TOTAL TRANSFERS TO OTHER FUNDS		ä	5		-		12
TOTAL EXPENDITURES		2	2		<i>₹</i> //	*	350

Description	Acct			Adopted	Six Month	Estimated	Approved
		Actual	Actual	Budget	Actual	Actual	Budget
		9-30-11	9-30-12	9-30-13	9-30-13	9-30-13	9-30-14
CDDC CDANT	40454	426 002					
CDBG GRANT	43151	136,883					
TOTAL REVENUES		136,883	¥	H.	*	-	
LEGAL PUBLICATIONS	53161	95	ŝ	-	*		
SCHOOL & CONFERENCE	53711				*		
GRANT EXPENSE	54991	83,651	*	*			
TOTAL OPERATIONS		83,746	-	2	¥	<u> </u>	
TRANSFER TO GENERAL FUND	55111	-		_	-	-	
TOTAL TRANSFERS		9.	-	*	*	₹.	
TOTAL EXPENDITURES		83,746		2		2	
		,					

The Leasing Corporation Fund is used to finance the project expenses of capital activities which require lease/purchase financing under Nebraska Statutes. The Scottsbluff City Council also serves as the Board of the Scottsbluff Leasing Corporation.

				$\mathcal{A}(\mathcal{A}(\mathcal{A}))$	\vee		
				Adopted	Six Month	Estimated	Approved
		Actual	Actual	Budget	Actual	Actual	Budget
		9-30-11	9-30-12	9-30-13	9-30-13	9-30-13	9-30-14
Cash Balance, October 1		1,860,550	7,574	7,604		7,613	7,643
DONATIONS/GIFTS	44413	44 829		-	-	<u> </u>	-
TRANSFER FROM PUBLIC SAFETY	45218	111,724	112,441	42,902	42,902	42,902	2 7
TRANSFER FROM DEBT SERVICE	45220	411,129	584,824	676,229	606,442	676,229	644,580
INTEREST EARNINGS	47111	932	32	30	16	30	30
Total Available		2,429,164	704,871	726,765	649,360	726,774	652,253
	100	(())~					
CONTRACTUAL SERVICES	53111	30	E ⊕ :		(#)	*	: **
BUILDINGS	54211	285,784	025	~	20	2	14
DEBT SERVICE - PRINCIPAL	57111	370,000	545,000	575,000	575,000	575,000	510,000
DEBT SERVICE - INTEREST	57/113	152,853	152,265	144,131	74,344	144,131	134,580
BOND EXPENSE	57312	1,612,841	0,6,		(*i)		
Total Leasing Corporation	7	2,421,508	697,265	719,131	649,344	719,131	644,580
Accrual Adjustment		82	(7)				
Total Adjusted Expenditures		2,421,590	697,258	719,131	649,344	719,131	644,580
Cash Balance, September 30		7,574	7,613	7,634		7,643	7,673
			(E				
			9-30-10	9-30-11	9-30-12	9-30-13	9-30-14
		Full - Time	(*)	190			
		Part - Time	::=:		-		-



Mission Statement

The Environmental Services Department is committed to providing the best possible service to all citizens and the regional community through responsible trash and recycling collections. Guided by the citizen participation, this endeavor will strive to efficiently enhance the living environment and quality of life. We will effectively respond to constituent needs and efficiently deliver services to the community, continue and expand intergovernmental cooperation to bring economies of scale and reduce operational costs.

The Environmental Services Fund provides for the operations, maintenance and capital expenditures of the Environmental Services Department. The Environmental Services Department provides specific services including: once per week solid waste and yard waste collection to all residential customers; once per week to seven times per week collection for commercial, industrial and institutional customers; special pickups for items which will not fit in the normal containers; construction containers from 1.5 cubic yards to 40 cubic yards; compactor containers from 20 cubic yards to 40 cubic yards; repair and replacement of solid waste containers; additional solid waste and yard waste collections on an individual basis; and a staffed tree dump /yard waste/appliance recycling depot.

The Department also offers residential and commercial recycling programs, including curbside and alley collection, staffed drop-off, processing, liaison with markets, and community education to the region.

				Adopted	Six Month	Estimated	Approved
		Actual	Actual	Budget	Actual	Actual	Budget
		9-30-11	9-30-12	9-30-13	9-30-13	9-30-13	9-30-14
Cash Balance, October 1		199,100	454,347	457,659		510,064	501,646
Revenues		2,046,236	2,222,495	2,197,416	1,065,346	2,151,500	2,253,150
Total Available		2,245,336	2,676,842	2,655,075	1,065,346	2,661,564	2,754,796
Personal Services		908,086	957,692	1,072,266	527,489	1,060,336	1,094,631
Operations & Maintenance		816,783	804,703	873,690	388,527	813,877	875,639
Capital Outlay		185,824	294,939	230,000		230,000	550,000
Transfers		56,287	55,949	57,205	27,740	55,705	55,500
Debt Service		w.	:##:	2	#	7 = :	
CONTINGENCY	58111		*	9	- 4	7=	
Total Environmental Services -	Fund 621	1,966,980	2,113,283	2,233,161	943,756	2,159,918	2,575,770
Accrual Adjustment		(175,991)	53,495				
Total Adjusted Expenditures		1,790,989	2,166,778	2,233,161	943,756	2,159,918	2,575,770
Cash Balance, September 30		454,347	510,064	421,914		501,646	179,026
		281	38 3				
			9-30-10	9-30-11	9-30-12	9-30-13	9-30-14
		Full - Time	14	14	14	14	14
		Part - Time	•	4	-	-	-

Description	Acct			Adopted	Six Month	Estimated	Approved
		Actual	Actual	Budget	Actual	Actual	Budget
		9-30-11	9-30-12	9-30-13	9-30-13	9-30-13	9-30-14
SALES & SERVICE	46111	1,931,555	1,996,711	2,067,416	1,026,083	2,065,000	2,168,250
SALE OF TAXABLE ASSETS	46121	1,420	-	*		:=0	15
SALE OF ASSETS	46131	-	4,181	(4)	46	=	(1)
CONPACTER/DUMPSTER LEASE	46211	,=),	43	-	20	2	7#
YARD WASTE CONTAINER SALES	46311	12,002	11,348	10,000	1,200	8,500	8,500
RECYCLING SERVICE CHARGE	46321	36,446	36,775	40,000	19,447	40,000	40,000
SALE OF RECYCLED MATERIAL	46322	62,736	64,680	79,000	16,308	35,000	35,000
MONITOR RECYCLING FEE	46323	383	(73)	-	1,054	1,100	+0
INTEREST EARNINGS	47111	1,694	1,777	1,000	796	1,400	1,400
MISCELLANEOUS	49111		332	3,000	458	500	-
INSURANCE CLAIMS	49117	-	9,212	340	*	.*	+
PROCEEDS FROM LITIGATION	49118	-	97,509	-	¥	(2)	
TOTAL REVENUES		2,046,236	2,222,495	2,197,416	1,065,346	2,151,500	2,253,150

Description	Acct	Actual	Actual	Adopted Budget	Six Month Actual	Estimated Actual	Approved Budget
		9-30-11	9-30-12	9-30-13	9-30-13	9-30-13	9-30-14
REGULAR SALARIES	51111	646,123	667,679	729,334	353,372	715,000	737,566
OVERTIME SALARIES	51121	10,176	10,527	9,000	3,055	9,000	11,096
PARTTIME SALARIES			20	14		•	4,712
RETIREMENT	51221	22,249	22,523	30,012	15,382	30,010	32,118
HEALTH INSURANCE	51231	152,829	174,933	214,270	100,101	214,300	217,558
LIFE INSURANCE	51241	1,111	1,136	1,759	551	1,750	1,732
SOCIAL SECURITY	51251	47,340	48,636	56,483	25,672	56,485	57,633
WORKERS COMPENSATION	51261	28,258	29,343	28,258	29,356	30,641	30,641
UNEMPLOYMENT COMPENSATION	51271	7. 4 2	2,915	3,150	9	3,150	1,575
TOTAL PERSONAL SERVICES		908,086	957,692	1,072,266	527,489	1,060,336	1,094,631
DEPARTMENTAL SUPPLIES	52111	57,237	65,853	79,000	49,737	65,788	78,560
UNIFORMS & CLOTHING	52181	1,069	1,564	1,400	482	1,482	1,500
MEMBERSHIPS	52311	292	123	300	142	300	300
POSTAGE	52411	4,978	5,394	5,000	2,775	5,000	5,000
GASOLINE	52511	92,409	101,047	99,340	33,213	100,000	103,080
OTHER FUEL	52521	8,413	1,576	8,000	8,044	18,227	8,000
MISCELLANEOUS	52999	0,110	.,	\$	(_ [2]	=	9
CONTRACTUAL SERVICES	53111	28,059	14,921	25,000	8,039	13,000	25,000
LEGAL PUBLICATIONS	53161	2,800	8,753	2,500	3,729	2,000	2,500
DISPOSAL FEES	53193	472,275	470,975	540,000	207,284	470,000	525,000
POST CLOSURE CARE	53194	1,790	2,358	5,000	201,201	5,000	5,000
	53194	1,780	2,000	3,400	> "=	0,000	- 0,000
ADMIN COSTS & FEES	53211		894		3.50		577
LEGAL FEES		4 700	4,800	4,800	4,000	4,800	4,000
AUDIT	53311	4,700		1,000	1,193	2,200	3,000
BUILDING MAINTENANCE	53421	3,059	2,473	1,000	1,193	1,418	1,500
ELECTRICAL MAINTENANCE	53431	00 100			25,479	30,948	30,000
EQUIPMENT MAINTENANCE	53441	32,182	28,377	19,000	•	60,000	50,000
VEHICLE MAINTENANCE	53451	74,221	67,234	50,000	17,967		11,440
ELECTRICITY	53511	8,953	10,135	10,440	4,232	10,440	
HEATING FUEL	53521		2,008	3,605	3,870	3,605	2,090
TELEPHONE	53561	1,427	1,827	1,700	731	1,700	1,700
SCHOOL & CONFERENCE	53711	70	700	(表)	3.75	3	
BONDING	53811	*	.∺ 	(9)			r 704
FIRE INSURANCE	53821	4,420	3,685	4,420	5,704	5,704	5,704
LIABILITY INSURANCE	53831	5,138	4,915	5,138	4,520	4,520	4,520
VEHICLE INSURANCE	53841	8,047	5,058	8,047	5,968	6,105	6,105
IRRIGATION TAX TOTAL MATERIALS & SERVICES	59212	1,640 816,783	804,703	873,690	388,527	1,640 813,877	1,640 875,639
TOTAL MATERIALS & SERVISES		010,700	55 1,1 55	0.0,000	,	,	·
SMALL CAPITAL	54111		2	**	=	9	:#0
STRUCTURES	54311	9	11,249		-	No see	34) 2000-000
EQUIPMENT	54411	185,824	283,690	230,000		230,000	550,000
TOTAL CAPITAL OUTLAY		185,824	294,939	230,000	Ē	230,000	550,000
TRANSFER OUT 125 PLAN	55413	205	205	205	7	205	-
TRANSFER TO GENERAL FUND	55111	54,000	54,000	54,000	27,000	54,000	54,000
TRANSFER TO GIS SERVICES FUND	55418	2,082	1,744	3,000	740	1,500	1,500
TOTAL TRANSFERS		56,287	55,949	57,205	27,740	55,705	55,500
DEBT SERVICE - Princ	57112	2	; =0	200	#:		-
DEBT SERVICE - Int	57113		40	· **		*	
TOTAL DEBT SERVICE		2	220	7 4 8	*	B	(≝
Expenditures		1,966,980	2,113,283	2,233,161	943,756	2,159,918	2,575,770

7-16-13

The Wastewater Fund supports the operation of the Wastewater Department which is responsible for the management and supervision of the City's waste flows, infrastructure and equipment. The Wastewater Department operates and maintains a 2.5 MGD activated sludge, aerated lagoon treatment system. Preventative equipment maintenance is performed by staff on more than 300 items to keep the equipment and treatment process at maximum efficiency.

In House Laboratory - Our employees perform sample analysis and process control in our in-house laboratory. An average of 600 samples are collected each month at various points in the treatment process to accurately examine the effectiveness of treatment and make necessary changes to the process as the analysis dictates. Our Plant staff handle analysis, reporting the other regulatory requirements associated with the City's National Pollutant Discharge Elimination System Permit.

Sludge and Biosolids Processing – Our treatment involves an extensive sludge process using a polymer feed system, activated sludge tanks, belt filter press and pumps. Sludge is separated from the treatment process, aerated, pressed, treated and dewatered to produce cake solids. Cake solids are transported to an asphalt pad for drying and curing. Solids are turned several times and mixed with amendments during the drying process. 200 Tons of compost are processed on an annual basis. This compost operation requires a separate permit based on EPA 503 regulations which is managed by our Wastewater Department.

Collection System – The Wastewater Department is responsible for approximately 90 miles of sanitary sewer lines and 1,815 manholes. An extensive sewer collection system cleaning and jetting maintenance program is being established for the FY2005/06 budget to begin jetting and cameraing the entire collection system. In addition, the Department will locate, uncover and raise manholes to be accessible at all times. In 2005, this Department established and is enforcing requirements of a Fats, Oils and Grease Program to assist in maintaining our collection system.

The Wastewater Fund supports the operations of the Stormwater Collection System by placing revenue in a special fund to support Stormwater. Additionally, the Wastewater staff are involved with cleaning stormwater lines and permit requirements.

The Wastewater Fund supports the City's Geographic Information Systems (GIS) Department which provides valuable mapping and data collection for the Wastewater facilities and collection system.

				Adopted	Six Month	Estimated	Approved
		Actual	Actual	Budget	Actual	Actual	Budget
		9-30-11	9-30-12	9-30-13	9-30-13	9-30-13	9-30-14
Cash Balance, October 1		1,908,588	1,900,921	2,189,487		2,277,989	2,049,098
Revenues		2,820,050	2,700,319	2,756,825	1,274,812	2,823,656	2,763,988
Total Available		4,728,638	4,601,240	4,946,312	1,274,812	5,101,645	4,813,086
Personal Services		722,853	723,833	795,741	380,112	795,741	845,432
Operations & Maintenance		487,108	449,617	940,863	263,178	696,157	551,369
Capital Outlay		546,861	253,488	962,000	458,172	773,058	1,128,000
Transfers		167,282	226,944	144,200	70,740	141,700	141,500
Debt Service		690,273	645,891	645,891	322,946	645,891	645,891
CONTINGENCY	58111	76,502	2	100,000	•	2	100,000
Total Wastewater Fund 631		2,690,879	2,299,773	3,588,695	1,495,148	3,052,547	3,412,192
Accrual Adjustment		136,838	23,478				
Total Adjusted Expenditures		2,827,717	2,323,251	3,588,695	1,495,148	3,052,547	3,412,192
Cash Balance, September 30		1,900,921	2,277,989	1,357,617		2,049,098	1,400,894

	9-30-10	9-30-11	9-30-12	9-30-13	9-30-14
Full - Time	9	9	9	9	9
Part - Time	н.	-	=	-	3

Description	Acct			Adopted	Six Month	Estimated	Approved
		Actual	Actual	Budget	Actual	Actual	Budget
		9-30-11	9-30-12	9-30-13	9-30-13	9-30-13	9-30-14
PERMITS	42117	150	210	90	130	200	200
CONNECTION CHARGES	42122	33,780	25,685	7,000	2,634	7,000	7,000
SALES & SERVICE	46111	2,629,600	2,625,948	2,708,488	1,244,765	2,708,488	2,708,488
RENT	46117	300	300	300	300	300	300
UTILITY PENALTIES	46118	40,932	36,064	30,000	20,007	38,000	38,000
SALE OF ASSETS	46131	3,000	122	160	-	:::	:=
INTEREST EARNINGS	47111	10,455	8,985	10,947	4,752	10,000	10,000
MISCELLANEOUS	49111	6,013	3,005		2,224	59,668	<u> </u>
STATE REVOLVING LOAN FUND	49671	95,820	*	; • 9	:#4 :**	±=5	
TOTAL REVENUES		2.820.050	2,700,319	2,756,825	1,274,812	2,823,656	2,763,988



Description	Acct			Adopted	Six Month	Estimated	Approved
		Actual	Actual	Budget	Actual	Actual .	Budget
		9-30-11	9-30-12	9-30-13	9-30-13	9-30-13	9-30-14
REGULAR SALARIES	51111	511,860	508,107	558,407	265,546	558,407	593,189
	51121	4,585	4,315	6,000	2,632	6,000	2,096
OVERTIME SALARIES PARTTIME SALARIES	31121	4,000	4,515	0,000	2,002	0,000	10,712
RETIREMENT	51221	16,666	16,715	21,644	9,520	21,644	22,983
HEALTH INSURANCE	51231	144,949	147,738	156,488	75,961	156,488	160,927
LIFE INSURANCE	51241	843	833	1,302	416	1,302	1,276
SOCIAL SECURITY	51251	37,252	36,991	43,177	19,375	43,177	46,359
WORKERS COMPENSATION	51261	6,698	7,283	6,698	6,662	6,698	6,877
UNEMPLOYMENT COMPENSATION	51271	-	1,851	2,025		2,025	1,013
TOTAL PERSONAL SERVICES		722,853	723,833	795,741	380,112	795,741	845,432
DEPARTMENTAL SUPPLIES	52111	34,082	36,001	61,000	21,504	61,000	55,000
UNIFORMS & CLOTHING	52111	1,391	1,883	2,000	1,404	2,000	2,000
MEMBERSHIPS	52311	2,529	1,532	1,395	280	1,395	1,400
POSTAGE	52411	3,787	4,398	4,400	1,938	4,500	4,600
GASOLINE	52511	8,643	9,223	9,290	4,598	9,315	9,410
OTHER FUEL	52521	11,304	10,913	12,150	5,176	13,500	15,000
CHEMICALS	52611	29,617	27,590	29,000	10,396	33,800	33,800
INSURED REPAIRS/REPLACE	52931		-		9	<u>~</u>	A .
MISCELLANEOUS	52999	- 3	54		-		\\
CONTRACTUAL SERVICES	53111	23,924	12,601	457,000	59,385	217,000	53,500
CONTRACT OPERATOR EXPEN	53112	1.4	9	98	*	17	11
CONSULTING SERVICES	53121	2.0	9	9			
LEGAL PUBLICATIONS	53161	96	358	200	121	350	350
ADMIN COSTS & FEES	53195	31,144	27,693	24,751	12,749	24,751	21,72
LEGAL FEES	53211	9		1,000		1,000	/ 1,00
AUDIT	53311	5,125	3,600	3,600	3,000	3,000	3,60
BUILDING MAINTENANCE	53421	2,088	1,042	1,00þ (658	1,000	1,00
ELECTRICAL MAINTENANCE	53431	667	699	3,500	288	3,500	3,50
EQUIPMENT MAINTENANCE	53441	62,931	68,183	47,125	17,204	47,125	47,12
VEHICLE MAINTENANCE	53451	3,385	3,581	4,000	2,840	9,000	4,000
FACILITY REPAIRS	53461	40,590	14/100	<u> </u>			1,00
CLAIMS - SEWER BACKUP	53466	(2)	12,233	2,000	643	9,225	10,00
ELECTRICITY	53511	9,896	9,272	11,545	6,104	11,545	10,46
HEATING FUEL	53521	1,191	622	1,190	449	1,190	1,19
PUMPING POWER	53531	163,243	166,835	190,889	74,471	180,182	188,29
TELEPHONE	53561	1,665	(286)	1,900 560	706 475	1,900 860	1,90
CELLULAR PHONE	53571	283	689	700	387	700	70
RENT-LAND	53611 53711	2,399	3.054	4,500	970	3,100	4,50
SCHOOL & CONFERENCES BUSINESS TRAVEL	53721	2,399	3,034	4,000	310	3,100	4,00
BONDING	53811	1.1		-			
FIRE INSURANCE	53821	35,380	21,007	21,007	29,005	29,005	29,00
LIABILITY INSURANCE	53831	4,450	3,797	3,797	3,754	3,754	3,75
VEHICLE INSURANCE	53841	4,623	3,364	3,364	4,460	4,460	4,46
LICENSE/PERMITS	59211	2,326	3,301	3,000	213	3,000	3,50
COLLECTION SYSTEM REPAIR-60015	53461	2,020	5,001	35,000		15,000	35,00
TOTAL MATERIALS & SERVICES		487,108	449,617	940,863	263,178	696,157	551,36
ENGINEERING/DESIGN	54212		97,409	128,000	17,530	34,000	9,00
STRUCTURES	54311	150	156,079	521,000	257,110	521,000	89,00
EQUIPMENT	54411	546,861	130,079	313,000	183,532	218,058	1,030,00
TOTAL CAPITAL OUTLAY	UTTI	546,861	253,488	962,000	458,172	773,058	1,128,00
TRANSFER OUT 405 DLAC	EF 110	000	000	000		200	
TRANSFER OUT 125 PLAN	55413	200	200	200	27 000	200 54 000	54.00
TRANSFER TO GENERAL FUND	55111	54,000	54,000 37,744	54,000	27,000	54,000 37,500	54,00 37.50
TRANSFER TO GIS SERVICES FUND	55418	38,082	37,744	40,000 50,000	18,740	37,500 50,000	37,50 50,00
TRANSFER TO STORMWATER FUND TOTAL TRANSFERS	55661	75,000 167,282	135,000 226,944	50,000 144,200	25,000 70,740	50,000 141,700	141,50
			pa	E40 E10	070 007	E40 546	FEF 0-
DEBT SERVICE - Princ	57112	561,955	531,490	543,519	270,237	543,519	555,85
DEBT SERVICE - Int TOTAL DEBT SERVICE	57113	128,318 690,273	114,401 645,891	102,372 645,891	52,709 322,946	102,372 645,891	90,03
Total Expenditures		2,614,377	2,299,773	3,488,695	1,495,148	3,052,547	3,312,19



The Water Fund supports the operations of the Water Department which is responsible for the management and supervision of both the City and Airport public water supplies and infrastructure. The Water Department is charged with adhering to the Nebraska Department of Health and Human Services Regulations Governing Public Water Systems, Title 179.

Water Wells and Storage Towers – The employees of the Water Department handle the control, maintenance, operation and daily monitoring of 12 public water wells equipped with chemical injection of Sodium Hypochlorite for system disinfection. The combined pumping capacity for the City's system is 14,100 GPM and the Airport system is 750 GPM. Five storage towers are also supported by this fund which are checked and maintained daily. The combined storage for the City is 2,550,000 gallons of water and the Airport is 200,000 gallons.

Infrastructure – Our employees maintain over 100 miles of water main, 740 fire hydrants, 1,200 main valves and 6,200 service lines with curb boxes (property shut-off valves) that make up the distribution system. Our maintenance crew repairs water mains, fire hydrants, valves, water service lines, curb boxes and installs new water service for customers.

Diggers Hotline (One-call) Locates – The Water Department handles responding to an average of 600 diggers hotline locates each month. State law requires that everyone call for locates before any digging takes place. Each utility is responsible for responding to these locates and marking where their lines are in the specific area. We locate water, sewer and stormwater utilities for the City.

Water Meters – The water fund supports the purchase of water meters used to chart water use for billing purposes. There are 6,170 meters in the system which we are responsible to maintain and repair. Our employees rebuild the water meters that are changed out to prepare for future use. This is done by sandblasting, painting, rebuilding and testing for accuracy. The budget for FY2005/06 includes funds for purchasing radio read units for our meters. Eventually readings will be gathered remotely by passing by locations rather than stopping at each of them. Meter Reading – We have one full time meter reader that continually walks the entire City gathering readings from all meters for utility customer billing. Our reader works hand-in-hand with MIS to provide the readings they need for each billing cycle.

The Water Fund supports the operations of the Stormwater Collection System by placing revenue in a special fund to support Stormwater. The Water Fund also supports the City's Geographic Information System (GIS) Department which provides valuable mapping and data collection for the Water system.

		27	5	Adopted	Six Month	Estimated	Approved
		ctual	Actual	Budget	Actual	Actual	Budget
	(9	30-11	9-30-12	9-30-13	9-30-13	9-30-13	9-30-14
Cash Balance, October 1		939,329	1,116,239	863,332		1,130,579	1,344,741
Revenues		577,488	2,021,786	1,718,779	857,979	1,817,534	1,839,992
Total Available	2,	516,817	3,138,025	2,582,111	857,979	2,948,113	3,184,733
Personal Services		631,915	627,245	726,198	351,471	726,198	760,812
Operations & Maintenance		531,011	575,276	673,293	348,634	729,615	623,234
Capital Outlay	~	65,224	679,897	577,000	25,909	67,909	896,000
Transfers		80,232	79,894	82,150	39,740	79,650	77,000
CONTINGENCY	58111	2.00		100,000	Ξ.		100,000
Total Water - Fund 641	1,	308,382	1,962,312	2,158,641	765,754	1,603,372	2,457,046
Accrual Adjustment		92,196	45,134				
Total Adjusted Expenditures	1,	400,578	2,007,446	2,158,641	765,754	1,603,372	2,457,046
Cash Balance, September 30	1,	116,239	1,130,579	423,470		1,344,741	727,687
		-	(2)				
		With Money	9-30-10	9-30-11	9-30-12	9-30-13	9-30-14
	Fu	III - Time	8	8	7	7	7
	Pa	rt - Time	1	1	1	1	1

Description	Acct			Adopted	Six Month	Estlmated	Approved
-		Actual	Actual	Budget	Actual	Actual	Budget
		9-30-11	9-30-12	9-30-13	9-30-13	9-30-13	9-30-14

PERMITS	42117	288	512	200	288	288	200
SALES & SERVICE	46111	1,519,669	1,944,610	1,669,146	814,000	1,693,593	1,781,472
WATER MAINS	46114	5,968	9,317	4,000	1,226	4,000	4,000
METERS & REMOTES	46115	2,668	5,867	2,500	1,684	2,500	2,500
RENT	46117	14,790	17,415	15,000	9,198	18,096	18,096
UTILITY PENALTIES	46118	22,672	26,452	20,000	13,713	22,000	22,000
BAD DEBT COLLECTIONS	46314	4,559	12,250	4,000	3,707	5,000	5,000
INTEREST EARNINGS	47111	4,848	4,032	3,933	2,706	3,933	6,724
MISCELLANEOUS	49111	1,596	1,331	(#)	9,857	66,524	
DAMAGE REIMBURSEMENT	49227	430	*	(#)	1,600	1,600	
TOTAL REVENUES		1,577,488	2,021,786	1,718,779	857,979	1,817,534	1,839,992

7-16-13

Description	Acct			Adopted	SIx Month		Approved
		Actual	Actual	Budget	Actual	Actual	Budget
		9-30-11	9-30-12	9-30-13	9-30-13	9-30-13	9-30-14
DECULAR CALABIES	51111	437,221	434,888	484,100	228,715	484,100	499,910
REGULAR SALARIES	51111	6,089	6,790	10,500	2,699	10,500	12,596
OVERTIME SALARIES	51121	28,196	29,875	25,140	14,233	25,140	29,852
PART-TIME SALARIES		14,973	15,885	22,744	10,501	22,744	25,031
RETIREMENT	51221	98,105	91,042	129,196	62,983	129,196	133,775
HEALTH INSURANCE	51231 51241	698	690	1,087	345	1,087	1,060
LIFE INSURANCE			34,712	39,760	18,096	39,760	41,490
SOCIAL SECURITY	51251	34,537	•		13,899	12,096	16,311
WORKERS COMPENSATION	51261	12,096	11,583 1,780	12,096 1,575	13,099	1,575	787
UNEMPLOYMENT COMPENSATION TOTAL PERSONAL SERVICES	51271	631,915	627,245	726,198	351,471	726,198	760,812
		,		·			
DEPARTMENTAL SUPPLIES	52111	102,072	70,479	95,000	79,352	95,000	100,000
METERS	52116	84,954	89,281	89,500	85,776	85,776	100,000
SAMPLES	52117	13,068	22,101	25,584	3,540	15,829	18,700
UNIFORMS & CLOTHING	52181	2,768	3,175	3,100	2,721	2,925	3,100
PUBLICATIONS	52211		(.5)			=	(2
MEMBERSHIPS	52311	2,514	1,697	1,470	280	1,490	1,500
POSTAGE	52411	7,879	10,099	10,500	3,301	9,600	10,500
GASOLINE	52511	17,970	19,759	19,320	7,589	19,320	20,155
OTHER FUEL	52521	2,792	3,602	3,000	984	3,500	3,500
CHEMICALS	52611	50,445	69,532	55,000	13,002	55,000	60,000
INSURED REPAIR/REPLACE	52931	5,182	(94)) .
CONTRACTUAL SERVICES	53111	35,872	61,863	133,500	57,556	205,654	51,600
CONSULTING SERVICES	53121		119-1		1//	✓	- 1
BANK FEES	53151	9,481	11,613	11,500	4,884	11,500	11,500
LEGAL PUBLICATIONS	53161	117	75	150	116	116	150
LEGAL FEES	53211		7000	2,000		(#1)	2,000
AUDIT	53311	4,465	A,560	4,560	3,800	3,800	4,500
BUILDING MAINTENANCE	53421	1,038	260	2,000	5,000	500	2,000
ELECTRICAL MAINTENANCE	53431	195	1,692	2,000	-	1,000	2,000
EQUIPMENT MAINTENANCE	53441	15,151	17,418	38,125	9,520	29,000	29,000
VEHICLE MAINTENANCE	53451	2,322	2,113	4,000	857	2,300	4,000
	53461	2,819		2,000	-	500	5,000
FACILITY REPAIRS	53511	25,454	20,118	29,690	964	5,000	5,000
ELECTRICITY	53521	25,404	1,928	2,035	1,111	2,035	2,03
HEATING FUEL	53531		130,851	106,500	40,389	141,319	147,680
PUMPING POWER		101,949	•		529	1,700	1,700
TELEPHONE	53561	1,381	1,613	1,700	334	1,200	1,200
CELLULAR PHONE	53571) 695	1,078	850			
RENT-LAND	53611	319	351	351	254	387	400
RENT-MACHINES	53631	876		500	4 000	500	500
SCHOOL & CONFERENCES	53711	2,522	4,021	3,500	1,260	3,500	3,500
BONDING	53811	*	*	155	(*)	47.005	47.00
FIRE INSURANCE	53821	20,975	12,990	12,990	17,605	17,605	17,60
LIABILITY INSURANCE	53831	9,959	8,872	8,872	10,370	10,370	10,370
VEHICLE INSURANCE	53841	3,386	2,371	2,371	2,414	2,414	2,414
LICENSE/PERMITS	59211	332	1,739	1,600	126	750	1,600
SALES & USE TAXES	59214	25	25	25	249.624	729,615	623,234
TOTAL MATERIALS & SERVICES		531,011	575,276	673,293	348,634	729,010	025,25
ENGINEERING/DESIGN	54212	27,867	49,026	217,000		32,000	185,000
STRUCTURES	54311	8	599,744	300,000	828	340	681,000
EQUIPMENT	54411	37,357	31,127	60,000	25,909	35,909	30,000
TOTAL CAPITAL OUTLAY		65,224	679,897	577,000	25,909	67,909	896,000
TRANSFER OUT 126 PLAN	55413	150	150	150	(#E	150	3
TRANSFER TO GENERAL FUND	55111	42,000	42,000	42,000	21,000	42,000	42,00
	55418	38,082	37,744	40,000	18,740	37,500	35,000
TRANSFERS TO GIS SERVICES	55661	30,002	VI 17	40,000	10,740	3.,000	- 51400
TRANSFER TO STORMWATER TOTAL TRANSFERS	33001	80,232	79,894	82,150	39,740	79,650	77,000
TOTAL MARKETER		00,202	. 0,00 1	,	11	,	
Total Water Fund Expenditure	•••	1,308,382	1,962,312	2,058,641	765,754	1,603,372	2,357,04

M 7-17-13

The Electric Fund is an enterprise fund provided for the operation of the City-owned electrical distribution infrastructure. The City leases this infrastructure to the Nebraska Public Power District (NPPD) in exchang for a quarterly lease payment. NPPD provides all services relating to electrical power production distribution and customer service in Scottsbluff.

Adopted Six Mont

				Adopted	Six Month	Estimated	Approved
		Actual	Actual	Budget	Actual	Actual	Budget
		9-30-11	9-30-12	9-30-13	9-30-13	9-30-13	9-30-14
Cash Balance, October 1		1,570,422	1,542,756	1,572,756		1,573,515	1,342,452
LEASE PAYMENTS	46112	(2,106,518	2,383,195	2,525,000	1,426,468	2,591,600	2,708,220
INTEREST EARNINGS FROM GIS	47111	(8,326	6,977	7,500	2,958	6,000	6,000
INTEREST EARNINGS	47111	8,216	6,673	15,000	3,329	7,000	7,000
LOAN REPAYMENT-MISC	48217	30,000	30,000	30,000	15,000	30,000	30,000
Total Available		3,723,482	3,969,601	4,150,256	1,447,755	4,208,115	4,093,672
DEPARTMENT SUPPLIES	52111	-	-	1,000	-	-	1,000
TRANSFER TO GENERAL FUND	55111	2,179,785	2,397,458	2,797,500	1,700,531	2,865,663	2,708,220
CONTINGENCY	58111		_	750,000	-		750,000
Total Electric Fund		2,179,785	2,397,458	3,548,500	1,700,531	2,865,663	3,459,220
Accrual Adjustment		941	(1,372)				
Total Adjusted Expenditures		2,180,726	2,396,086	3,548,500	1,700,531	2,865,663	3,459,220
Cash Balance, September 30		1,542,756	1,573,515	601,756		1,342,452	634,452
		#					
		Bully for the	9-30-10	9-30-11	9-30-12	9-30-13	9-30-14
		Full - Time	7:	(*	-	3	4
		Part - Time		5 0 2			

1-16-13

The Stormwater Fund is operated and staffed by the Wastewater Department and receives budgetary transfers from the Wastewater and Water Funds. This fund was newly created in FY 96/97 to detail the City's financial commitment to maintaining and improving its stormwater collection system, including the Scottsbluff Drain. In June 2005, the City has received a permit for stormwater discharge. Over the next few years, we will determine through sampling and other requirements of this permit, if the potential exists that our stormwater discharge will require treatment in the future. This fund is established to fund those costs if necessary. We are working with other communities and leaders to allow communities to create a utility to begin charging directly for stormwater in the future. The restricted cash balance is money set aside for the Scottsbluff Drain improvements.

				Adopted	Six Month	Estimated	Approved
		Actual	Actual	Budget	Actual	Actual	Budget
		9-30-11	9-30-12	9-30-13	9-30-13	9-30-13	9-30-14
Cash Balance, October 1		328,137	381,604	404,342		522,333	428,014
PERMITS	42117	1,600	2,500	2,000	400	2,000	2,000
GRANT - STATE	43105	30,417	22,930	22,930	22,930	22,930	22,930
TRANSFER FROM SEWER	45117	75,000	135,000	50,000	25,000	50,000	50,000
STORMWATER SURCHARGE	46120		12,898	17,400	8,538	17,400	17,400
INTEREST EARNINGS	47111	1,979	2,026	1,200	1,154	2,000	2,000
MISCELLANEOUS	49111	-	1,569	35,000	1/31	76,474	5,000
Total Available		437,133	558,527	532,872	58,022	693,137	527,344
				_ ()</td <td></td> <td></td> <td></td>			
DEPARTMENTAL SUPPLIES	52111	7,881	7,303	17,000	2,019	19,000	22,000
SAMPLES	52117	**	((12)	4,900		1,000	4,900
UNIFORMS & CLOTHING	52181	-	(\ =))884	92	250	884
MEMBERSHIPS	52311	(2)	35		35	35	35
POSTAGE	52411	58) 16	700	-	25	700
GASOLINE	52511	1,543	1,311	2,000	114	1,000	1,000
CONTRACTUAL SERVICES	53111	36,755	13,701	161,625	48,547	185,377	48,125
CONSULTING SERVICES	53121			2,500	152	500	2,500
LEGAL FEES	53211	2,575	1,238	3,000	()	1,000	3,000
EQUIPMENT MAINTENANCE	53441	(// V	-	1,000	:#0	180	1,000
VEHICLE MAINTENANCE	53451	83	24	700	390	16	700
COLLECTION REPAIR SYSTEM	53461		- 2	15,000	3,488	3,488	15,000
TELEPHONE	53561	105	457	500	192	500	500
RENT	5361/1	625	715	515	530	530	750
SCHOOL & CONFERENCES	53711	2,451	2,659	5,000	422	1,500	5,000
VEHICLE INSURANCE	538541	· ·	328	328	350	350	350
CONTINGENCY	58111	(64)		30,000	:::		30,000
TOTAL MATERIALS & SERVICES		52,076	27,787	245,687	55,789	214,555	136,444
ENGINEERING/DESIGN	54212	-	4,250	10,000		5,500	5,000
STRUCTURE	54311			67,000		45,068	45,000
TOTAL CAPITAL OUTLAY		255	4,250	77,000	Carl	50,568	50,000
Total Stormwater Expenditures		52,076	32,037	322,687	55,789	265,123	186,444
Accrual Adjustment		3,453	4,157	•	•		
Total Adjusted Expenditures		55,529	36,194	322,687	55,789	265,123	186,444
Restricted Cash Balance, September 30		- 41	*	150,000		.,#.	200,000
Cash Balance, September 30		381,604	522,333	60,185		428,014	140,900
		2					
		E 2.	9-30-10	9-30-11	9-30-12	9-30-13	9-30-14
		Full - Time	1	1	1	1	1
		Part - Time	- 4	12	4		100

Summary

The GIS Services Division is responsible for the implementation of a Geographic Information System. Funding is provided by other city departments. These departments, primarily Water, Water Reclamation, Transportation, Development Services, and Environmental Services, benefit greatly from the services of the GIS Division when they integrate GIS information into their daily work flow and increase their efficiency in accomplishing departmental objectives.

The City GIS is an enterprise GIS, accessible and usable by many users simultaneously. This deployment allows the GIS to serve the City's aerial imagery and other GIS data efficiently across the computer network for departmental use. This data has been useful for a variety of purposes. It was utilized to generate a ground elevation surface for storm water and flood mapping. It also led to the recent development of an impervious surfaces data set, as well as the measurement of tree canopy coverage across the city. The City GIS utilizes the data integrity functions of the GIS to administer the City Zoning data and the City Corporate Limits, as well as to manage over 100 various datasets.

The primary goals for 2008-2009 consist mainly of data development. Building off the relatively recent aerial imagery and elevation data acquisition, a number of datasets are now able to be updated from the original 1998 data sets. In addition, new data sets are capable of being generated, increasing the value of GIS services. A new handheld GPS unit will be deployed and utilized by both the GIS division and other departments to collect data in the field as needed. This will facilitate the ongoing integrity and usefulness of the GIS data sets for the City.

		,	Adopted	Six Month	Estimated	Approved
	Actual	Actual	Budget	Actual	Actual	Budget
	9-30-11	9-30-12	9-30-13	9-30-13	9-30-13	9-30-14
Cash Balance, October 1	48,584	52,118	55,879		54,471	48,125
TRANSFERS FROM OTHER FUNDS	45111 117,826	110,977	120,000	54,958	120,000	120,000
SALE OF TAXABLE ASSETS	46121 (()/81	74	70	170	ē.	-
INTEREST EARNINGS	47111 312	241	240	119	240	240
MISCELLANEOUS	49111 70	16	2	22)		
Total Available	166,873	163,410	176,189	55,077	174,711	168,365
Personal Services	63,718	62,676	71,486	35,108	71,486	74,474
		· · · · · ·	·	·	·	21,500
Operations & Maintenance	12,621	9,240	21,350	6,961	18,100	21,500
Capital Outlay	5			-	-	-
Debt Service	38,326	36,977	37,500	17,958	37,000	37,000
Contingency	<u> </u>	0.₩0	3.00			
Total GIS Services	114,665	108,893	130,336	60,027	126,586	132,974
Accrual Adjustment	90	46				
Total Adjusted Expenditures	114,755	108,939	130,336	60,027	126,586	132,974
Cash Balance, September 30	52,118	54,471	45,853		48,125	35,391
		-				
		9-30-10	9-30-11	9-30-12	9-30-13	9-30-14
	Full - Time	1	1	1	1	1

Part - Time

Expen	ditures
-------	---------

Description	Acct			Adopted	Six Month	Estimated	Approved
•		Actual	Actual	Budget	Actual	Actual	Budget
		9-30-11	9-30-12	9-30-13	9-30-13	9-30-13	9-30-14
							54.500
REGULAR SALARIES	51111	50,285	48,897	52,389	25,773	52,389	54,590
RETIREMENT	51221	1,796	1,697	2,050	1,003	2,050	2,127
HEALTH INSURANCE	51231	7,756	8,125	12,620	6,301	12,620	13,245
LIFE INSURANCE	51241	71	69	105	35	105	105
SOCIAL SECURITY	51251	3,721	3,619	4,008	1,912	4,008	4,176
WORKER'S COMPENSATION	51261	89	44	89	84	89	119
UNEMPLOYMENT COMPENSATION	51271	<u> </u>	225	225		225	112
TOTAL PERSONAL SERVICES		63,718	62,676	71,486	35,108	71,486	74,474
DEPARTMENTAL SUPPLIES	52111	1,935	595	6,400	242	6,400	6,400
POSTAGE	52411	-	8	-,	-	-	2.00
GASOLINE	52511		107	<u></u>	46	100	150
CONTRACTUAL SERVICES	53111	1,005	1,673	2,000	√ 98	2,000	2,000
EQUIPMENT MAINTENANCE	53441	6,575	6,400	8,000	6,400	8,000	8,000
TELEPHONE	53561	379	457	600	175	600	600
SCHOOL & CONFERENCE	53711	2,029	201	4,000		1,000	4,000
LIABILITY INSURANCE	53831	356	8	350		.,,,,,	350
FIRE INSURANCE	53821	342		4 30			
TOTAL MATERIALS & SERVICES	33021	12,621	9,240	21,350	6,961	18,100	21,500
TOTAL MATERIALS & SERVICES		14,04	(()		-,		,
EQUIPMENT	54411	÷			<u> =</u>	뀰	2
ENGINEERING/DESIGN	54212	1/2	<u> </u>		π.	=	-
TOTAL CAPITAL OUTLAY			*	£	н		-
DEBT SERVICE-PRINCIPAL	57112	30,000	30,000	30,000	15,000	30,000	30,000
,			•		2.958	7,000	7,000
DEBT SERVICE-INTEREST	57113	8,326	6,977	7,500			37,000
TOTAL DEBT SERVICE	40	38,326	36,977	37,500	17,958	37,000	37,000
TOTAL EXPENDITURES	11/1	114,665	108,893	130,336	60,027	126,586	132,974

The Unemployment Compensation Fund is used for the payment of premiums and claims under the state unemployment compensation system.

				Adopted	Six Month	Estimated	Approved
	((Actual	Actual	Budget	Actual	Actual	Budget
		9-30-11	9-30-12	9-30-13	9-30-13	9-30-13	9-30-14
Cash Balance, October 1		14,537	2,278	21,188		27,098	52,978
REVENUE FROM EMPLOYER	45113		27,152	28,850	2	28,850	14,963
INTEREST EARNINGS	47111	26	99	60	14	30	30
Total Available		14,563	29,529	50,098	14	55,978	67,971
PAYMENT TO STATE	53851	12,796	4,283	40,000	1,536	3,000	50,000
Total Unemployment Compens	ation	12,796	4,283	40,000	1,536	3,000	50,000
Accrual Adjustment		(511)	(1,852)				
Total Adjusted Expenditures		12,285	2,431	40,000	1,536	3,000	50,000
Cash Balance, September 30		2,278	27,098	10,098		52,978	17,971

	9-30-10	9-30-11	9-30-12	9-30-13	9-30-14
Full - Time	-	9		-	
Part - Time	-	2		-	2

The Health Insurance Fund provides for the administration of the City's partially self-funded employee benefits program. The City's fixed (premium) and variable (claims) expenses are run through this fund, and are reimbursed on a per employee basis from both employee payroll deduction and transfers from other City funds.

Adopted Six Month **Estimated** Approved Actual Actual Budget Actual Actual Budget 9-30-12 9-30-13 9-30-13 9-30-14 9-30-11 9-30-13 895,228 531,339 51,077 451,035 352,275 Cash Balance, October 1 29,682 22,200 22,200 22,200 **FLEX REVENUE FROM EMPLOYEES** 45009 23,606 11,112 TRANSFER FROM OTHER FUNDS 45111 3,870 3,870 3,870 3,870 4,244 1,475 1,639 2.000 2,000 **COBRA PYMTS-EMPLOYEES** 45110. 2.000 **REVENUE FROM EMPLOYEES** 451/1/2 78,987 75,730 75,210 36,860 73,720 73,720 REVENUE FROM EMPLOYER 45113, 1,201,464 1,264,083 1.662.887 780,960 1,581,000 1,600,000 47111 **INTEREST EARNINGS** 2,866 1,972 2,000 1,239 2,400 2,400 REVENUE RE-INSURANCE CARRIER 49114 597,184 206,424 30,000 82,915 90,000 50,000 2,813,519 2,102,595 **Total Available** 2,108,499 1,849,244 914,725 2,226,225 53111 CONTRACTUAL SERVICES 5,500 10,000 10,000 6,280 10,000 5,950 150 **SCHOOL & CONFERENCE** 53711 50 50 100 150 **PREMIUM EXPENSE** 53861 410,000 220,792 441,600 450,000 331,725 402,931 1,400,000 1,400,000 **CLAIMS EXPENSE** 53862 1,405,000 472,152 1,919,041 1,226,669 **FLEXIBLE BENFT EXPENSES** 53863 25,425 24,538 22,200 9,783 22,200 22,200 **Total Health Insurance** 2,281,741 1,660,468 1,847,300 708,677 1,873,950 1,882,350 **Accrual Adjustment** 439 (3,004)2,282,180 1,847,300 708,677 1,873,950 1,882,350 **Total Adjusted Expenditures** 1,657,464 Cash Balance, September 30 531,339 451,035 1,944 352,275 220,245 9-30-10 9-30-11 9-30-12 9-30-13 9-30-14

Full - Time Part - Time

CIP Project 2014—Adm-1

Financial Management Software

PROJECT INFORMATION

Department: Administration

Project Type: Software

DESCRIPTION


Financial management software for utilities, payroll and general finance functions

SCHEDULE

Carryover to finish project in FY14

ASSESSMENT AND JUSTIFICATION

Current software has been in place since 1996. I have been informed that Harris is no longer developing this particular software program. They have many other that they are developing instead. At some point, this could mean they will tell us that they won't even maintain the program. Software change may give us additional opportunities we aren't currently using such as Internet payment, online work orders/requests by customer, and review of account on Internet.



Fund	ing Allocatio	ns	When Resources Will be Spent								
	Funding								Fiscal Year		
Funding	Required to	FY13/14	Previously						2018-2019		
	Complete	Funding	Spent on	Fiscal Year	and						
	Project	Request	Project	2013-2014	2014-2015	2015-2016	2016-2017	2017-2018	Beyond		
General Fund	300	0	175	125	0	0	0	0	0		
Wastewater	0	0	0	0	0	0	0	0	0		
Water Fund	0	0	0	0	0	0	0	0	0		
Env Services	0	0	0	0	0	0	0	0	0		
Street Fund	0	0	0	0	0	0	0	0	0		

Cemetery Equipment

PROJECT INFORMATION

Department: Department Cemetery

Project Type: Type

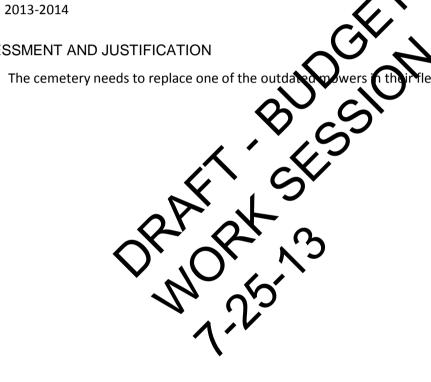
DESCRIPTION

mower

SCHEDULE

2013-2014

ASSESSMENT AND JUSTIFICATION



Costs (thousands of	Planning/ Design	Site Acquisition	Site Improvement	Con- struction	Equipment	Other	Contin- gency	TOTAL
(triousarius or	0	0	0	0	17	0	0	17

Fund	ing Allocation	ns	When Resources Will be Spent								
	Funding								Fiscal Year		
Funding	Required to	FY13/14	Previously						2018-2019		
1 4	Complete	Funding	Spent on	Fiscal Year	and						
	Project	Request	Project	2013-2014	2014-2015	2015-2016	2016-2017	2017-2018	Beyond		
General Fund	0	0	0	17	0	0	0	0	0		
Wastewater	0	0	0	0	0	0	0	0	0		
Water Fund	0	0	0	0	0	0	0	0	0		
Env Services	0	0	0	0	0	0	0	0	0		
Street Fund	0	0	0	0	0	0	0	0	0		

Cemetery Equipment

PROJECT INFORMATION

Department: Department Cemetery

Project Type: Type

DESCRIPTION

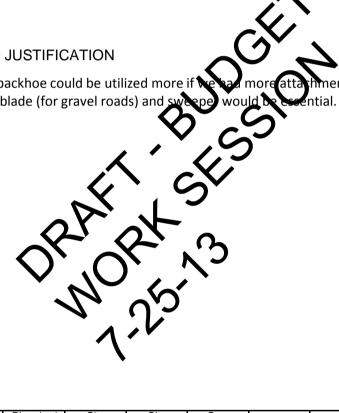
Backhoe attachments

SCHEDULE

2013-2014

ASSESSMENT AND JUSTIFICATION

The cemetery backhoe could be utilized more if Ne ents for it. A new bucket, auger, blade (for gravel roads) and



Costs (thousands of	Planning/ Design	Site Acquisition	Site Improvement	Con- struction	Equipment	Other	Contin- gency	TOTAL
(เกอนอันกันอั	0	0	0	0	6	0	0	6

Fund	ing Allocation	ns	When Resources Will be Spent								
	Funding								Fiscal Year		
Funding	Required to	FY13/14	Previously						2018-2019		
	Complete	Funding	Spent on	Fiscal Year	and						
	Project	Request	Project	2013-2014	2014-2015	2015-2016	2016-2017	2017-2018	Beyond		
General Fund	0	0	0	6	0	0	0	0	0		
Wastewater	0	0	0	0	0	0	0	0	0		
Water Fund	0	0	0	0	0	0	0	0	0		
Env Services	0	0	0	0	0	0	0	0	0		
Street Fund	0	0	0	0	0	0	0	0	0		

Cemetery Amenities

PROJECT INFORMATION

Department: Department Cemetery

Project Type: Type

DESCRIPTION

Columbariums (2)


SCHEDULE

2013-2014

ASSESSMENT AND JUSTIFICATION

The cemetery is seeing a dramatic shift in the way by rials are being done from traditional burials to cremations. Other cemeteries have been putting in calumbariums, or structures that contain cremated remains.

We will set a fee structure for these spaces that will pay for the structure and eventually make a profit for the cemetery.



Costs (thousands of	Planning/ Design	Site Acquisition	Site Improvement	Con- struction	Equipment	Other	Contin- gency	TOTAL
(triousarius or	0	0	50	0	0	0	0	50

Fund	ing Allocatio	ns	When Resources Will be Spent										
	Funding								Fiscal Year				
Funding	Required to	FY13/14	Previously						2018-2019				
	Complete	Funding	Spent on	Fiscal Year	and								
	Project	Request	Project	2013-2014	2014-2015	2015-2016	2016-2017	2017-2018	Beyond				
General Fund	0	0	0	25	25	0	0	0	0				
Wastewater	0	0	0	0	0	0	0	0	0				
Water Fund	0	0	0	0	0	0	0	0	0				
Env Services	0	0	0	0	0	0	0	0	0				
Street Fund	0	0	0	0	0	0	0	0	0				

CIP Project 2014—Li-1

Computer User and Print Management Software

PROJECT INFORMATION

Department: Library

Project Type: Upgrade to computer and print management software

DESCRIPTION

The library's current computer and print management software is outdated. With the upcoming addition of a new server by the IT department our current computer/print management software will be incompatible rendering it obsolete.

SCHEDULE

FY 2013-2014

ASSESSMENT AND JUSTIFICATION

By purchasing new computer/print management software, the library will gain the ability to provide faster service in regards to logging nations onto contracters, as well as printing. New software will also allow functions, which require patrons to logging into a library computer. These types of functionalities help encourage safe, responsible use of the library's technology by our library patrons. (Public Health and Safety and City Council Goal - Public Services and Infrastructure)

With the upcoming addition of a new server for the library, our current computer and print management software is obscompatible (SQL version is not compatible with 2008 server). Without investing in a new computer, print management software, this will cause a huge disruption in the services provided by the library for our daily computer users. The new software being investigated, in his inware, also works hand in hand with our circulation system, which again will allow as to provide jaster, quality service to our public patrons. (Implications of Project Deferral)

Other funding was donated in FY 212-2013 by the Library Foundation for software modules that increase service and funcitionality, specifically our debt collect module (\$5120). (Leverages Outside Funding)

Costs (thousands of	Planning/ Design	Site Acquisition	Site Improvement	Con- struction	Equipment	Other	Contin- gency	TOTAL
(modsands of	0	0	0	0	0	9	0	9

Fund	ing Allocatio	ns	When Resources Will be Spent										
	Funding								Fiscal Year				
Funding	Required to	FY13/14	Previously						2018-2019				
	Complete	Funding	Spent on	Fiscal Year	and								
	Project	Request	Project	2013-2014	2014-2015	2015-2016	2016-2017	2017-2018	Beyond				
General Fund	9	9	0	9	0	0	0	0	0				
Wastewater	0	0	0	0	0	0	0	0	0				
Water Fund	0	0	0	0	0	0	0	0	0				
Env Services	0	0	0	0	0	0	0	0	0				
Street Fund	0	0	0	0	0	0	0	0	0				

Riverside Park Upgrades

PROJECT INFORMATION

Department: Department Parks

Project Type: Type

DESCRIPTION

Electrical/Landscape upgrades at Riverside

SCHEDULE

2013-2014

ASSESSMENT AND JUSTIFICATION

Riverside Park has increased in popularity and traffit d'amatifally over the past 5 years. Large scale events, gatherings, reunions, parties and evely day general use have been increasing every year. The City needs to continue to no ext in the park to meet the demands in this area. To do this, we request additional electrical oxclets, these imagation and more turf grass areas. This request fits in with the overall master plan for the park as well as addresses the needs and requests from the community.



-													
Fund	ing Allocation	ns	When Resources Will be Spent										
	Funding								Fiscal Year				
Funding	Required to	FY13/14	Previously						2018-2019				
	Complete	Funding	Spent on	Fiscal Year	and								
	Project	Request	Project	2013-2014	2014-2015	2015-2016	2016-2017	2017-2018	Beyond				
General Fund	0	0	0	25	0	0	0	0	0				
Wastewater	0	0	0	0	0	0	0	0	0				
Water Fund	0	0	0	0	0	0	0	0	0				
Env Services	0	0	0	0	0	0	0	0	0				
Street Fund	0	0	0	0	0	0	0	0	0				

Riverside Park Upgrades

PROJECT INFORMATION

Department: Department Parks

Project Type: Type

DESCRIPTION


Floating docks for Riverside Ponds

SCHEDULE

2013-2014

ASSESSMENT AND JUSTIFICATION

Due to the high volume of recreation users around the ponds in Riverside, we are asking for floating docks. We are seeing a high number of people fishing eff of the banks. Some of the areas where people are fishing are steep or in table. We will like to provide an area for people to enjoy these activities in a safe manner.



Costs (thousands of	Planning/ Design	Site Acquisition	Site Improvement	Con- struction	Equipment	Other	Contin- gency	TOTAL
(triousarius or	0	0	40	0		0	0	40

Fund	ing Allocatio	ns	When Resources Will be Spent										
	Funding								Fiscal Year				
Funding	Required to	FY13/14	Previously						2018-2019				
	Complete	Funding	Spent on	Fiscal Year	and								
	Project	Request	Project	2013-2014	2014-2015	2015-2016	2016-2017	2017-2018	Beyond				
General Fund	0	0	0	40	0	0	0	0	0				
Wastewater	0	0	0	0	0	0	0	0	0				
Water Fund	0	0	0	0	0	0	0	0	0				
Env Services	0	0	0	0	0	0	0	0	0				
Street Fund	0	0	0	0	0	0	0	0	0				

description

PROJECT INFORMATION

Department: Department Parks

Project Type: Type

DESCRIPTION

Playground equipment

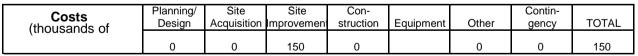
SCHEDULE

2013-2014

ASSESSMENT AND JUSTIFICATION

A lot of our current playground equipment is if need of being replaced. Neighbor Park, Bea Lovell Park, Northwood Park, Frank Park and places along the new pathway need new equipment.

A lot of the equipment that is scheduled to be replaced has outlived the normal lifespan for playground equipment. We want to make sure that ALL of our equipment is safe for the public.



Fund	ing Allocatio	ns	When Resources Will be Spent									
	Funding								Fiscal Year			
Funding	Required to	FY13/14	Previously						2018-2019			
1	Complete	Funding	Spent on	Fiscal Year	and							
	Project	Request	Project	2013-2014	2014-2015	2015-2016	2016-2017	2017-2018	Beyond			
General Fund	150	60	0	60	60	30	0	0	0			
Wastewater	0	0	0	0	0	0	0	0	0			
Water Fund	0	0	0	0	0	0	0	0	0			
Env Services	0	0	0	0	0	0	0	0	0			
Street Fund	0	0	0	0	0	0	0	0	0			

2 MARKED PATROL CARS

PROJECT INFORMATION

Department: POLICE

Project Type: EQUIPMENT

DESCRIPTION

THIS PROJECT IS THE ANNUAL REPLACEMENT OF MARKED POLICE PATROL VEHICLES. PATROL VEHICLES ARE AN INTEGRAL NECESSITY OF POLICE WORK AND ARE OUR PRIMARY MEANS OF RESPONDING TO CALLS FOR POLICE SERVICE. THE ASSOCIATED COSTS OF EQUIPMENT CHANGEOVER AND GRAPHICS HAS BEEN INCLUDED IN THE TOTAL COST.

SCHEDULE

THIS IS A RECURRING ANNUAL PURCHASE WHICH REPLACES HIGH MILEAGE PATROL VEHICLES. WE MUST BE PREPARED TO PURCHASE PATROL CARS O ITRIGHT EACH YEAR TO ENSURE THAT THE FLEET REMAINS IN A SAFE AND DEPENDABLE CONDITION.

ASSESSMENT AND JUSTIFICATION

THE POLICE DEPTARTMENT MUST BE ABLE TO RESOUND SAFELY AND QUICKLY TO ALL CALLS FOR POLICE SERVICE WHETHER ROOTINE OR EMERGENCY. OFFICERS MUST HAVE SAFE AND WELL MAINTAINED VEHICLES TO REPEAR THRIR DUTIES, PROTECT THEM FROM INJURIES, AND TO ASSIST THE PUBLIC. REPLACEMENT OF HIGH MILEAGE VEHICLES, (100,000 MILES OR MORE), REDUCES MAINTENANCE COSTS, AND ENSURES SAFE AND DEPENDABLE VEHICLES.

			_				
Planning/	Site		Con-			Contin-	
Design	Acquisition	Improvement	struction	Equipment	Other	gency	TOTAL
 0	0	0	0	80	0	0	80

Costs (thousands of dollars)

FUNDING (thousands	of dollars			When Re	sources Will	be Spent		
	Funding								Fiscal Year
ding Allocati	Required to	FY13/14	Previously						2018-2019
	Complete	Funding	Spent on	Fiscal Year	Fiscal Year	Fiscal Year	Fiscal Year	Fiscal Year	and
Funding	Project	Request	Project	2013-2014	2014-2015	2015-2016	2016-2017	2017-2018	Beyond
Source	585	80	75	80	90	90	90	90	100
	0	0	0	0	0	0	0	0	0
General Fund	0	0	0	0	0	0	0	0	0
Wastewater	0	0	0	0	0	0	0	0	0
Water Fund	0	0	0	0	0	0	0	0	0

Env Services Street Fund

UNMARKED POLICE CARS

PROJECT INFORMATION

Department: POLICE

Project Type: EQUIPMENT

DESCRIPTION

THIS PROJECT IS THE REPLACEMENT OF 2 UNMARKED POLICE VEHICLES. UNMARKED VEHICLES ARE AN INTEGRAL NECESSITY OF THE INVESTIGATIONS DIVISION. THE ASSOCIATED COSTS OF EQUIPMENT CHANGEOVER AND GRAPHICS HAS BEEN INCLUDED IN THE TOTAL CAPITAL IMPROVEMENT COST.

SCHEDULE

THIS PURCHASE WILL OCCUR IN FY2013-2014. THE VEHICLES REPLACED WILL HAVE BEEN IN USE FOR APPROXIMATELY 12 YEARS. THIS REPLACEMENT IS NECESSARY TO MAINTAIN THE RESPONSE CAPABILITIES OF THE INVESTIGATIONS DIVISION AND TO MINI MIZE MAINTENANCE COSTS.

ASSESSMENT AND JUSTIFICATION

THREE OF THE FOUR UNMARKED VEHICLES USED BY THE DEPARTMENTS INVESTIGATIONS DIVISION HAVE BEEN IN USE SINCE BETWEEN 2000 AND 2002. TWO OF THESE VEHICLES ARE USED BY INVESTIGATORS ASSISTED TO THE WING TASK FORCE AND THE OTHER IS ASSIGNED TO A CRIMINAL INVESTIGATOR. THESE VEHICLES ARE USED ON A DAILY BASIS AND ESSENTIAL TO THE DIVISIONS SUCCESS IN INVESTIGATING CASES THROUGHOUT THE CITY AND REGION. THESE VEHICLES HAVE HIGH MILEAGE AND NEED TO BE USED AS EMERGENCY VEHICLES. FOR THE SAFETY OF OUR INVESTIGATORS AND THE COMMUNITY WE ARE ASKING THAT TWO OF THE OLDEST VEHICLES BE REPLACED:

Costs	Planning/	Site	/ Site	Con-			Contin-	
(thousands of	Design	Acquisition	Improvement	struction	Equipment	Other	gency	TOTAL
` dollars)	0	0	0	0	50	0	0	50

Fun	ding Allocation	ons			When Re	sources Will	be Spent		
	Funding								Fiscal Year
Funding	Required to	FY13/14	Previously						2018-2019
Source	Complete	Funding	Spent on	Fiscal Year	Fiscal Year	Fiscal Year	Fiscal Year	Fiscal Year	and
	Project	Request	Project	2013-2014	2014-2015	2015-2016	2016-2017	2017-2018	Beyond
General Fund	50	50	0	50	0	0	0	0	0
Wastewater	0	0	0	0	0	0	0	0	0
Water Fund	0	0	0	0	0	0	0	0	0
Env Services	0	0	0	0	0	0	0	0	0
Street Fund	0	0	0	0	0	0	0	0	0

STORM SEWER LIFT STATION

PROJECT INFORMATION

Department: Wastewater

Project Type: Sanitary Sewer System

DESCRIPTION

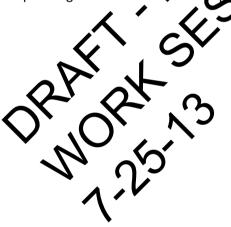
This project will allow for an evaluation of the existing lift station at Hwy 26 and Ave B - Scotts Bluff Drain, to either remove or upgrade it based on findings.

SCHEDULE

FY13-14

ASSESSMENT AND JUSTIFICATION

The stormwater liftstation at Hwy 26 and Ave B (Scots Bluff Irain) is in need of an upgrade and repair. If the evaluation shows that the lift station is needed, repairs and upgrade will be made. If it is found not useful or an effective means for conveying water during storm events, it will be removed to reduce operating and electrical tests and possible restriction of storm flows.



Costs (thousands of	Planning/ Design	Site Acquisition	Site Improvement	Con- struction	Equipment	Other	Contin- gency	TOTAL
(เกิดน้วสกนิว ปก	5	0	0	45	0	0	0	50

Fundi	ing Allocatio	ns			When Re	sources Will	be Spent		
	Funding								Fiscal Year
Funding	Required to	FY13/14	Previously						2018-2019
	Complete	Funding	Spent on	Fiscal Year	Fiscal Year	Fiscal Year	Fiscal Year	Fiscal Year	and
	Project	Request	Project	2013-2014	2014-2015	2015-2016	2016-2017	2017-2018	Beyond
General Fund	0	0	0	0	0	0	0	0	0
Stormwtr Fund	50	50	0	50	0	0	0	0	0
Water Fund	0	0	0	0	0	0	0	0	0
Env Services	0	0	0	0	0	0	0	0	0
Street Fund	0	0	0	0	0	0	0	0	0

CIP Project 2014—Tr-2

Street Sweepers, Backhoe and Snow Blower

PROJECT INFORMATION

Department: Transportation

Project Type: Equipment

DESCRIPTION

This project is the purchase of two street sweepers, a backhoe w/attachments and a snow blower.

SCHEDULE

2013 - 14: purchase a street sweeper (160,000)

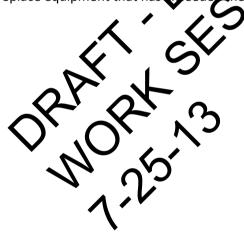
2014 - 15: purchase a backhoe w/attachments (120,000

2015 - 16: purchase a street sweeper (165,000)

2017 - 18: purchase a snow blower (200,000)

ASSESSMENT AND JUSTIFICATION

These purchases will replace equipment that has exceeded their life expectancy.



Costs (thousands of	Planning/ Design	Site Acquisition	Site Improvement	Con- struction	Equipment	Other	Contin- gency	TOTAL
(triododrido or	0	0	0	0	645	0	0	645

Fund	ing Allocation	ns		When Resources Will be Spent									
	Funding								Fiscal Year				
Funding	Required to	FY13/14	Previously						2018-2019				
	Complete	Funding	Spent on	Fiscal Year	Fiscal Year	Fiscal Year	Fiscal Year	Fiscal Year	and				
	Project	Request	Project	2013-2014	2014-2015	2015-2016	2016-2017	2017-2018	Beyond				
General Fund	0	0	0	0	0	0	0	0	0				
Wastewater	0	0	0	0	0	0	0	0	0				
Water Fund	0	0	0	0	0	0	0	0	0				
Env Services	0	0	0	0	0	0	0	0	0				
Street Fund	645	0	0	160	120	165	0	200	0				

CIP Project 2014—Tr-1

Pickups, Shop Truck and Flatbed

PROJECT INFORMATION

Department: Transportation

Project Type: Replacement Vehicles

DESCRIPTION

This project is the purchase of two - 1/2 T. pickups, one - shop truck and one - 1 T. flatbed.

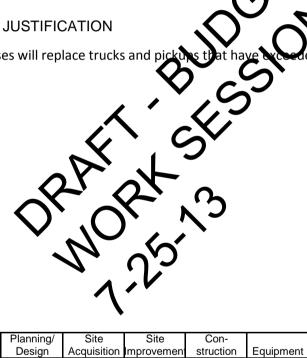
SCHEDULE

2014 - 15: purchase one 1/2 T. pickup (30,000)

2016 - 17: purchase one shop truck, one - 1 T. Flatbed 2 T. pickup (135,000)

ASSESSMENT AND JUSTIFICATION

These purchases will replace trucks and pi d their life expectancy.



Costs (thousands of	Planning/ Design	Site Acquisition	Site Improvemen	Con- struction	Equipment	Other	Contin- gency	TOTAL
(triousarius or	0	0	0	0	165	0	0	165

Fund	ing Allocatio	ns	When Resources Will be Spent									
	Funding								Fiscal Year			
Funding	Required to	FY13/14	Previously						2018-2019			
" " "	Complete	Funding	Spent on	Fiscal Year	and							
	Project	Request	Project	2013-2014	2014-2015	2015-2016	2016-2017	2017-2018	Beyond			
General Fund	0	0	0	0	0	0	0	0	0			
Wastewater	0	0	0	0	0	0	0	0	0			
Water Fund	0	0	0	0	0	0	0	0	0			
Env Services	0	0	0	0	0	0	0	0	0			
Street Fund	165	0	0	0	30	0	135	0	0			

ORAFIA SESSION
ORAFIA

CIP Project 2014—Tr-3

Broadway Phase II

PROJECT INFORMATION

Department: Transportation

Project Type: Phase II Broadway Revitalization

DESCRIPTION

Broadway phase II will add traffic mitigation techniques to ensure safety of pedestrians Downtown. The project also includes installing different landscaping and aesthetic enhancements to encourage the ongoing revitalization efforts Downtown.

SCHEDULE

FY 2013-2014

ASSESSMENT AND JUSTIFICATION

The additional funding needed to revitalize procedway and Downtown Scottsbluff meets several City Council Goals.

The project assists in promoting the goals and objectives of the City by forward investing in infrastructure development that will locus of economic development.

The traffic mitigation techni wes will support a livable, sustainable and safe environment.

The infrastructure winds appropria ely designed and maintained to be the most cost-effective and efficient manner to meet the needs and expectations of the community by creating a sustainable and vibrant down own corridor. The project will continue to enhance revitalization efforts of business districts in the charter project of downtown Scottsbluff by focusing on community sustainability.

Costs	Planning/	Site	Site	Con-			Contin-	
(thousands of	Design	Acquisition	Improvement	struction	Equipment	Other	gency	TOTAL
dollars)	250	0	0	750	0	0	0	1,000

Fun	ding Allocati	ons			When Re	sources Will	be Spent		
	Funding								Fiscal Year
Funding	Required to	FY13/14	Previously						2018-2019
Source	Complete	Funding	Spent on	Fiscal Year	Fiscal Year	Fiscal Year	Fiscal Year	Fiscal Year	and
	Project	Request	Project	2013-2014	2014-2015	2015-2016	2016-2017	2017-2018	Beyond
Debt Service	1,000	1,000	0	500	500	0	0	0	0

Wastewater	0	0	0	0	0	0	0	0	0
Water Fund	0	0	0	0	0	0	0	0	0
Env Services	0	0	0	0	0	0	0	0	0
Street Fund	0	0	0	0	0	0	0	0	0

ORNICAL SESSION
ORNICAL SESSION
ORNICAL SESSION

INFRASTRUCTURE REPLACEMENT or INSTALLATION

PROJECT INFORMATION

Department: Water

Project Type: Water System

DESCRIPTION

The Water System Master Plan identifies future system needs and improvements - replacing old deterioriated or undersized mains and the installation of new main where needed.

SCHEDULE

FY13-14 Install water main from Hillerege area, north to connect Airport Water System (LB840)

FY13-14 Install a tie-in with Gering at Well Field for Emergen V V se

FY13-14 Install water main from S. Beltline E. to Hwy 26 (24) ar construction project)

ASSESSMENT AND JUSTIFICATION

- 1) Use of LB840 money has been approved for he installation of water main to connect the Airport system to the Hillerege area main, thus connecting the City and Airport systems together. Engineer is in design phase and not able to complete project in FY12-13, so funds have been rolled to FY13-14.
- 2) For emergency use only, a tream will be installed at the City's well field where Gering's water main crosses to their well field porthwes of ours. The cost will be equally shared between cities. Engineer is working with State on design, not able to complete in FY12-13, so funds have been rolled to FY13-14.
- 3) The installation of new main from S. Beltlings, and 9th Ave. to 21st Ave., then from 21st Ave. to Hwy 26 has been spread over two years to minimize the impact on budget. The engineer has been hired and plans and specifications und rway. This new main will loop the system and provide a secondary route for water if spriething would happen to the main line currently serving users on the south east side of Scottsbluff including the Wastewater Treatment Plant, future development and service to Minatare.

The Water Master Plan is due to be updated in FY17/18

Costs (thousands of	Planning/ Design	Site Acquisition	Site Improvement	Con- struction	Equipment	Other	Contin- gency	TOTAL
(modsands of	310	0	0	1,040	0	0	0	1,350

Fund	ing Allocation	ns			When Re	sources Will	be Spent		
	Funding								Fiscal Year
Funding	Required to	FY13/14	Previously						2018-2019
	Complete	Funding	Spent on	Fiscal Year	Fiscal Year	Fiscal Year	Fiscal Year	Fiscal Year	and
	Project	Request	Project	2013-2014	2014-2015	2015-2016	2016-2017	2017-2018	Beyond
General Fund	0	0	0	0	0	0	0	0	0
Wastewater	0	0	0	0	0	0	0	0	0
Water Fund	1,350	725	1,413	725	625	0	0	0	0
Env Services	0	0	0	0	0	0	0	0	0
Econ Dev Fund	460	460	0	460	0	0	0	0	0

WATER TREATMENT/REMOVAL OF URANIUM

PROJECT INFORMATION

Department: Water

Project Type: Water System

DESCRIPTION


This project is for the installation of monitoring wells to evaluate and make recommendations to remain in compliance with established maximum contaminant levels (MCL) for uranium.

SCHEDULE

FY13-14

ASSESSMENT AND JUSTIFICATION

Uranium levels specifically at the Well Field have not assed over the last three years and have not gone back down. Three of our existing mells are near the MCL and have exceeded it at times. It's only a matter of time before we are n volation to exceeding the MCL. One of our wells is over the limit and not yet in use because of them. An engineer has been hired for this project and preliminary studies have them recommending the installation and sampling of monitoring wells with geophysical logging to evaluate what we're facing and make recommendations to remain incompliance.



Fund	ing Allocation	ns			When Re	sources Will	be Spent		
	Funding								Fiscal Year
Funding	Required to	FY13/14	Previously						2018-2019
	Complete	Funding	Spent on	Fiscal Year	Fiscal Year	Fiscal Year	Fiscal Year	Fiscal Year	and
	Project	Request	Project	2013-2014	2014-2015	2015-2016	2016-2017	2017-2018	Beyond
General Fund	0	0	0	0	0	0	0	0	0
Wastewater	0	0	0	0	0	0	0	0	0
Water Fund	0	141	2	141	0	0	0	0	0
Env Services	0	0	0	0	0	0	0	0	0
Street Fund	0	0	0	0	0	0	0	0	0

WATER WELLS

PROJECT INFORMATION

Department: Water

Project Type: Water System

DESCRIPTION

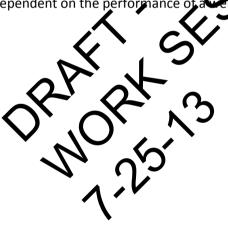
This project allows for the City to maintain existing water wells as needed.

SCHEDULE

FY13-14

ASSESSMENT AND JUSTIFICATION

A large part of each well is located underground. This unseel area is important to inspect and repair as necessary to maintain equipment and keep these well operating for years to come. This process requires pulling the well and describing the underground casing, column pipe, bowls and other components to access their condition and determine what repairs may be necessary. The schedule is dependent on the performance of a well on an as needed basis.



Costs (thousands of	Planning/ Design	Site Acquisition	Site Improvement	Con- struction	Equipment	Other	Contin- gency	TOTAL
(triousarius or	36	0	0	144	0	0	0	180

Fund	ing Allocation	ns			When Re	sources Will	be Spent		
	Funding								Fiscal Year
Funding	Required to	FY13/14	Previously						2018-2019
	Complete	Funding	Spent on	Fiscal Year	Fiscal Year	Fiscal Year	Fiscal Year	Fiscal Year	and
	Project	Request	Project	2013-2014	2014-2015	2015-2016	2016-2017	2017-2018	Beyond
General Fund	0	0	0	0	0	0	0	0	0
Wastewater	0	0	0	0	0	0	0	0	0
Water Fund	0	30	0	30	30	30	30	30	30
Env Services	0	0	0	0	0	0	0	0	0
Street Fund	0	0	0	0	0	0	0	0	0

WATER TOWERS

PROJECT INFORMATION

Department: Water

Project Type: Water System

DESCRIPTION

This project will provide funding to repaint the exterior and interior of the water towers, and repair damage from corrosion as needed.

SCHEDULE

Beginning in FY16-17, one tower a year will be recoated and repaired where needed starting with the Hydropillar by SBCC.

ASSESSMENT AND JUSTIFICATION

To help maintain the City's five water towers, cathodic protection equipment is installed on the inside of the tower bowls to help prevent correction and annual washout inspections are performed on a rotating basis. Recoating the power structures inside and out will allow a greater level of protection from corrosion and keep nem well into the future. Repairs will be made that are necessary to the structure and screens to prevent contamination for outside elements.

Costs (thousands of	Planning/ Design	Site Acquisition	Site Improvement	Con- struction	Equipment	Other	Contin- gency	TOTAL
(triododrido or	270	0	0	1,080	0	0	0	1,350

Fund	ing Allocation	ns			When Re	sources Will	be Spent		
	Funding								Fiscal Year
Funding	Required to	FY13/14	Previously						2018-2019
1	Complete	Funding	Spent on	Fiscal Year	Fiscal Year	Fiscal Year	Fiscal Year	Fiscal Year	and
	Project	Request	Project	2013-2014	2014-2015	2015-2016	2016-2017	2017-2018	Beyond
General Fund	0	0	0	0	0	0	0	0	0
Wastewater	0	0	0	0	0	0	0	0	0
Water Fund	1,350	0	0	0	0	350	250	250	500
Env Services	0	0	0	0	0	0	0	0	0
Street Fund	0	0	0	0	0	0	0	0	0

TRUCK REPLACEMENT

PROJECT INFORMATION

Department: Water

Project Type: Water System

DESCRIPTION


This project replaces existing trucks with new trucks as the fleet ages.

SCHEDULE

FY15-16 Replace 1 Truck FY17-18 Replace 1 Truck

ASSESSMENT AND JUSTIFICATION

This project replaces aging vehicles which are reaching the end of their service life. Existing trucks will be traded in unless other department can use them. The funding request includes sales tax which the Water Department is required to fax



Costs (thousands of	Planning/ Design	Site Acquisition	Site Improvement	Con- struction	Equipment	Other	Contin- gency	TOTAL
(triododrido or	0	0	0	0	60	0	0	60

Fund	ing Allocation	ns			When Re	sources Will	be Spent							
	Funding								Fiscal Year					
Funding	Required to	FY13/14	Previously						2018-2019					
	Complete	Funding	Spent on	Fiscal Year	Fiscal Year	Fiscal Year	Fiscal Year	Fiscal Year	and					
	Project	Request	Project	2013-2014	2014-2015	2015-2016	2016-2017	2017-2018	Beyond					
General Fund	0	0	0	0	0	0	0	0	0					
Wastewater	0	0	0	0	0	0	0	0	0					
Water Fund	60	0	0	0	0	30	0	30	0					
Env Services	0	0	0	0	0	0	0	0	0					
Street Fund	0	0	0	0	0	0	0	0	0					

SEWER MAIN REPLACEMENT / REPAIR PROJECTS

PROJECT INFORMATION

Department: Wastewater

Project Type: Sanitary Sewer System

DESCRIPTION

The Collection System Master Plan identifies and prioritizes system improvements and repairs necessary to eliminate flow restrictions and/or accommodate future growth.

SCHEDULE

FY13-14 Repair 3 trouble spots where sewer main runs under cared Reline a 2 block area found with cracks in sewer main com W 14th to W Overland between Ave E and Ave F

FY14-15 Replace Infrastructure at ditch crossing N of E-27th

FY16-17 South Interceptor Project

ASSESSMENT AND JUSTIFICATION

- 1) FY13-14 There are 3 locations where the sawer main runs under the canal and they're prone to having excess buildup of grease because the Main is so close to the ground surface. We have budgeted to replace the portion of main that runs under the canal and install manholes for more effective cleaning. Also discovered in June, 2013 we have a 2 block area with several cracks in the sewer main that needs to be religied. The location is from W 14th to W Overland, between Ave E& Ave N.
- 2) FY14-15 We have an area of existing sewer main that crosses under the SB Drain near the intersection of Hwy 26 and V7th St. Ruring the master plan study, sewer flows were beyond what should be normal for this area, so there is infiltration happening.
- 3) FY16-17 During the master plan study, a couple areas of sewer main along our South Interceptor south of South Beltine Hwy were found to be laid with a negative slope. These areas need to be replaced with new pipe laid at a positive slope to ensure positive flow throughout the sewer.

The Master Plan Study is scheduled to be updated in FY15-16 as a contractual cost.

Costs (thousands of	Planning/ Design	Site Acquisition	Site Improvement	Con- struction	Equipment	Other	Contin- gency	TOTAL
(thousands of	88	0	0	354	0	0	0	442

Fund	ing Allocation	ns			When Re	sources Will	urces Will be Spent						
	Funding								Fiscal Year				
Funding	Required to	FY13/14	Previously						2018-2019				
	Complete	Funding	Spent on	Fiscal Year	Fiscal Year	Fiscal Year	Fiscal Year	Fiscal Year	and				
	Project	Request	Project	2013-2014	2014-2015	2015-2016	2016-2017	2017-2018	Beyond				
General Fund	0	0	0	0	0	0	0	0	0				
Wastewater	442	75	1,314	75	117	0	250	0	0				
Water Fund	0	0	0	0	0	0	0	0	0				
Env Services	0	0	0	0	0	0	0	0	0				
Street Fund	0	0	0	0	0	0	0	0	0				

COMPOST PROCESSING EQUIPMENT

PROJECT INFORMATION

Department: Wastewater / Environmental Services **Project Type:** Sanitary Sewer System / Yard Waste

DESCRIPTION

Equipment needed for compost operation.

SCHEDULE

FY13-14 Grinder \$550,000 (\$275,000 each)

DOK! FY14-15 Compost Turner \$500,000 (\$250,000 cach)

FY15-16 Screen \$500,000 (\$250,000 each)

ASSESSMENT AND JUSTIFICATION

The final biosolids study report is not complete submit budgets. However, Tetra Tech has guided City staff through the st e if we are able to meet EPA 503 regulations for compost at the tree dump on County Road M. The test project has revealed we can meet r creating a Class A compost by taking wet loads of tree dump facility where it is mixed with collected biosolids off the be ranches. There will be improvements needed to the yard waste and existing site to make compost facility for our future. The final report will address this.

for our ability maintain a fully operating compost Three pieces of equipm facility. They have been sudgeted of a three year period with costs being shared by both Wastewater and Environmental Services. We will also seek grant funding from the Waste Reduction and Recycling Incentive program and/or other sources where possible.

Costs (thousands of	Planning/ Design	Site Acquisition	Site Improvement	Con- struction	Equipment	Other	Contin- gency	TOTAL
(triousurius or	0	0	0	0	1,550	0	0	1,550

Fund	ing Allocatio	ns	When Resources Will be Spent							
	Funding								Fiscal Year	
Funding	Required to	FY13/14	Previously						2018-2019	
	Complete	Funding	Spent on	Fiscal Year	and					
	Project	Request	Project	2013-2014	2014-2015	2015-2016	2016-2017	2017-2018	Beyond	
General Fund	0	0	0	0	0	0	0	0	0	
Wastewater	1,000	1,000	0	1,000	0	0	0	0	0	
Water Fund	0	0	0	0	0	0	0	0	0	
Env Services	550	550	0	550	0	0	0	0	0	
Street Fund	0	0	0	0	0	0	0	0	0	

BIOSOLIDS BUILDING ADDITION

PROJECT INFORMATION

Department: Wastewater

Project Type: Sanitary Sewer System

DESCRIPTION

Building addition/extension of truck entry area to Belt Press (Biosolids) Building.

SCHEDULE

FY13-14

ASSESSMENT AND JUSTIFICATION

The Belt Press (Biosolids) Building has in mea where we back the dump truck in to catch the cake solids coming off the Belt Press. This area isn't big anough for the dump truck to back completely in so a full load of cake solids can be hauled away for processing. While we've dealt with this when only hauling to the compost had on site, now that we're hauling them miles away to the tree dump facility on County Road VI, it will be important to make the most of each trip taking full loads.

This project will allow funding to extend the building enough to allow the dump truck access to be fully loaded.

e fully loaded.	QY".	N.	<u></u>
), (C		Y,S
	M		
	1		

Costs (thousands of	Planning/ Design	Site Acquisition	Site Improvement	Con- struction	Equipment	Other	Contin- gency	TOTAL
(triousurius or	0	0	0	23	0	0	0	23

Fund	ing Allocatio	ns			When Re	sources Will	be Spent		
	Funding								Fiscal Year
Funding	Required to	FY13/14	Previously						2018-2019
	Complete	Funding	Spent on	Fiscal Year	Fiscal Year	Fiscal Year	Fiscal Year	Fiscal Year	and
	Project	Request	Project	2013-2014	2014-2015	2015-2016	2016-2017	2017-2018	Beyond
General Fund	0	0	0	0	0	0	0	0	0
Wastewater	23	23	0	23	0	0	0	0	0
Water Fund	0	0	0	0	0	0	0	0	0
Env Services	0	0	0	0	0	0	0	0	0
Street Fund	0	0	0	0	0	0	0	0	0

WASTEWATER TREATMENT EQUIPMENT

PROJECT INFORMATION

Department: Wastewater

Project Type: Sanitary Sewer System

DESCRIPTION

Replacement or rebuild of aged equipment that continue to break down and no longer perform at their capacity.

SCHEDULE

FY13-14 Replace or Rebuild Return Activated Sludge (RA) Pump

FY17-18 Replace #1 Aeration System Blower

FY18-19 Replace #2 Aeration System Blower

FY19-20 Replace #3 Aeration System Blowe

ASSESSMENT AND JUSTIFICATION

In FY12-13 we had one RAS Pump fail and it was not epairable so we had to replace it. This fiscal year, we have budgeted to have the other BAS Pump rebuilt or replaced. These pumps run an estimated 18,000 hours a year and reseveral years old. This action will take us well into the future as far assize RAS Pumps part in the treatment process is concerned.

The City has three large 250HP Blow is that are used to add air to the wastewater in the aeration lagoon. In lears FY17 18 to FY19-20, we have scheduled to replace one of these

Costs (thousands of	Planning/ Design	Site Acquisition	Site Improvement	Con- struction	Equipment	Other	Contin- gency	TOTAL
(triousurius or	0	0	0	0	330	0	0	330

Fund	ing Allocation	ns	When Resources Will be Spent								
	Funding								Fiscal Year		
Funding	Required to	FY13/14	Previously						2018-2019		
	Complete	Funding	Spent on	Fiscal Year	and						
	Project	Request	Project	2013-2014	2014-2015	2015-2016	2016-2017	2017-2018	Beyond		
General Fund	0	0	0	0	0	0	0	0	0		
Wastewater	330	30	0	30	0	0	0	100	200		
Water Fund	0	0	0	0	0	0	0	0	0		
Env Services	0	0	0	0	0	0	0	0	0		
Street Fund	0	0	0	0	0	0	0	0	0		

TRUCK REPLACEMENT

PROJECT INFORMATION

Department: Wastewater

Project Type: Sanitary Sewer System

DESCRIPTION


This project replaces existing trucks with new ones as the fleet ages.

SCHEDULE

FY14-15 Replace 1 Truck FY16-17 Replace 1 Truck FY18-19 Replace 1 Truck

ASSESSMENT AND JUSTIFICATION

This project replaces aging vehicles that are reaching the end of their service life. Existing trucks will be traded in unless other departments can use them.



Costs (thousands of	Planning/ Design	Site Acquisition	Site Improvement	Con- struction	Equipment	Other	Contin- gency	TOTAL
(triousurius or	0	0	0	0	90	0	0	90

Fund	ling Allocatio	ns	When Resources Will be Spent								
	Funding								Fiscal Year		
Funding	Required to	FY13/14	Previously						2018-2019		
	Complete	Funding	Spent on	Fiscal Year	and						
	Project	Request	Project	2013-2014	2014-2015	2015-2016	2016-2017	2017-2018	Beyond		
General Fund	0	0	0	0	0	0	0	0	0		
Wastewater	90	0	0	0	30	0	30	0	30		
Water Fund	0	0	0	0	0	0	0	0	0		
Env Services	0	0	0	0	0	0	0	0	0		
Street Fund	0	0	0	0	0	0	0	0	0		

SECURITY FENCING - TREATMENT PLANT GROUNDS

PROJECT INFORMATION

Department: Wastewater

Project Type: Sanitary Sewer System

DESCRIPTION


This project is for the replacement of old existing fencing that surrounds the treatment plant grounds.

SCHEDULE

FY17-18

ASSESSMENT AND JUSTIFICATION

The existing fence that surrounds the treatment plant is n need of update and replacement to help protect the grounds and investment in our free timent plant equipment. Not only from random acts but also purposeful acts intended to disrupt or cause harm.



Costs (thousands of	Planning/ Design	Site Acquisition	Site Improvement	Con- struction	Equipment	Other	Contin- gency	TOTAL
(triousurius or	0	0	135	0	0	0	0	135

Fund	ing Allocatio	ns	When Resources Will be Spent								
	Funding								Fiscal Year		
Funding	Required to	FY13/14	Previously						2018-2019		
	Complete	Funding	Spent on	Fiscal Year	and						
	Project	Request	Project	2013-2014	2014-2015	2015-2016	2016-2017	2017-2018	Beyond		
General Fund	0	0	0	0	0	0	0	0	0		
Wastewater	135	0	0	0	0	0	0	135	0		
Water Fund	0	0	0	0	0	0	0	0	0		
Env Services	0	0	0	0	0	0	0	0	0		
Street Fund	0	0	0	0	0	0	0	0	0		

Pool Enhancements

PROJECT INFORMATION

Department: Department Recreation

Project Type: Type

DESCRIPTION

Splash Arena Repairs

SCHEDULE

2013-2014

ASSESSMENT AND JUSTIFICATION

Funds are being requested to swap the rusty metal pipes leading to the sand filters for all new PVC pipes. Also, funds requested would be used to sandblact and paint the sand filters to extend their lifespan. Structurally, the filters are in OK condition but need additional protection.

Along with these requests, we are asking that these tands be used to purchase a structure to cover the sand filters and the heater to protect the infom the elements. Currently, there isn't anything to protect this above ground infrastructure from wind, rain, snow and heat which has decreased the lifespan and has put an additional burden on the budget through repair costs.



Costs (thousands of	Planning/ Design	Site Acquisition	Site Improvement	Con- struction	Equipment	Other	Contin- gency	TOTAL
(thousands of	0	0	35	0	0	0	0	35

Fund	ing Allocatio	ns	When Resources Will be Spent								
	Funding								Fiscal Year		
Funding	Required to	FY13/14	Previously						2018-2019		
	Complete	Funding	Spent on	Fiscal Year	and						
	Project	Request	Project	2013-2014	2014-2015	2015-2016	2016-2017	2017-2018	Beyond		
General Fund	0	0	0	35	0	0	0	0	0		
Wastewater	0	0	0	0	0	0	0	0	0		
Water Fund	0	0	0	0	0	0	0	0	0		
Env Services	0	0	0	0	0	0	0	0	0		
Street Fund	0	0	0	0	0	0	0	0	0		

Pool Enhancements

PROJECT INFORMATION

Department: Department Recreation

Project Type: Type

DESCRIPTION

Splash Arena Repairs


SCHEDULE

2013-2014

ASSESSMENT AND JUSTIFICATION

Funds are being requested to swap the rusty metal pipes leading to the sand filters for all new PVC pipes. Also, funds requested would be used to sandblast and print the sand filters to extend their lifespan. Structurally, the filters are in extendition but need additional protection.

Along with these requests, we are asking that these funds beused to purchase a structure to cover the sand filters and the heater to protect them that the elements. Currently, there isn't anything to protect this above ground into structure from wind, rain, snow and heat which has decreased the lifespan and has put an additional bunden on the budget through repair costs.



Fund	ing Allocatio	ns	When Resources Will be Spent								
	Funding								Fiscal Year		
Funding	Required to	FY13/14	Previously						2018-2019		
	Complete	Funding	Spent on	Fiscal Year	and						
	Project	Request	Project	2013-2014	2014-2015	2015-2016	2016-2017	2017-2018	Beyond		
General Fund	0	0	0	35	0	0	0	0	0		
Wastewater	0	0	0	0	0	0	0	0	0		
Water Fund	0	0	0	0	0	0	0	0	0		
Env Services	0	0	0	0	0	0	0	0	0		
Street Fund	0	0	0	0	0	0	0	0	0		